**I** ■ I Masaryk University



# User Guide

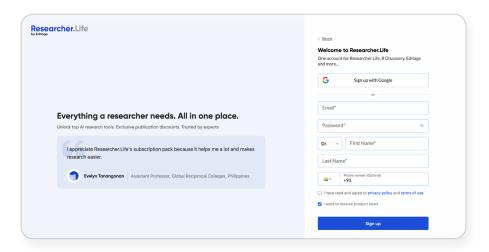
The complete AI writing toolkit for academics

## Getting Started

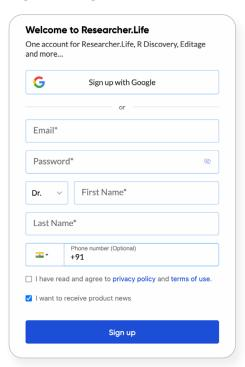
To register follow the steps below:

#### Step 1: Go to

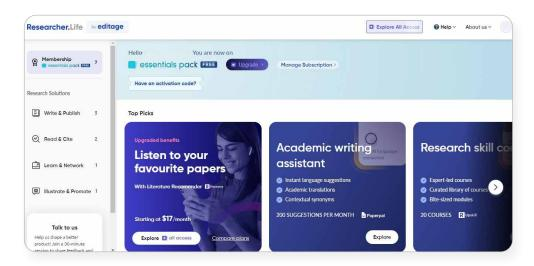
AI Tools For Research & Expert Publication Services | Researcher.Life and click on "Get started".



#### Step 2: Sign up using your muni.cz id and password

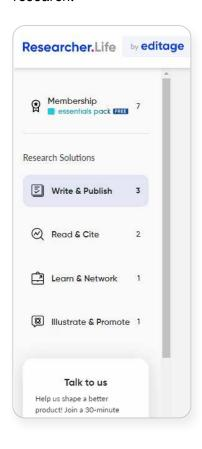


**Step 3:** Signing up takes you to Researcher.Life dashboard, which looks as shown below.



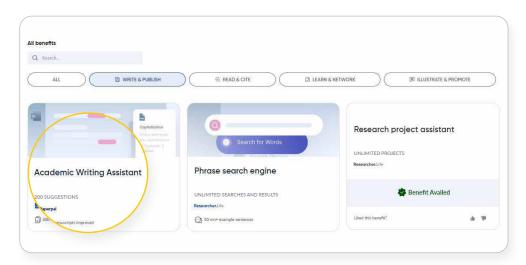
You can find all trial benefits on the left sidebar of your dashboard.

- Write & Publish (Paperpal Writing Assistant): This helps you write your research paper.
- Read & Cite: Tools to find and manage research papers.
- Learn & Network: Resources and communities for researchers.
- Illustrate & Promote: Tools to create visuals and promote your research.

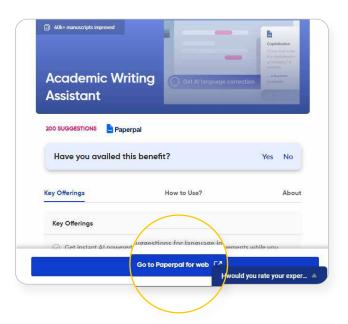


### **Paperpal for Web**

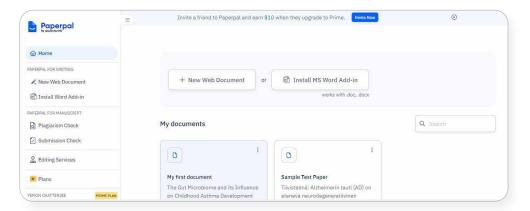
**Step 1:** To begin using Paperpal, click on the "Academic Writing Assistant" tab on your dashboard.



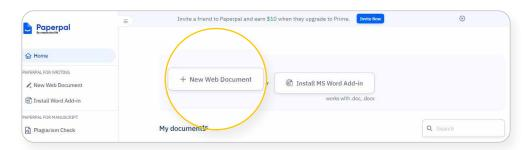
Step 2: Next, a pop-up window will appear. Click on "Go to Paperpal for web".



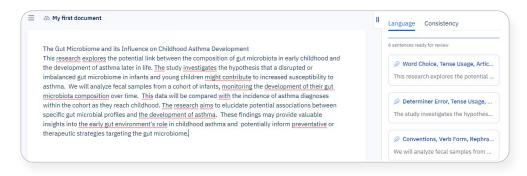
**Step 3:** This will take you to the Paperpal's web dashboard as shown below.



#### **Step 4:** You can now start writing by clicking on the "New Web Document".



As you write, you can see Paperpal's language suggestions on the right-hand side of the document.

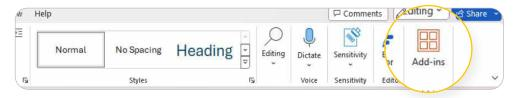


### **Paperpal for Word**

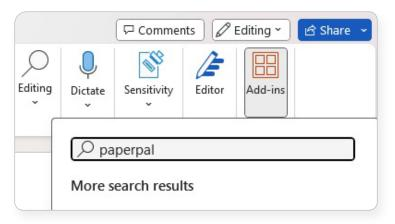
#### **Installation**

To install Paperpal plugin on Word, follow the steps below:

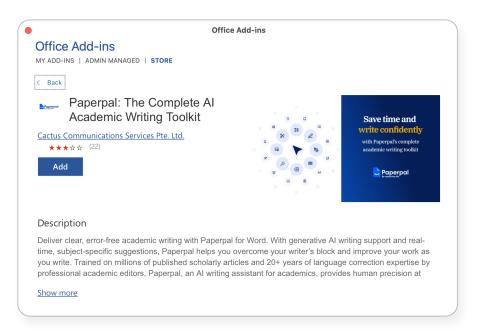
**Step 1:** Open Microsoft Word and navigate to the "Add-ins" section.



#### **Step 2:** In Microsoft AppSource, search for Paperpal to find the add-in.



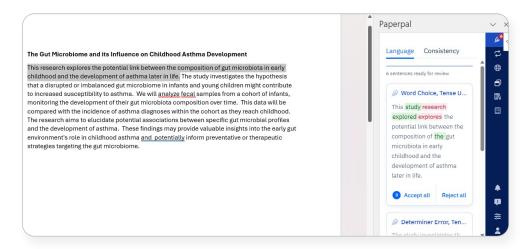
#### **Step 3:** Click on "Add" to get the Paperpal interface on Word.



#### **Step 4:** Open Microsoft Word and navigate to the "Add-ins" section.



### **Step 5:** You're all set to start writing. As you write, find Paperpal's language suggestions on the right-hand side of the page.



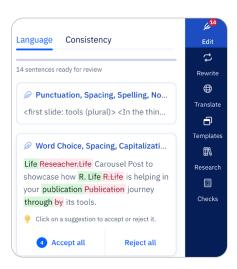
### **Features**

### **Editing**

Language

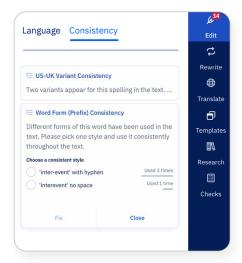
Paperpal's AI helps improve your writing by suggesting edits as you type. Find the "Edit" option on the top of the right sidebar.

Fix language issues without changing references, equations, technical words, or non-English terms.



#### **Consistency**

Maintain consistency in your writing to ensure readability and polish, making it easier to read and more polished.

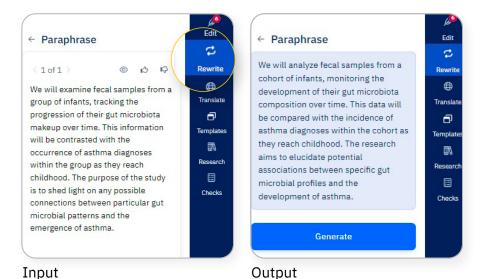


#### **AI Features**

Paperpal's AI writing assistant provides options to rewrite sentences, trim for conciseness, and find synonyms for a richer vocabulary, ultimately helping you write strong academic prose. Find "Rewrite" as the second option on the right sidebar.

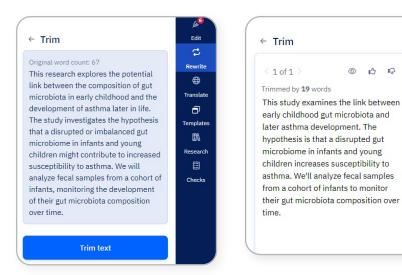
#### Paraphrase:

Rewrite sentences to improve clarity and originality, ultimately enhancing the overall quality of your writing



**Trim** 

Refine text by removing unnecessary words and phrases, enhancing readability and conciseness.



Input Output

**(** 

<u>-</u>

TQ.

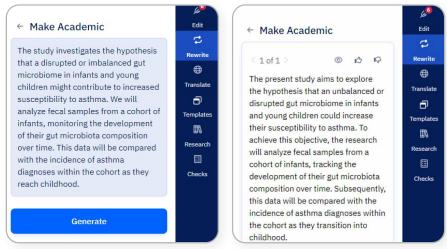
**=** 

Checks

Template

#### Make Academic:

Optimize your writing for academic contexts, ensuring scholarly integrity and professionalism.

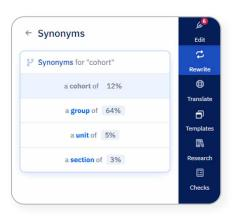


Input

Output

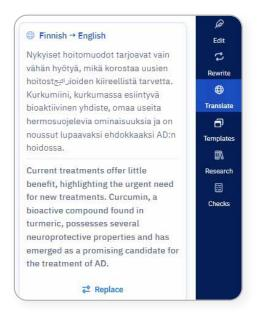
#### **Synonyms:**

Choose alternative word suggestions to diversify vocabulary and enhance expression.



#### **Translations**

Translate your scholarly writings to English with support for over 25 languages, aiding non-native scholars.

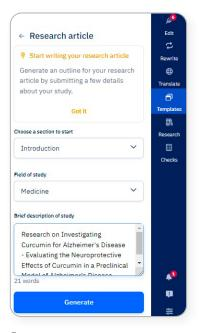


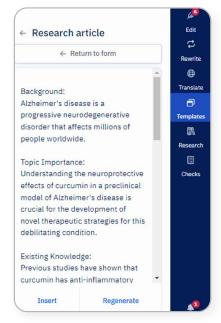
### **Templates**

#### **Outlines**

Get assistance with academic writing, including: structured outlines for articles or essays, abstracts, summaries, study highlights, or brainstorming ideas to kickstart your writing.

Get ready outlines for writing research articles, case reports, essays, and statements of purpose with systematic guidance.



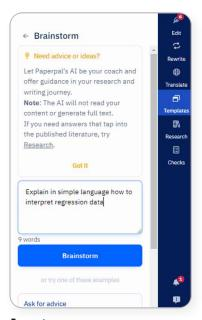


Input

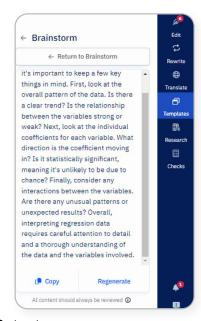
Output

### Brainstorm Ideas:

Overcome the blank page challenges with structured prompts and guidance in your writing journey.





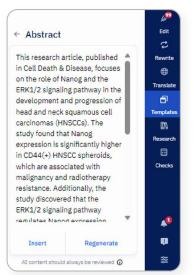


Output

#### Abstract/ Keywords/ Title

Write concise abstracts or select relevant keywords, and formulate attention-grabbing titles, to optimize the presentation and discoverability of scholarly works.





Input

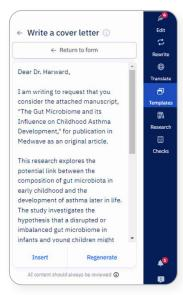
Output

### Email the Journal:

Draft emails to journals including cover letters, status inquiries, extension requests or revision resubmissions.



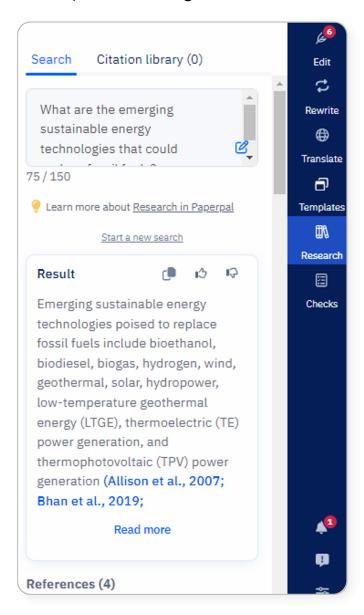




Output

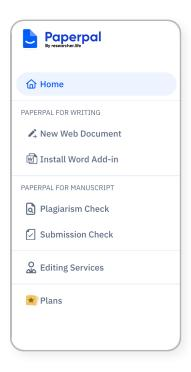
#### Research

Search and cite published articles and research from a vast database of over 250 million scientific, academic, and medical publications using the 'Research' feature.



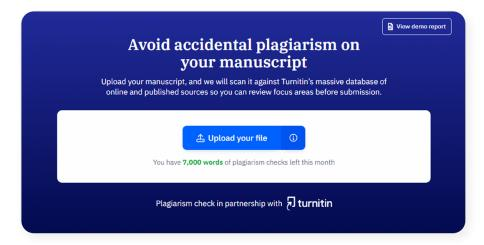
#### **Checks**

To improve your manuscript and increase acceptance rates, find "Plagiarism Check" and "Submission Check" on left sidebar of Paperpal web.



#### Plagiarism Check:

Ensures originality by identifying similarities to prevent unintentional plagiarism.

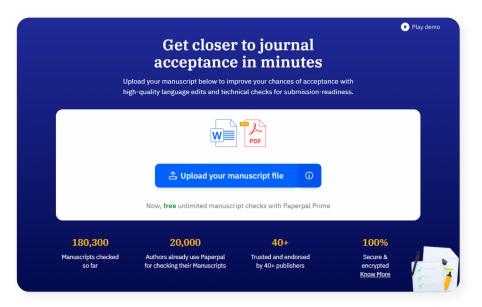


#### Please note:

- Formats supported are doc, docx, and PDF files
- Run plagiarism checks on up to 7,000 words per month

### Submission Check:

Improve manuscript quality by conducting comprehensive language edits and technical evaluations, thereby increasing the likelihood of acceptance by academic journals.



Your edited manuscript is now ready for download.



- You can review the suggested changes and make desired modifications or choose "Recheck" located at the bottom of the Results page for further evaluation.
- Please note: Formats supported are doc, docx, and PDF files



Paperpal goes beyond basic grammar checks, offering extensive language feedback and support tailored to academic writing. With its advanced features and intuitive interface, Paperpal empowers you to write with confidence, clarity, and precision.

If you face any error or difficulty in using Paperpal, our support team is readily available to address your inquiries.

Write to us at hello@paperpal.com or visit our Help Center