# Microeconomics 1

Dali Laxton



Lecture 3

# Elasticity and its Application

#### Last Lecture

- What factors affect buyers' demand for goods?
- What factors affect sellers' supply of goods?
- How do supply and demand determine the price of a good and the quantity sold?
- How do changes in the factors that affect demand or supply affect the market price and quantity of a good?

### Lecture Today

- Lecture 2: The Market forces of Supply and Demand, Mankiw Ch 4.
- Lecture 3: Elasticity and its application, Mankiw Ch. 5.
- Lecture 4: Government policies and efficiency. Mankiw, Ch. 6-8.

## Lecture Today

- What is elasticity? What kinds of issues can elasticity help us understand?
- What is the price elasticity of demand?
   How is it related to the demand curve?
   How is it related to revenue & expenditure?
- What is the price elasticity of supply?
   How is it related to the supply curve?
- The concept of elasticity in three different markets (wheat, oil and illegal drugs)

#### A scenario...

You design websites for local businesses. You charge 7,000 CZK per website, and currently sell 12 websites per month.

Your costs are rising (including the opportunity cost of your time), so you consider raising the price to 8,750 CZK.

The law of demand says that you won't sell as many websites if you raise your price.

How many fewer websites? How much will your revenue fall, or might it increase?

# Elasticity

- Basic idea:
  - Elasticity measures how much one variable responds to changes in another variable.
    - One type of elasticity measures how much quantity demanded for your websites will fall if you raise your price.
- Definition:
  - **Elasticity** is a numerical measure of the responsiveness of **Qd** or **Qs** to one of its determinants.

Price elasticity = Percentage change in **Qd**of demand Percentage change in **P** 

**Price elasticity of demand** measures how much **Qd** responds to a change in **P**.

 Loosely speaking, it measures the pricesensitivity of buyers' demand. Price elasticity of demand

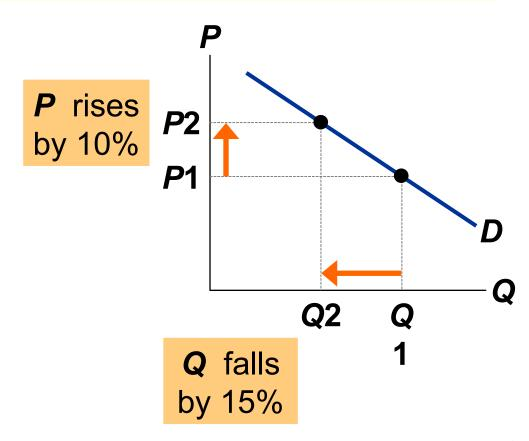
Percentage change in **Qd** 

Percentage change in P

### **Example:**

Price elasticity

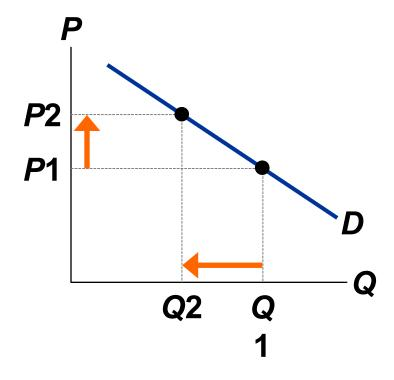
of demand equals  $\frac{15\%}{10\%} = 1.5$ 



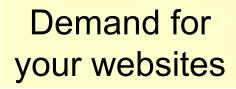
Price elasticity = Percentage change in **Qd**of demand Percentage change in **P** 

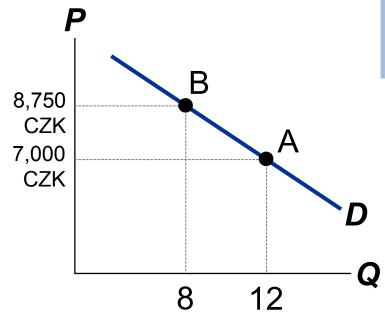
Along a **D** curve, **P** and **Q** move in opposite directions, which would make price elasticity negative.

We will drop the minus sign and report all price elasticities as non-negative numbers.



#### Calculating Percentage Changes





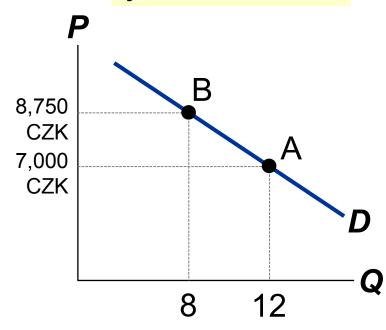
Standard method of computing the percentage (%) change:

end value – start value start value

> Going from A to B, the % change in **P** equals (8,750CZK-7,000CZK)/7,000CZK = 25%

#### Calculating Percentage Changes

# Demand for your websites



#### Problem:

The standard method gives different answers depending on where you start.

From A to B, **P** rises 25%, **Q** falls 33%,

elasticity = 33/25= 1.33

From B to A, **P** falls 20%, **Q** rises 50%,

elasticity = 50/20 = 2.50

So, we instead use the **midpoint method**:

- The midpoint is the number halfway between the start and end values, the average of those values.
- It doesn't matter which value you use as the start and which as the end—you get the same answer either way!

#### Calculating Percentage Changes

Using the midpoint method, the % change in **P** equals

$$\frac{8,750-7,000}{7,875} \times 100\% = 22.2\%$$

The % change in **Q** equals

$$\frac{12-8}{10} \times 100\% = 40.0\%$$


The price elasticity of demand equals

# ACTIVE LEARNING 1 Calculate an elasticity

Use the following information to calculate the price elasticity of demand for hotel rooms:

if 
$$P = $135$$
,  $Qd = 8600$ 

if 
$$P = $165$$
,  $Qd = 7400$ 



©stefanolunardi/Shutterstock.com

ACTIVE LEARNING 1 Applying the principles

# Use midpoint method to calculate % change in **Qd**

$$(8600 - 7400)/8000 = 15\%$$

% change in P

$$($165 - $135)/$150 = 20\%$$

The price elasticity of demand equals

$$\frac{15\%}{20\%} = 0.75$$

# What determines price elasticity?

To learn the determinants of price elasticity, we look at a series of examples. Each compares two common goods.

#### Examples

- In the following examples suppose the prices of both goods rise by 20%.
- The good for which Qd falls the most (in percent) has the highest price elasticity of demand. Which good is it? Why?
- What lesson does the example teach us about the determinants of the price elasticity of demand?
- 1) Breakfast Cereal vs. Sunscreen
- 2) "Slim Jeans" vs. "Clothing"
- 3) Insulin vs. Caribbean Cruises
- 4) Gasoline in the Short Run vs. Gasoline in the Long Run

#### Breakfast Cereal vs. Sunscreen

The prices of both of these goods rise by 20%. For which good does  $Q_0$  drop the most? Why?

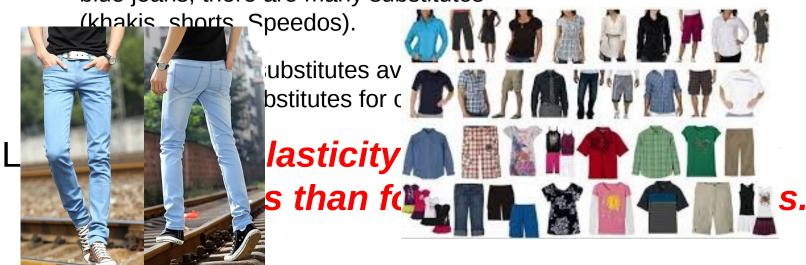


"Slim Jeans" vs. "Clothing"

The prices of both goods rise by 20%.

For which good does ou drop the most? Why?

For a narrowly defined good such as blue jeans, there are many substitutes



#### Insulin vs. Caribbean Cruises

The prices of both of these goods rise by 20%. For which good does  $Q_0$  drop the most? Why?

To millions of diabetics, insulin is a necessity.

A rise in its price would cause little or no decrease in demand.



ury. If the prid I forego it.

elasticity essities.



uries

# Gasoline in the Short Run vs. Gasoline in the Long Run

The price of gasoline rises 20%. Does **Qd** drop more in the short run or the long run? Why?

There's not much people can do in the short run, other than ride the bus or carpool.

In the long run, people can buy smaller cars or live closer to work.

Lesson: Price elasticity is higher in the long run than the short run.

# The Determinants of Price Elasticity: A Summary

The price elasticity of demand depends on:

the extent to which close substitutes are available

whether the good is a necessity or a luxury

how broadly or narrowly the good is defined

the time horizon—elasticity is higher in the long run than the short run

# The Variety of Demand Curves

- The price elasticity of demand is closely related to the slope of the demand curve.
- Rule of thumb:
   The flatter the curve, the bigger the elasticity.
   The steeper the curve, the smaller the elasticity.
- Five different classifications of **D** curves....

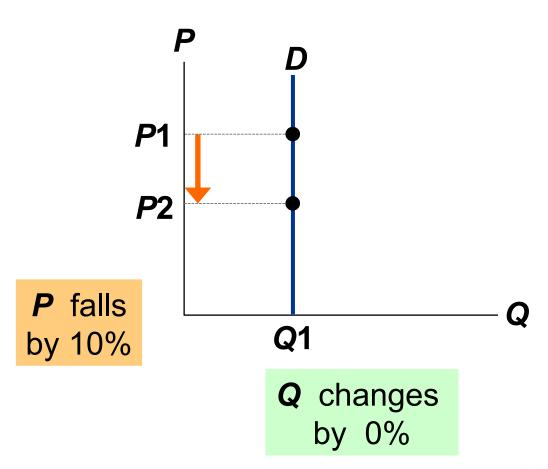
### "Perfectly inelastic demand" (one extreme case)

Price elasticity = 
$$\frac{\% \text{ change in } \mathbf{Q}}{\% \text{ change in } \mathbf{P}} = \frac{0\%}{10\%} = 0$$
of demand

**D** curve: vertical

Consumers' price sensitivity:

Elasticity:



#### "Inelastic demand"

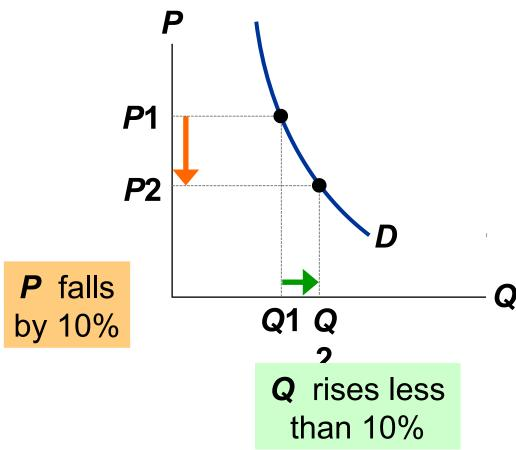
Price elasticity = 
$$\frac{\% \text{ change in } \mathbf{Q}}{\% \text{ change in } \mathbf{P}} = \frac{<10\%}{10\%} < 10\%$$

D curve:
relatively steep

Consumers' price sensitivity: relatively low

Elasticity:

< 1



#### "Unit elastic demand"

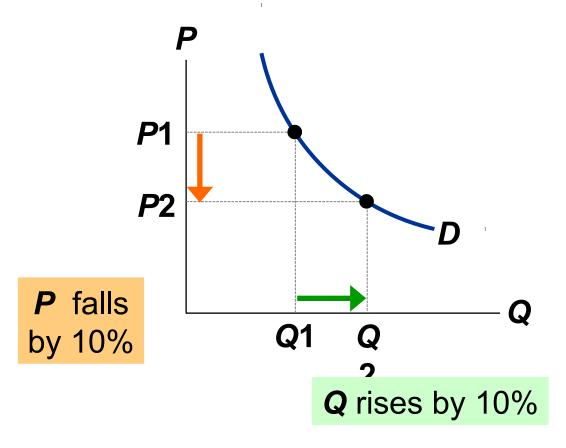
Price elasticity = 
$$\frac{\% \text{ change in } \mathbf{Q}}{\% \text{ change in } \mathbf{P}} = \frac{10\%}{10\%} = 1$$
of demand

D curve: intermediate slope

Consumers' price sensitivity: intermediate

Elasticity:

1



#### "Elastic demand"

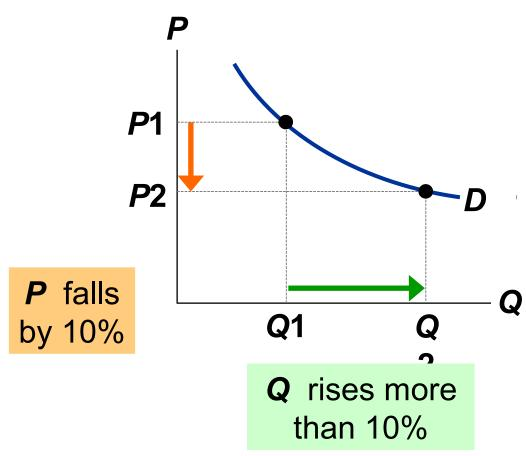
Price elasticity = 
$$\frac{\% \text{ change in } \mathbf{Q}}{\% \text{ change in } \mathbf{P}} = \frac{> 10\%}{10\%} > 2$$

D curve:
relatively flat

Consumers' price sensitivity: relatively high

Elasticity:

> 1



### "Perfectly elastic demand" (the other extreme)

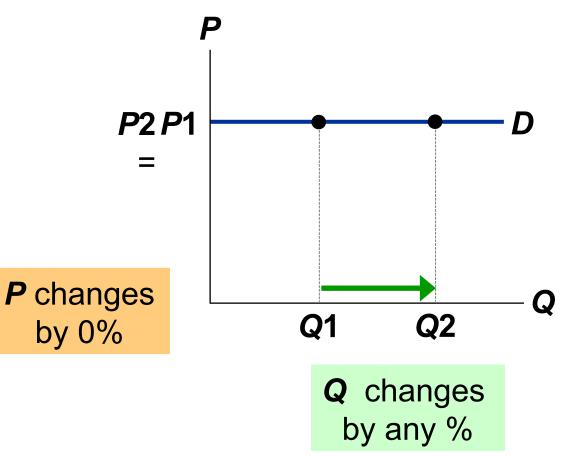
Price elasticity = 
$$\frac{\% \text{ change in } \mathbf{Q}}{\% \text{ change in } \mathbf{P}} = \frac{\text{any } \%}{0\%} = \text{infinity}$$
 of demand

**D** curve:

horizontal

Consumers' price sensitivity: extreme

Elasticity: infinity



### A few elasticities from the real world

Airline Travel, Long-run	0.07
Eggs	0.1
Healthcare	0.2
Rice	0.5
Housing	0.7
Beer	0.9
Chevrolet automobiles	4.0
Restaurant meals	2.3
Salt	0.1
Beef	1.6
Private Education	1.1
Fresh Tomatoes	4.6

Source:

Industry Demand

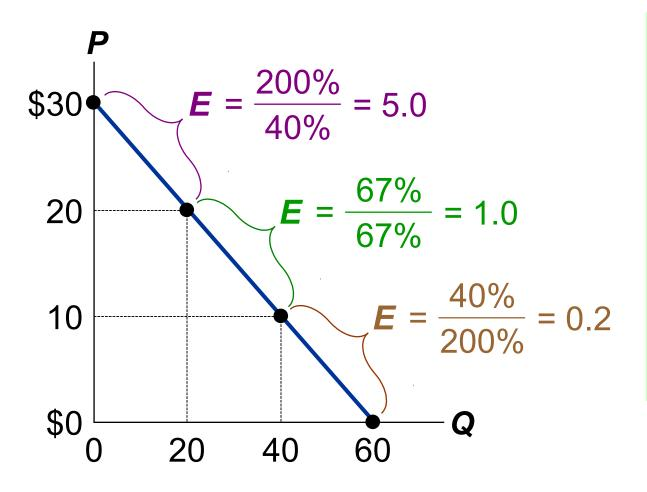
Model

Euromonitor

International's

<sup>29</sup> 

#### Elasticity of a Linear Demand Curve



The slope of a linear demand curve is constant, but its elasticity is not.

Continuing our scenario, if you raise your price from 7,000 CZK to 8,750 CZK, would your revenue rise or fall?

Revenue =  $P \times Q$ 

- A price increase has two effects on revenue:
  - Higher P means more revenue on each unit you sell.
  - But you sell fewer units (lower Q), due to law of demand.
- Which of these two effects is bigger?
  It depends on the price elasticity of demand.

Price elasticity = Percentage change in **Q**of demand Percentage change in **P** 

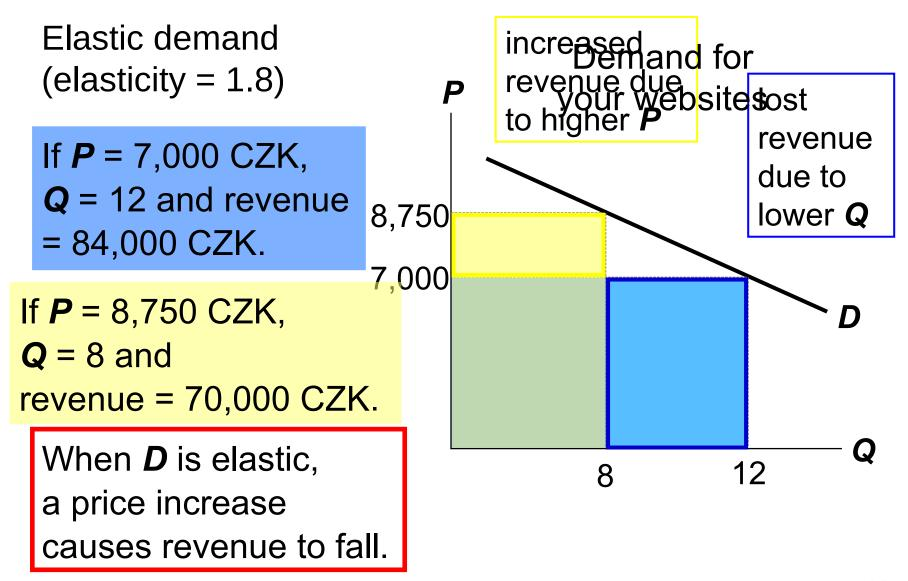
Revenue =  $P \times Q$ 

If demand is elastic, then

price elast. of demand > 1

% change in Q > % change in P

The fall in revenue from lower Q is greater than the increase in revenue from higher P, so revenue falls.



Price elasticity = Percentage change in **Q**of demand Percentage change in **P** 

Revenue =  $P \times Q$ 

If demand is inelastic, then

price elast. of demand < 1

% change in Q < % change in P

The fall in revenue from lower Q is smaller than the increase in revenue from higher P, so revenue rises.

In our example, suppose that Q only falls to 10 (instead of 8) when you raise your price to 8,750 CZK.

Now, demand is inelastic: elasticity = 0.82

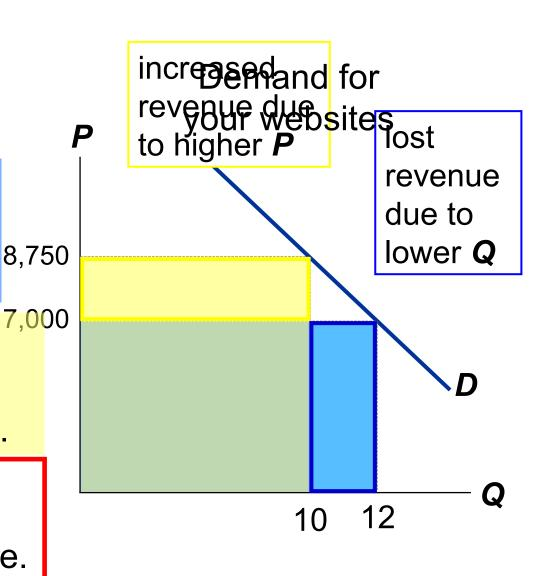
If **P** = 7,000, **Q** = 12 and revenue = 84,000 CZK.

If P = 8,750,

Q = 10 and

revenue = 87,500 CZK.

When **D** is inelastic, a price increase causes revenue to rise.



- A. Pharmacies raise the price of insulin by 10%. Does total expenditure on insulin rise or fall?
- B. As a result of a fare war, the price of a luxury cruise falls 20%.
  - Does luxury cruise companies' total revenue rise or fall?

ACTIVE LEARNING 2

A. Pharmacies raise the price of insulin by 10%. Does total expenditure on insulin rise or fall?

Expenditure =  $P \times Q$ 

Since demand is inelastic, **Q** will fall less than 10%, so expenditure rises.

B. As a result of a fare war, the price of a luxury cruise falls 20%.

Does luxury cruise companies' total revenue rise or fall?

Revenue =  $P \times Q$ 

The fall in **P** reduces revenue, but **Q** increases, which increases revenue. Which effect is bigger?

Since demand is elastic, **Q** will increase more than 20%, so revenue rises.

# **APPLICATION**: Does Drug Interdiction Increase or Decrease Drug-Related Crime?

One side effect of illegal drug use is crime: Users often turn to crime to finance their habit.

We examine two policies designed to reduce illegal drug use and see what effects they have on drug-related crime.

For simplicity, we assume the total dollar value of drug-related crime equals total expenditure on drugs.

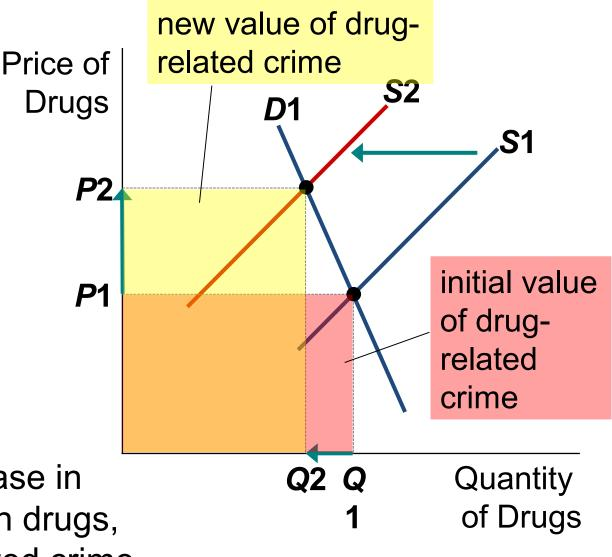
Demand for illegal drugs is inelastic, due to addiction issues.

## Policy 1: Interdiction

Interdiction reduces the supply of drugs.

Since demand for drugs is inelastic, *P* rises proportionally more than *Q* falls.

Result: an increase in total spending on drugs, and in drug-related crime

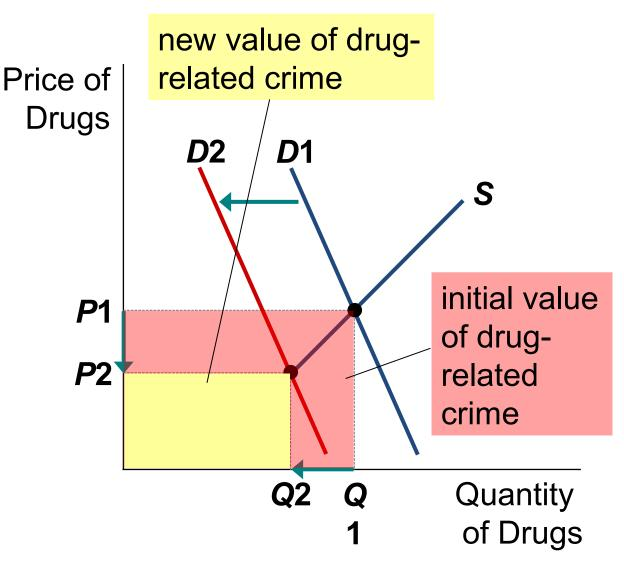


### Policy 2: Education

Education reduces the demand for drugs.

P and Q fall.

Result:
A decrease in total spending on drugs, and in drug-related crime.



Price elasticity = Percentage change in **Qs** of supply Percentage change in **P** 

**Price elasticity of supply** measures how much **Qs** responds to a change in **P**.

- Loosely speaking, it measures sellers' price-sensitivity.
- Again, use the midpoint method to compute the percentage changes.

Price elasticity of supply

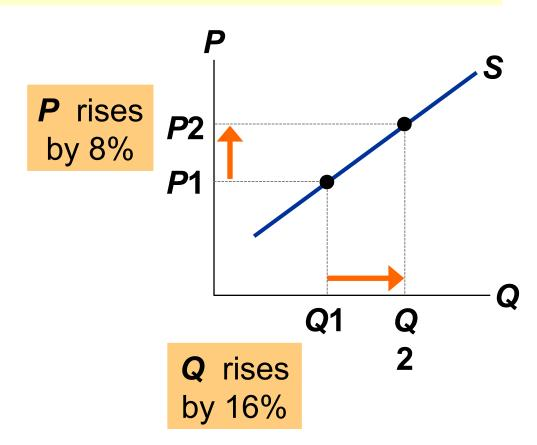
Percentage change in **Qs** 

Percentage change in **P** 

### **Example:**

Price elasticity of supply equals

$$\frac{16\%}{8\%} = 2.0$$



The slope of the supply curve is closely related to price elasticity of supply.

Rule of thumb:

The flatter the curve, the bigger the elasticity.

The steeper the curve, the smaller the elasticity.

Five different classifications...

# "Perfectly inelastic" (one extreme)

Price elasticity = 
$$\frac{\% \text{ change in } \mathbf{Q}}{\% \text{ change in } \mathbf{P}} = \frac{0\%}{10\%} = 0$$
of supply

S curve:

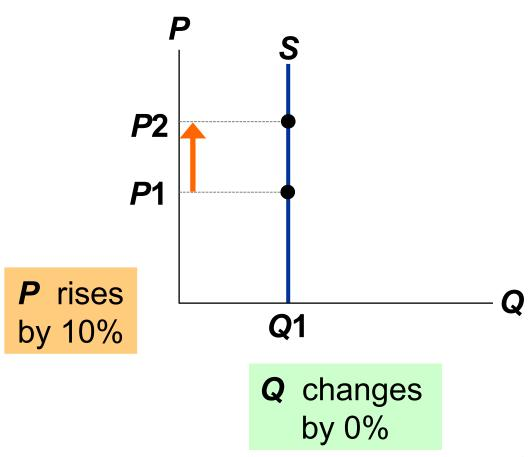
vertical

Sellers' price sensitivity:

none

Elasticity:

0



#### "Inelastic"

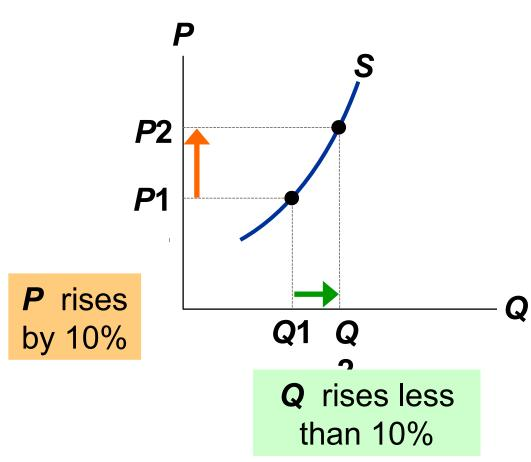
Price elasticity = 
$$\frac{\% \text{ change in } \mathbf{Q}}{\% \text{ change in } \mathbf{P}} = \frac{<10\%}{10\%} < 2\%$$
 of supply

S curve: relatively steep

Sellers' price sensitivity: relatively low

Elasticity:

< 1



### "Unit elastic"

Price elasticity = 
$$\frac{\% \text{ change in } \mathbf{Q}}{\% \text{ change in } \mathbf{P}} = \frac{10\%}{10\%} = 1$$
of supply

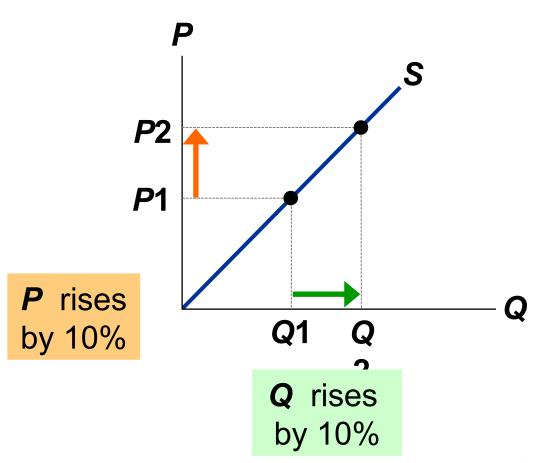
S curve:

intermediate slope

Sellers' price sensitivity: intermediate

Elasticity:

= 1



#### "Elastic"

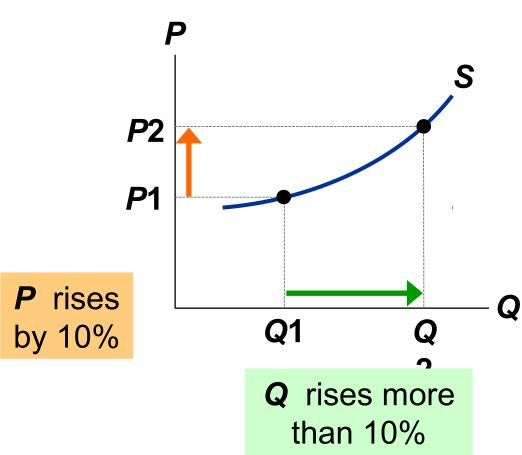
Price elasticity = 
$$\frac{\% \text{ change in } \mathbf{Q}}{\% \text{ change in } \mathbf{P}} = \frac{> 10\%}{10\%} > 2$$

S curve: relatively flat

Sellers' price sensitivity: relatively high

Elasticity:

> 1



# "Perfectly elastic" (the other extreme)

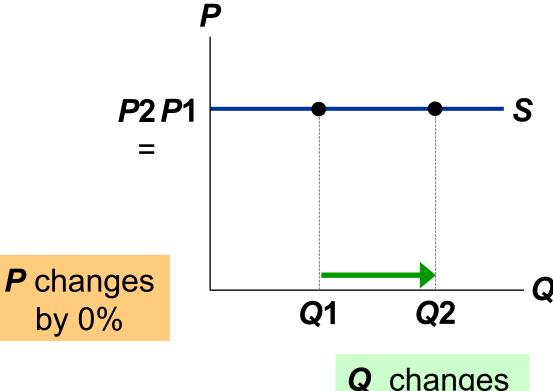
Price elasticity = 
$$\frac{\% \text{ change in } \mathbf{Q}}{\% \text{ change in } \mathbf{P}} = \frac{\text{any } \%}{0\%} = \text{infinity}$$
 of supply

S curve:

horizontal

Sellers' price sensitivity: extreme

Elasticity: infinity



**Q** changes by any %

The more easily sellers can change the quantity they produce, the greater the price elasticity of supply.

Example: Supply of beachfront property is harder to vary and thus less elastic than supply of new cars.

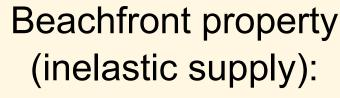
For many goods, price elasticity of supply is greater in the long run than in the short run, because firms can build new factories, or new firms may be able to enter the market.

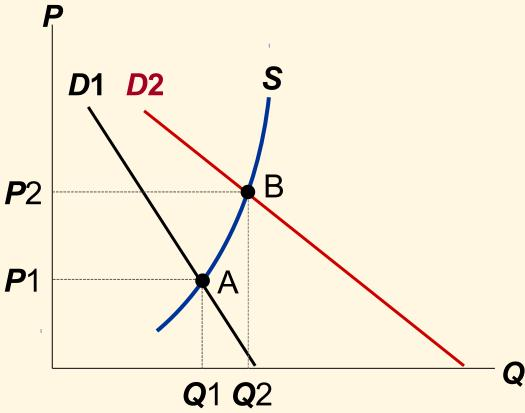
# ACTIVE LEARNING 3 Elasticity and changes in equilibrium

- The supply of beachfront property is inelastic.
  The supply of new cars is elastic.
- Suppose population growth causes demand for both goods to double (at each price, Qd doubles).
- For which product will P change the most?
- For which product will **Q** change the most?

# ACTIVE LEARNING 3 Answers

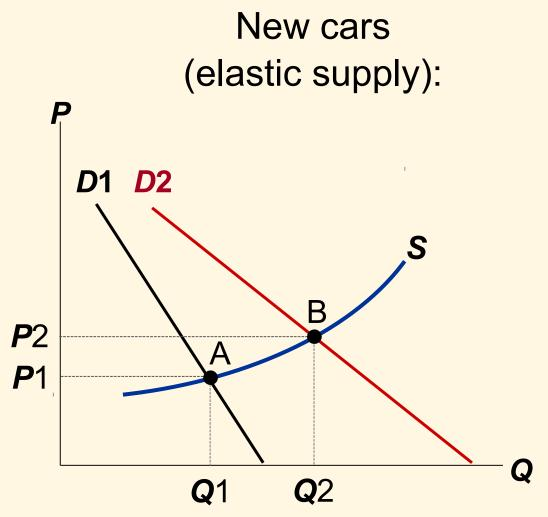
When supply is *inelastic*, an increase in demand has a bigger impact on price than on quantity.



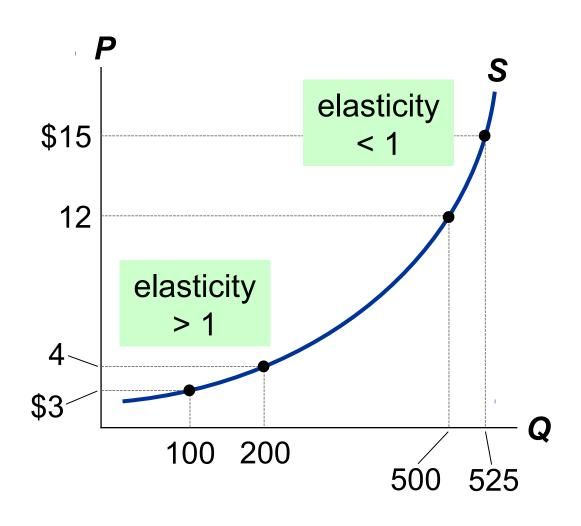


# ACTIVE LEARNING 3 Answers

When supply is *elastic*, an increase in demand has a bigger impact on quantity than on price.



# How the Price Elasticity of Supply Can Vary



Supply often becomes less elastic as **Q** rises, due to capacity limits.

### Other Elasticities

**Income elasticity of demand**: measures the response of **Qd** to a change in consumer income

Income elasticity of demand = Percent change in **Qd**Percent change in income

- Recall from Chapter 4: An increase in income causes an increase in demand for a *normal* good.
- Hence, for normal goods, income elasticity > 0.
- For inferior goods, income elasticity < 0.</p>

#### Other Elasticities

### **Cross-price elasticity of demand:**

measures the response of demand for one good to changes in the price of another good

Cross-price elast. = 
$$\frac{\% \text{ change in } Qd \text{ for good 1}}{\% \text{ change in price of good 2}}$$

- For substitutes, cross-price elasticity > 0
   (e.g., an increase in price of beef causes an increase in demand for chicken)
- For complements, cross-price elasticity < 0
   (e.g., an increase in price of computers causes
   decrease in demand for software)</li>

### Cross-Price Elasticities in the News

- "As Gas Costs Soar, Buyers Flock to Small Cars" -New York Times, 5/2/2008
- "Gas Prices Drive Students to Online Courses" Chronicle of Higher Education, 7/8/2008
- "Gas prices knock bicycle sales, repairs into higher gear"
  - -Associated Press, 5/11/2008
- "Camel demand soars in India"
  (as a substitute for "gas-guzzling tractors")
  -Financial Times, 5/2/2008
- "High gas prices drive farmer to switch to mules" Associated Press, 5/21/2008

# Summary

- Elasticity measures the responsiveness of Qd or Qs to one of its determinants.
- Price elasticity of demand equals percentage change in Qd divided by percentage change in P.
  - When it's less than one, demand is "inelastic." When greater than one, demand is "elastic."
- When demand is inelastic, total revenue rises when price rises. When demand is elastic, total revenue falls when price rises.

# Summary

- Demand is less elastic in the short run, for necessities, for broadly defined goods, and for goods with few close substitutes.
- Price elasticity of supply equals percentage change in *Qs* divided by percentage change in *P*.
  - When it's less than one, supply is "inelastic." When greater than one, supply is "elastic."
- Price elasticity of supply is greater in the long run than in the short run.

# Summary

- The income elasticity of demand measures how much quantity demanded responds to changes in buyers' incomes.
- The cross-price elasticity of demand measures how much demand for one good responds to changes in the price of another good.