



Security aspects of wireless personal area networks (PANs)

Petr Švenda <u>svenda@fi.muni.cz</u>
Faculty of Informatics, Masaryk University



Overview

- "Project" spanning over three lectures and labs
 - Implementing network based on Arduino with RF module
 - Passive sniffer attacker
 - Active attacker against routing
- Security considerations of wireless transmission
- Technology for Personal Area Networks (PANs)
 - Bluetooth, NFC, ZigBee
 - Design goals
 - Security vulnerabilities
 - Combination of technologies



MULTI-LAB PROJECT

PA197 Personal Area Networks

Wireless network devices

- Arduino with RF module
 - Easy C programming
 - Much easier then e.g., TinyOS
- Every student will get node
 - Programming at home, homework
 - Cooperation with others to form basic network
- Permanently running network of 20+ nodes in lab
 - Used for testing the attacks etc. at larger network tests
 - 10-15 minutes scenarios, then reset of the network




Wireless network project

- Implementation of ad-hoc network based on Arduino with RF module
- Larger "project" spanning over next three weeks
 - Labs & Homework
- Laboratory 11: initial implementation of packet reliable transmission and neighbour discovery, eavesdropping
- Laboratory 12: parsing routing info, actively manipulating routing information
- Laboratory 13: Pairwise and probabilistic key distribution and secure channel

What to prepare for labs

- Download and install Arduino software in advance!
 - https://www.arduino.cc/en/Main/Software
- Read Arduino development guide (L. Nemec)
 - Uploaded in IS
- Collect JeeNodes during labs
 - Please don't forget to sign!





PERSONAL AREA NETWORKS

Main design goals

- (Not necessary all at the same time)
- 1. Energy efficiency
 - Running long time on batteries only
- 2. Physical locality of communication (NFC)
 - Imposing restrictions on attacker
- 3. Quick establishment of temporary connections
 - Usable security
- 4. Ad-hoc networking
 - Temporary networks without pre-fixed structure

Basic steps of communication

- 1. Discover other device(s)
 - Public broadcast vs. private sharing
- 2. Authenticate and establish initial key(s) (pairing)
 - Usually once for new devices
- 3. Authenticate and refresh keys for paired devices
 - If long-term persistence is maintained (known devices)
- 4. Exchange packets between devices
- 5. Terminate connection



Wireless networks

WIRELESS MEDIUM - ATTACKS

Attack surface is large

- Wireless signal propagates more easily
 - Eavesdropping, message injection
 - More difficult to localize attacker
- Processing transmissions more complicated
 - Potential for bugs in implementation, network stack
- Potential for physical device compromise
 - Device not connected => easier to be lost/stolen

Wireless medium – basic properties

- Eavesdropping on active transmission is easy
 - Omnidirectional vs. directional antenna
 - Active vs. passive communication mode
- Eavesdropping on passive device (RFID,ISO14443) more difficult (passive mode)
 - Tag/card does not emit signal on its own
 - Tag/card specifically distorts EM field measured by reader

Generic attacks: Eavesdropping

- Active → active transmission
 - Directional antenna, e.g., Bluetooth $10^2 \rightarrow 10^4$ meters
- Active → passive transmission
 - Tens of meters for active signals (reader → tag), easy
 - Up to 1m for passive signals (tag → reader), difficult
- Signals must be reliable enough for normal communication => stronger than necessary
- Eavesdropping cannot be generally prevented
 - Possibly only significantly limited in distance (NFC)
- Solution: use secure channels (encryption, auth)

Attack: record and compromise later

- Eavesdropped communication is encrypted
- Used key is later recovered by other means
 - End-node compromise, side-channel attack, bruteforce...
 - => Past communication can be decrypted (later)
- How to prevent?
 - (Perfect) forward secrecy protocols

(Perfect) forward secrecy protocols

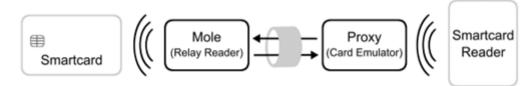
- Long-term key compromise doesn't compromise past session keys
- 1. Fresh keypair generated for every new session
- 2. Ephemeral public key used to exchange session key
- 3. Ephemeral private key is destroyed after key exchange
 - Captured encrypted transmission cannot be decrypted
- Long-term key is used only to authenticate ephemeral public key to prevent MitM
- Where used? TLS (some settings), OTR, ePassports...
- Where NOT used? If only symmetric crypto based

Generic attacks: data corruption

- Attacker tries to corrupt data during transmission
 - Additional transmission → jamming
 - Active attacks: sinkhole, dropper...
 - Form of denial-of-service
- Broad vs. selective jamming
 - Broad jamming requires higher power of transmission
 - Selective jamming corrupts only few bits in header / packets
- Solution: device detects and verifies signal strength, counts transmitted/dropped packets...
 - But signal naturally fluctuates => harder to detect attack

Generic attacks: Man-in-the-middle

- Third device acts as relay between two legitimate devices
 - Log/block/modify communication
 - Emulates perception of close presence (door lock, card payment)
- If mounted against active-active communication mode
 - Attacker can be farther away
 - Possibly needs to block legitimate traffic
- If mounted in active-passive mode
 - Attacker needs to be closer to victim (passive → active)
- May require low-latency on attackers side
- Potential defense: distance bounding protocols



Example: Passive wired relay

- No amplifier or other active components required
- Coaxial cable between two antennas, 20 metres or more
- Very low delay (practically not detectable)
- Low cost



Example: ePassport simulator Proxmark III (M. Korec) https://is.muni.cz/auth/th/396490/fi b/




Distance bounding protocols

- Enable verifying device to establish upper bound on physical distance from connecting device
 - Time to receive response to challenge is measured
 - Multiplied by speed of light (~RF waves speed)
- Problem: transmission time may be significantly smaller than necessary processing time
 - Especially for high-frequency channels
 - Important to measure precisely 1 ns => 15cm error
- More likely to detect active MitM than passive relay
- http://cdn.intechopen.com/pdfs-wm/44973.pdf



Wireless networks - Bluetooth

BLUETOOTH



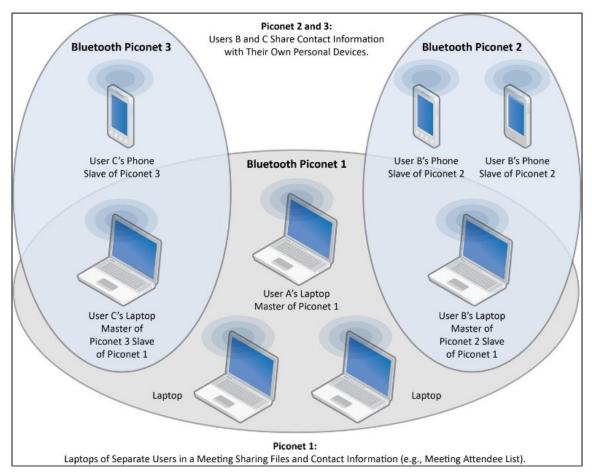
Bluetooth – basic information

- Wireless standard for exchanging data over short distances
 - IEEE 802.15.1 standard (no longer maintained)
 - Specification maintained by Bluetooth Special Interest Group (SIG)
- UHF radio waves in the ISM band from 2.4 to 2.485 GHz (globally unlicensed band, scientific and medical)
 - Frequency-hopping spread spectrum (1600 hops/sec), Adaptive Frequency-Hopping (AFH, avoids crowded frequencies)
 - 79 designated Bluetooth 1MHz channels (40 for BT 4.x)
- Class 1/2/3 devices (max. power, distance ~100/10/1m)
- Speed 1Mbit 24Mbit / sec
- Bluetooth usage profiles (https://en.wikipedia.org/wiki/List of Bluetooth profiles)

Bluetooth - networking

- Each BT device has unique 48-bit device address
- Discoverable vs. hidden mode
 - On demand response (device name, class, services, info)
 - If discoverable then always respond
 - If hidden then respond only if device address is known
- Packet-based protocol with master-slave order
 - One master → up to 7 slaves (forms piconet)
 - Even and odd medium slots for master/slave transmission
- Multiple piconets form scatternet
 - Some device both master in piconet X and slave in piconet Y
 - Extends device range via mutlihop communication

Bluetooth – piconets, scatternet



http://csrc.nist.gov/publications/nistpubs/800-121-rev1/sp800-121_rev1.pdf

Bluetooth vs. WiFi





- AP-based WiFi is asymmetric (infrastructure)
 - BT is master slave, but usually ad-hoc
- BT generally requires less configuration
- BT is more power efficient, especially BT 4.x LE
- AP-based WiFi is generally more suitable for infrastructural placement, BT for ad-hoc networking
- Cooperation of technologies
 - Initial pairing setup via BT, fast transmission via WiFi



Wireless networks - Bluetooth



BLUETOOTH SECURITY

Security requirements

What you would like to have'



Bluetooth – versions, security features

- BT 1.0 [1994?] Initial version, mandatory encryption
- BT 1.1 [2002] Possibility for non-encrypted channels
- BT 2.1 [2007] Secure simple pairing (SSP)
- BT 3.0 [2009] Negotiation of high speed over 802.11 link
- BT 4.0 [2010] BT low energy (Wibree), coin cell power, Bluetooth Smart Ready, SSP not available
- BT 4.2 [2014] Introduces important features for IoT, LE Secure Connections, Link Layer Privacy, ECDH-based SPP

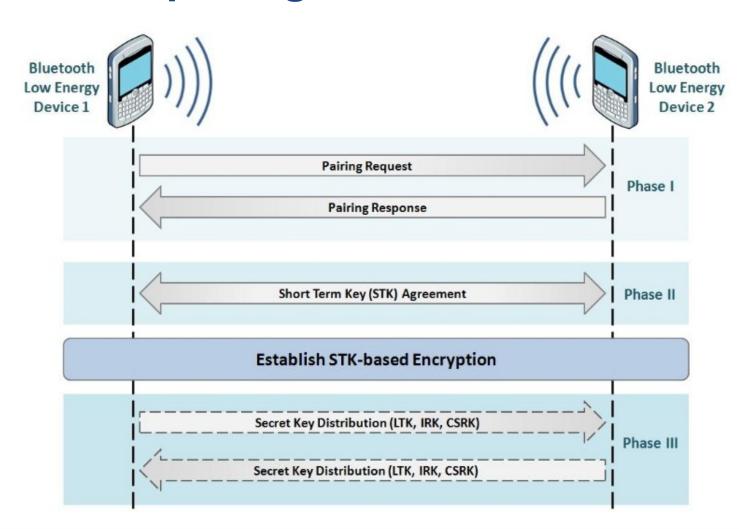
Bluetooth security modes

- Mode 1 provides no security
 - Any device can connect, no encryption
 - Up to Bluetooth 2.0 + EDR and NOT beyond
- Mode 2 provides security at the service level
 - After a communication channel is established
 - Centralized security manager controls
- Mode 3 provides security at the link level
 - Before the channel is established
 - Authentication and encryption of all connections
 - Decreases attack surface, but requires key predistribution
- Mode 4 provides Secure Simple Pairing
 - Connects two previously unpaired devices (ECDH)

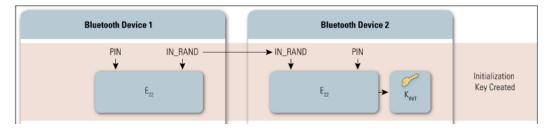
Bluetooth - crypto algorithms used

- SAFER+ block cipher
 - used as building block for key derivation, authentication
- E0 stream cipher for encryption
 - Encryption key, master device BT address, real-time clock
- E22 key derivation algorithm
 - Derive initial key from address, rand and PIN
- E21 session key derivation algorithm
 - Link key generation from initial key
- E1 authentication algorithm
 - Authenticate devices after pairing
- AES cipher in Counter mode (AES-CCM)
 - Introduced for Bluetooth LE (BT 4.0)
- General trend: used to be custom crypto (earlier), move towards standard primitives (now)

Bluetooth pairing



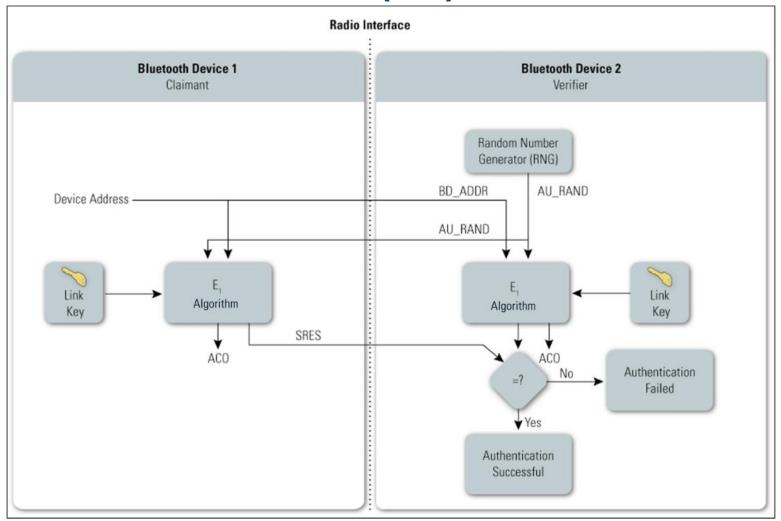
BT Initial key → link key (E22 and E21)



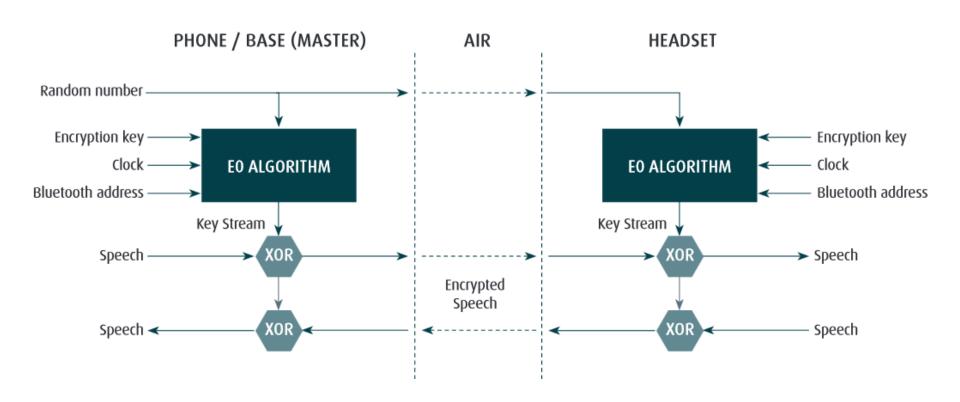
BT Pairing – Legacy pairing

- BT 2.0 and before
- Initial key exchange over unencrypted link
 - What attacks are possible?
- Passkey/PIN → initialization key → link key
 - Short passkey problem (passive attack ~ms)
 - http://www.eng.tau.ac.il/~yash/shaked-woolmobisys05/index.html
- Is attack prevented by perfect forward secrecy?
 - No, but force attacker to be active (MitM)

BT – authentication (E1)



Bluetooth – E0 encryption



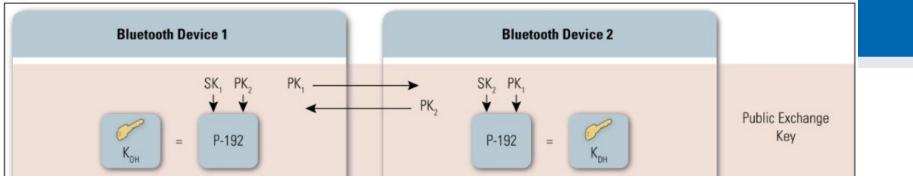
http://www.jabra.com/~/media/Documentation/Whitepapers/WP_Bluetooth_50004_V01_1204.pdf

Bluetooth attacks

- Bluesnarfing, Bluebugging
 - Unauthorized extraction of data from device (discoverable mode)
- Guessing device address via brute-force attack
 - 48bit MAC address, but first 24 common to manufactures
- Limited key-usage period (< BT 2.1)
 - Around 23.5 hours before simple XOR attack (E0 stream cipher)
- Encryption can be forced to be turned off (< BT 2.1)
- L2CAP level attacks
 - Parts of data packet not protected by integrity
 - Fuzzing used to find flaws in device's firmware

BT Pairing – Secure Simple Pairing (SSP)

- Secure Simple Pairing (SSP)
 - Public-key crypto based (ECDH) for key agreement
- How to authenticate ECDH public part?
 - Just works mode: no authentication
 - Numeric comparison mode: display challenge and confirm
 - Passkey Entry mode: insert passphrase
 - Out Of Band mode: use other channel to establish auth. key
- 128 bit random link key for encryption (at maximum)
 - Length negotiated by devices



Bluetooth LE/Smart (BT 4.x) (2010)

- For low-energy, storage/computation restricted devices
- Simplified protocol for link key establishment
 - LE pairing protocol establish long-term key (LTK)
 - Key transport instead of key agreement is used
 - One device generates LTK and transports during pairing
 - What are security implications?
- Support for out-of-band for pairing
 - E.g., NFC-based exchange of Temporary Key (TK)
- AES-CCM introduced (relevant for FIPS 140-2)
- Private device address
 - Public device address from encrypted (changing) private address
 - Eavesdropper will not learn public address, tracking

Bluetooth LE/Smart (BT 4.0)

- BT Secure Simple Pairing uses Diffie-Hellman
 - To prevent passive eavesdropping and forward secrecy
 - But asymmetric crypto is slow(er) + energy consuming
- Design decision for 4.0 no SSP at the time
 - BT 4.0 LE/Smart pairing is symmetric-cryptography based
 - Passive eavesdropping + delayed key compromise possible
- BT LE pairing with ECDH keys added in BT 4.2
 - Authenticated ECDH exchange of link key

Bluetooth – Tracking privacy

- Each BT device has unique 48-bit device address
 - BT 1.0 required mandatory transmission, later dropped
- Discoverable / non-discoverable mode
 - Once discoverable, device's address is trackable
 - Address space (48b, manufacturer) can be brute-forced
- BT 4.0 (BT LE) allows for private device address
 - Public device address (used in key establishment)
 broadcasted only in encrypted form
 - Eavesdropper cannot track target device based on MAC

Bluetooth security tools

- BlueSpam sends file via OBEX to active devices
- BlueHell http://sourceforge.net/projects/bluehell/
- Bluelog http://tools.kali.org/wireless-attacks/bluelog
 - Discover and log discoverable devices
- BlueMaho https://wiki.thc.org/BlueMaho
 - Monitor devices, test known attacks
- Bluepot <u>https://github.com/andrewmichaelsmith/bluepot/</u>
 - Bluetooth Honeypot

Bluetooth – (moral) summary

- One of early protocols intended for battery-powered "limited" devices (BT 1.x)
 - Cell phones that time, wireless headsets...
 - Vulnerabilities due to insecure defaults, proprietary crypto etc.
 - Typical for the period of its introduction (recall also WiFi's WEP...)
- More security features introduced (BT 2.x)
 - But also usability, adoption and intellectual property dispute issues
- Cooperation with other technologies, speed (BT 3.x)
 - Initial exchange and configuration, then faster WiFi transmissions
- Added focus on extra low energy devices (BT 4.x)
 - Secure by default, standardized crypto algorithms
 - Renewed interest and support, wider adoption



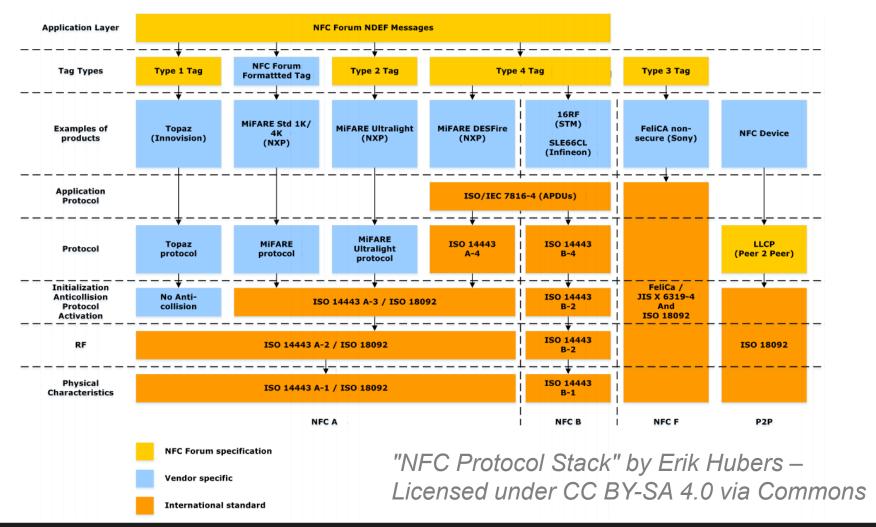
Wireless networks - Near Field Communication

NFC

Near Field Communication (NFC)

- Low-power, low-bandwidth communication
 - Initially for reader to tag communication
 - Possibility for tag emulation by device (=>device to device)
- Be aware of potential confusion of "NFC" term
 - 1. As general term (short distance communication)
 - 2. As NFC as specific implementation (NFC A, ISO18092)

NFC standards



Security goals of NFC

- 1. Physical presence proof
 - Only short distance communication possible
 - Locality of eavesdropping
- 2. Simplify key management for other protocols (OOB)
 - Uses physical presence proof
 - NFC → initial key → BT SSP → BT/WiFi transmission
 - NFC → IP, MAC, key → WiFi-Direct
- 3. Utilize secure hardware via reader
 - Physical tag, token, cryptographic smart card...
- 4. Turn mobile phone into security token
 - Card emulation

NFC communication modes

1. Reader/writer mode

- read (and/or write) NFC tags and stickers
- No security except physical presence bounding
- Usually only tag's/sticker's ID transmitted

2. P2P mode

- exchange data with other NFC peer
- used by Android Beam between two NFC-enabled phones

3. Card emulation

NFC device emulates tag/cryptographic smart card



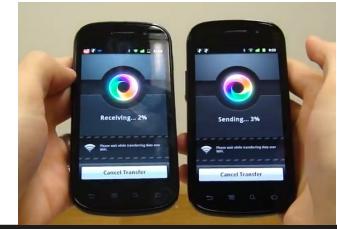
NFC mode: Card emulation

- NFC device emulates tag/cryptographic smart card
- 1. Card emulation mode
 - NFC device acts as NFC card
 - Emulated by separate chip in device secure element
 - Commands are relayed to real card
- 2. Host-based card emulation
 - Emulation without physical secure element
 - Phone provides functionality of smart card
 - Software "smart card"



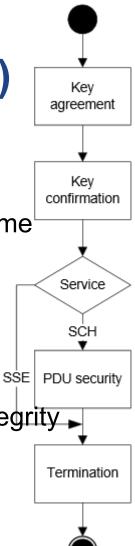
NFC as bootstrapping technology

- Out Of Band (OOB) exchange of initial secrets
 - Utilizes "physical" presence property of NFC
 - Simplifies initial key exchange
 - dependency on difficulty of eavesdropping/MitM
- Android Beam
 - Uses NFC to exchange 6-digits passcode for Bluetooth
- Samsung S-Beam
 - IP,MAC via NFC for WiFi-Direct
- •



NFC security (NFC-SEC, NFC-SEC-01)

- Shared Secret Service (SSE)
 - Results in confirmed shared key between devices
 - Based on Elliptic Curve Diffie-Hellman key exchange scheme^l (ECDH-192b)
 - Not authenticated (MiTM possible, but physical location)
- Secure Channel Service (SCH)
 - Results in link key for secure channel derived from SSE
 - Uses AES and AES-CRT for key derivation, encryption, integrity
- Application-level security possible
 - Use NFC to exchange keys for Bluetooth/WiFi
 - Implement custom protocol between devices (if needed)
- http://www.ecma-international.org/publications/files/ECMA-ST/ECMA-386.pdf
- http://www.ecma-international.org/publications/files/ECMA-ST/ECMA-385.pdf



NFC vs. Bluetooth

- NFC consumes significantly less energy
- NFC has shorter maximum distance
 - Active-passive mode, advantage of physical bounding
- NFC is compatible with existing standards/devices
 - Passive RFID
- Bluetooth LE moved more towards energy-efficiency
 - But still only active-active mode



Wireless networks – Moving towards more networking

ZIGBEE (IEEE 802.15.4)

ZigBee – characteristics

- Standardized as IEEE 802.15.4
 - ZigBee Alliance maintains current version
 - Niche between Bluetooth and WiFi
- Low cost, low power, mesh networking
 - Low power transmissions, smaller bitrate (250 kbit/s)
 - 10-100 meters (active-active communication mode)
 - Focus on sensors and control automation
- Various radio bands (2.4GHz), routing specifications
- Supports star, tree and mesh network topology
 - E.g., wireless sensor networks, up to 65000 nodes



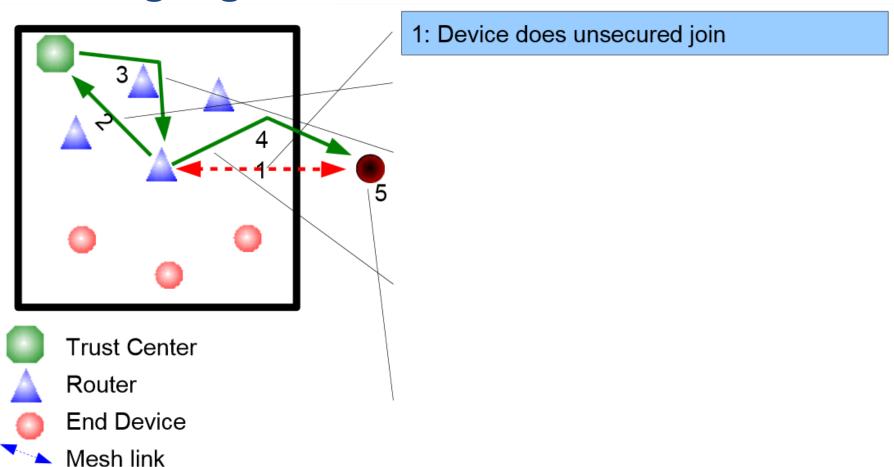
ZigBee network

- ZigBee Coordinator (ZC) / PAN coordinator
 - One coordinator per network
 - Responsible for establishment of network
 - Serve as repository for security keys
- ZigBee Router (ZR) / Coordinator
 - Pass data from one node to another (routing scheme)
 - Intermediate node in network
- ZigBee End Device (ZED) / Network device
 - Cheaper to produce, end (sensor) node
 - Cannot relay communication => can sleep => battery life

Joining ZigBee network

End device star link

APSME commands



Source: https://docs.zigbee.org/zigbee-docs/dcn/09-5378.pdf

ZigBee keys

- 1. Pre-installation of master keys
 - Network key (shared by all), Link key (between 2 devices)
- 2. Transport of link keys
 - Trust center (ZC) sends link key to both nodes
- 3. Certificate-based key establishment
 - Trust center (ZC) facilitate establishment, no keys send between device and ZC
 - Elliptic Curve MQV key agreement scheme

ZigBee cryptography

- Mostly based on symmetric cryptography
 - AES with 128b keys, master key, link key, network key(s)
 - Uses AES-CCM* mode for link layer encryption
 - encryption/integrity-only mode possible, MAC 4 bytes
- Certificate-based key establishment
 - Elliptic Curve MQV key agreement scheme
 - Requires certification authority



SUMMARY

Comparison: BT/NFC/ZigBee

- BT initially not for low-energy, but adapted (BT 4.x)
- NFC uses active-passive mode (locality)
- Pre-distributed keys vs. user interaction vs. locality
- ZigBee towards mesh networks
- Bluetooth LE also in direction of mesh networks

(Next lecture will focus more on WSNs)

Similarity between protocols (security)

- Easy eavesdropping
- Usage of proprietary (weak) ciphers (at begging)
- Incorrect implementations of (complicated) standard
- Reuse of key stream (never need 2²⁰ packets)
- Problem of initial pairing (how to authenticate?)
- Brute-forcing usable/memorable/short PINs
- Problem of device tracking (unique device ID)
- Security generally getting better over time