PV204 Security technologies

Hardware Security Modules (HSM), PKCS#11

Petr Švenda <u>svenda@fi.muni.cz</u> Faculty of Informatics, Masaryk University



Centre for Research on Cryptography and Security

CROCS

Team projects

Please refer to PV204_Projects_2016.ppt

Homework 2 – typical issues

- Missing protection of OwnerPIN.update() method [major]
 - If not protected, an attacker can set own PIN value and use signature functionality after
- New keypair is generated for every signature call [major]
 - Does not make sense in most scenarios (changing key)
 - Makes signature method very slow
- Missing public key export [medium]
 - Not possible to verify created signature
- Unused code was not removed [medium]
 - Requirement, unclear if you understand what is relevant to keep
- System.out.print() called [minor]
 - Will not compile&convert for real cards
- Signature.getInstance() called for every signature [minor]
 - Slow, possibility to exhaust memory (if no Garbage Collection)

Overview

- Usage scenarios for HSMs
- Available hardware, security certifications
- Available security APIs (PKCS#11...)
- Known API-level attacks

CRତCS

Motivation usage scenarios

- Protection against trusted insiders
 bank PIN processor
- Device with high impact of compromise
 Private key of root certification authority
- Device in untrusted environment (ATM, PoS)
- DRM application (paid satellite TV)
- Smart grids (privacy of users)
- Intelligent transport systems...

Hardware Security Module

HARDWARE SECURITY MODULE

| PV204: Hardware Security Modules

Hardware Security Module - definition

- HSM is trusted hardware element
 - Contains own physical and logical protection
 - May provide increased performance (compared to CPU)
- Attached to or put inside PC/server/network box
- Provides in-device:
 - Secure generation (and entry)
 - Secure storage (and backup)
 - Secure use (cryptographic algorithms)
- Should never export sensitive data in plaintext
 - Especially keys

CROCS

Many HSM forms possible

- Stand-alone Ethernet boxes (1U/2U)
- PCI cards
- Serial/USB tokens
- SmartCards, TPMs...
- Note: we will focus on more powerful devices (smart cards already covered)

https://www.thales-esecurity.com/products-and-services/products-and-services/hardware-security-modules







Hardware Security Module - specification

- Common functions
 - Generate functions (generate new key)
 - Load functions (import key, plain/wrapped by other key)
 - Use key functions (various cryptographic algorithms)
 - Export key functions (wrapping)
 - Access control functions (public, login user, login admin)
 - Destroy secrets functions
- Possibility to write custom "plugins"
 - Custom code running inside HSM
 - (usually invalidates certification)

CRତCS

Hardware Security Module - protection

- Protections against physical attacks (tamper)
 Invasive, semi-invasive and non-invasive attacks
- Protection against logical attacks
 API-level attacks, Fuzzing...
- Preventive measures
 - Statistical testing of random number generator
 - Self-testing of cryptographic engines (encrypt twice, KAT)
 - Firmware integrity checks
 - Periodic reset of device (e.g., every 24 hour)

— ...


CRତCS

HSM – tamper security

- Protection epoxy
- Wiring mesh
- Temperature sensors
- Light sensors
- Variations in power supply
- Erasure of memory (write 0/random)
 - After tamper detection to mitigate data remanence







HSM – logical security

- Access control with limited/delayed tries
 - < 1:1000 000 probability of random guess of password</p>
 - < 1:100 000 probability of unauthorized access in one minute</p>
- Integrity and authentication of firmware update
 Signed updates
- Logical separation of multiple users (memory)
 - Additional protection logic for separate memory regions
- Audit trails

. . .

CERTIFICATIONS

| PV204: Hardware Security Modules

CRତCS

Certifications: NIST FIPS 140-2

- Requirements on hardware and software components of security modules to be used by US government
 - Verified under Cryptographic Module Validation Program (CMVP)
 - Testing against a defined cryptographic module, provides a suite of conformance tests to required security level
 - List of validated devices <u>http://csrc.nist.gov/groups/STM/cmvp/validation.html</u>
- Common levels for HSMs
 - NIST FIPS 140-2 Level 1+2 basic levels, tamper evidence (broken shell, epoxy), role-based authentication (user/admin))
 - NIST FIPS 140-2 Level 3 addition of physical tamper-resistance, identity-based authentication, separation of interfaces with different sensitivity

Certifications: NIST FIPS 140-2 (cont.)

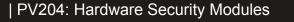
- Common levels for HSMs (cont.)
 - NIST FIPS 140-2 Level 4 + additional physical security requirements, environmental attacks
 - <u>http://csrc.nist.gov/publications/fips/fips140-2/fips1402.pdf</u>
 - Only very few devices certified to FIPS 140-2 Level 4
- NIST FIPS 140-3 (2013, but still draft)
 - Additional focus on software security and non-invasive attacks


NIST FIPS 140-2 and RNG

- Truly random number generators (TRNG)
 No approved FIPS 140-2 TRNG
- Pseudorandom number generators
 ANSI X9.31 Appendix A.2.4, 3DES/AES-based
- FIPS 140-2 requires testing of RNG
 - Known-answer-tests (KAT), Diehard battery

"Random" FIPS 140-2 example

- EXP9000 Hardware Security Module (07/2011)
 - <u>http://csrc.nist.gov/groups/STM/cmvp/op_ments/1/</u> 1/140sp/140sp1577.pdf
 - FIPS140-2, security level 3
 - Approved algorithms
 - Non approved algorithms
 - Roles and authentication
 - Critical Security Parameters (CSP)
 - Physical security mechanisms





CRତCS

Certifications: Common Criteria EAL 4-5+

- CC does not directly measure the security of the system/device itself
 - only states level on which the system/device was tested
 - and against what Security Target
- To achieve particular level, system must meet assurance requirements
 - Documentation, design analysis, functional/penetration testing
- CC certifies that system followed certain rules when implementing target goals
 - Broader than FIPS 140-2

Certifications: Common Criteria (cont.)

- Common levels for HSMs
 - EAL4: Methodically Designed, Tested and Reviewed
 - EAL5: Semi-formally Designed and Tested
- Protection profiles
 - Specifies generic security evaluation criteria to substantiate vendors' claims (more technical)
 - Crypto Module Protection Profile
 - <u>https://www.bsi.bund.de/cae/servlet/contentblob/480256/p</u> <u>ublicationFile/29291/pp0045b_pdf.pdf</u>
- + means "augmented" version (current version + additional requirements, e.g., EAL4+)

CRତCS

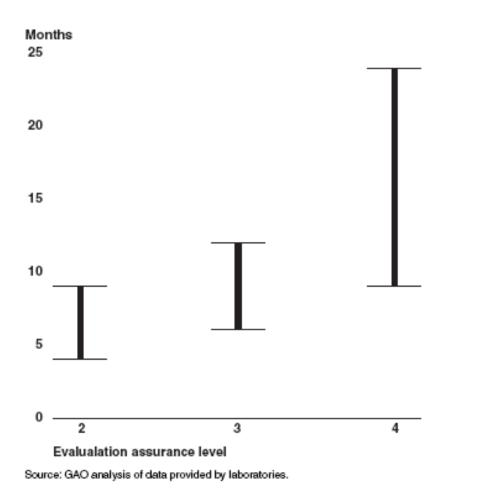
Certifications: PCI HSM version 1,2

- PCI HSM v1 (2009), v2 (2012)
 - <u>https://www.pcisecuritystandards.org/security_standards/documents.php</u>
- Focused on area of payment transactions
 - Payment terminals, backend HSMs...
 - Payment transaction processing
 - Cardholder authentication
 - Card issues procedure
- Set of logical and physical requirements relevant to payment industry
 - Closer to NIST FIPS 140-2 then to CC (more concrete requirements)

Cost of certification

- Certification is usually done by commercial "independent" laboratories
 - Laboratories are certified by governing body
 - Quality and price differ
 - Usually payed for by device manufacturer
- Certification pre-study
 - Verify if product is ready for certification
- Full certification
 - Checklist if all required procedures were followed

Cost of CC EAL (US GAO, 2006)



| PV204: Hardware Security Modules

Be aware what is actually certified

- Certified != secure
 - Satisfies defined criteria, producer claims are verified to be valid
- Usually certified bundle of hardware and software
 - Concrete underlying hardware
 - Concrete version of firmware, OS and pre-loaded application
- Certification usually invalidated when:
 - New hardware revision used (less common)
 - New version of firmware, OS, application (common)
 - Any customization, e.g., user firmware module (very common)
- Pragmatic result
 - I'm using product that was certified at some point in time

How is certified product used?

- Trade-off between security functionality and required data centre operations
- Certification FIPS 140-2
 - users usually turn FIPS mode off (want use additional functionality)
- "Almost" FIPS 140-2 mode
 - Everything FIPS except what user added (custom module)

HSM PERFORMANCE

| PV204: Hardware Security Modules

HSM – performance I.

Limited independent public information available
 – Claim: "up to 9000 RSA-1024b operations / second"

• But...

- Real operations are not just raw crypto (formatting of messages...)
- Longer key length may be needed (RSA-2048b)
- Internal vs. external speed (data in/out excluded)
- Measurements in "optimal" situations (single preprepared key, large data blocks...)

HSM – performance II.

- F. Demaertelaere (2010)
 - <u>https://handouts.secappdev.org/handouts/2010/Filip%20Demaertel</u> <u>aere/HSM.pdf</u>
- RSA 1024 bit private key operation: 100 7000 ops/sec
- ECC 160 bit ECDSA signatures: 250 2500 ops/sec
- 3DES: 2 8 Mbytes/sec
- AES: 6 40 Mbytes/sec (256 bit key)
- No significant breakthrough in technology since 2010
- Higher throughput achieved by multiple HSMs

HSM - load balancing, failover

- HSMs often used in business critical scenarios
 - Authorization of payment transaction
 - TLS accelerator for internet banking

— ...

- Redundancy and load-balancing required
- Single HSM is not enough
 - At least two in production for failover
 - At least one or two for development and test

Hardware Security Module

STEPS OF CRYPTO OPERATION

| PV204: Hardware Security Modules

CRତCS

Steps of cryptographic operation

- I. Transfer input data
- 2. Transfer wrapped key in
 - B. Initialize unwrap engine
- 4. Unwrap data/key (decrypt/verify)
 - 5. Initialize key object with key value
- 6. Initialize cryptographic engine with key
 - . Start, execute and finalize crypto operation
 - B. Initialize wrap engine
- 9. Wrap data/key (encrypt/sign)
- 10. Erase key(s)/engine(s
 - 11. Transfer output data
 - 12. Transfer wrapped key out

PV204: Hardware Security Modules



S1: One user, few keys

- No sharing, all engines fully prepared
 - 1. Transfer input data



7. Start, execute and finalize crypto operation

11. Transfer output data

www.....uni.cz/crocs

S2: One user, many keys

- No sharing, frequent crypto context change
 - 1. Transfer input data
 - 2. Transfer wrapped key in
 - 4. Unwrap data/key (decrypt/verify)
 - 5. Initialize key object with key value
 - 6. Initialize cryptographic engine with key
 - 7. Start, execute and finalize crypto operation
 - 9. Wrap data/key (encrypt/sign)
 10. Erase key(s)/engine(s)
 11. Transfer output data
 12. Transfer wrapped key out

S3: Few users, few keys

- Device is shared \rightarrow isolation of users
 - 1. Transfer input data



5. Initialize cryptographic engine with key 7. Start, execute and finalize crypto operation

www....uni.cz/crocs

10. Erase key(s)/engine(s) 11. Transfer output data

S4:Few users, many keys

- Limited sharing, frequent crypto context change
 - 1. Transfer input data
 - 2. Transfer wrapped key in
 - 4. Unwrap data/key (decrypt/verify)
 - 5. Initialize key object with key value
 - 6. Initialize cryptographic engine with key
 - 7. Start, execute and finalize crypto operation
 - 9. Wrap data/key (encrypt/sign)
 10. Erase key(s)/engine(s)
 11. Transfer output data
 12. Transfer wrapped key out

CROCS

P

S5: Many users, many keys

- High sharing, frequent crypto context change
 - 1. Transfer input data
 - 2. Transfer wrapped key in
 - 🍞 3. Initialize unwrap engine
 - 4. Unwrap data/key (decrypt/verify)
 - 5. Initialize key object with key value
 - 6. Initialize cryptographic engine with key
 - 7. Start, execute and finalize crypto operation
 - 8. Initialize wrap engine
 - 9. Wrap data/key (encrypt/sign)
 - 10. Erase key(s)/engine(s)
 - 11. Transfer output data
 - 12. Transfer wrapped key out

HSM IN CLOUD

| PV204: Hardware Security Modules

Security topics in cloud environment

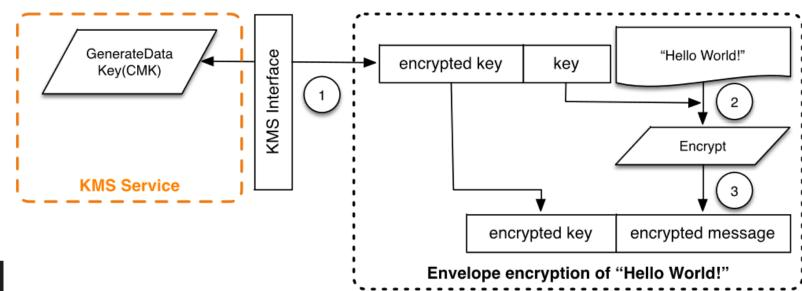
- 1. Move of legacy application into cloud
 - Previously used locally connected HSMs
- 2. Protection of messages exchanged between multiple cloud-based applications
 - Key exchange of used key without pre-distribution?
- 3. Volume encryption in cloud
 - Encrypted block mounted after application request (e.g., Amazon's Elastic Block Storage)
- 4. Encrypted databases
 - Block encryption of database storage, encryption of rows/cells
- 5. Cryptography as a Service
 - Not only key management, also other cryptographic functionality

Use case: AWS Key Management Service

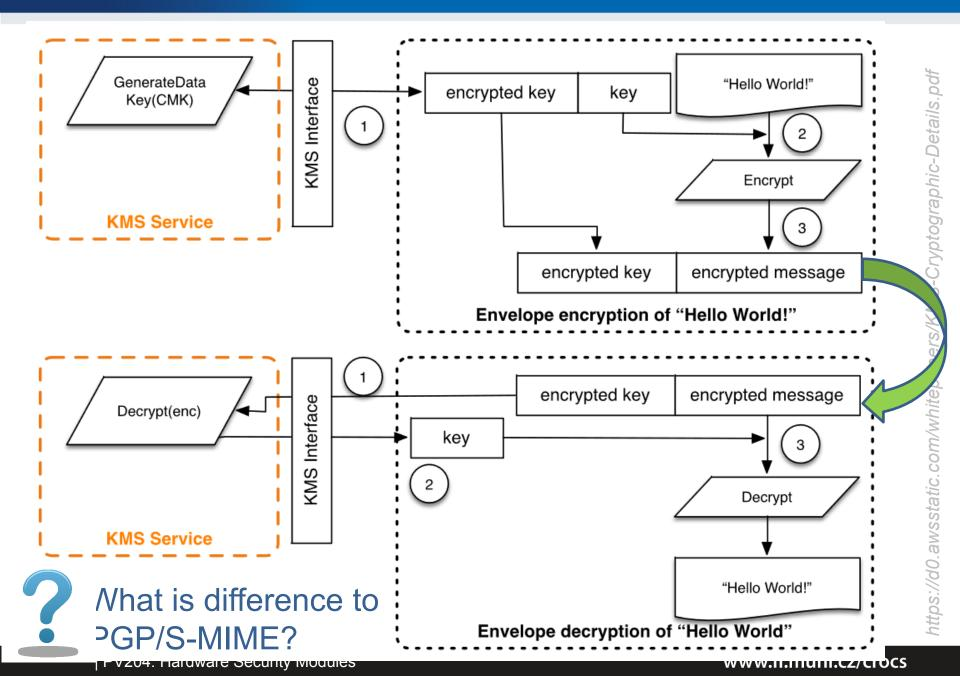
- AWS Key Management Service Cryptographic Details, M. Campagna (2015)
 - <u>https://d0.awsstatic.com/whitepapers/KMS-Cryptographic-</u> <u>Details.pdf</u>
- Centralized key management
 - Used by cloud-based applications
 - Used by any client application
 - Replication of wrapping keys into HSMs in different datacenters

Usage scenario: envelope encryption

- Protected message exchange between multiple (cloudbased) application
 - 1. Random key generated in one application
 - 2. Key protected (wrap) using trusted element (HSM)
 - 3. Wrapped key appended to message
 - 4. Key unwrapped in second application (via HSM)



CROCS



Who is trusted?

- KMS Service to wrap envelope keys properly
- KMS Service not to leak wrapping key
- Cloud operator not to read unwrapped keys from memory

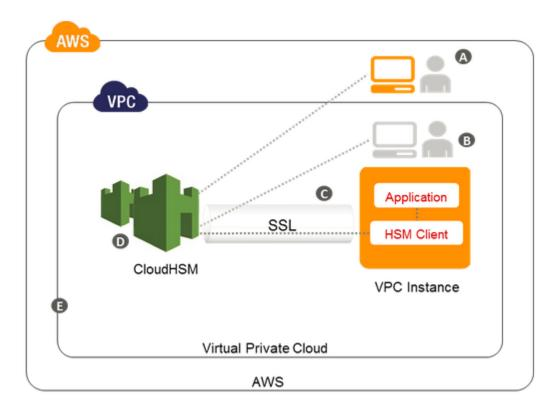
Use case: Amazon AWS CloudHSM

- Amazon's AWS CloudHSM
 - Based on SafeNet's Luna HSM
 - Only few users can share one HSM
 - => High initial cost (~\$5000 + \$1.88 per hour)
- Note: significantly different service from AWS KMS
 - "Whole" HSM is available to single user/application, not only key (un)wrapping functionality
 - Suitable for legacy apps, compliancy requirements

CROCS

Use case: Amazon AWS CloudHSM

- AWS manages the HSM appliance but does not have access to your keys
- You control and manage your own keys
- Application performance improves (due to close proximity with AWS workloads)
- Secure key storage in tamperresistant hardware available in multiple regions and AZs
- CloudHSMs are in your VPC and isolated from other AWS networks



CRYPTOGRAPHY AS A SERVICE

| PV204: Hardware Security Modules

www.fi.muni.cz/crocs



Offloading s

WS API: JSON

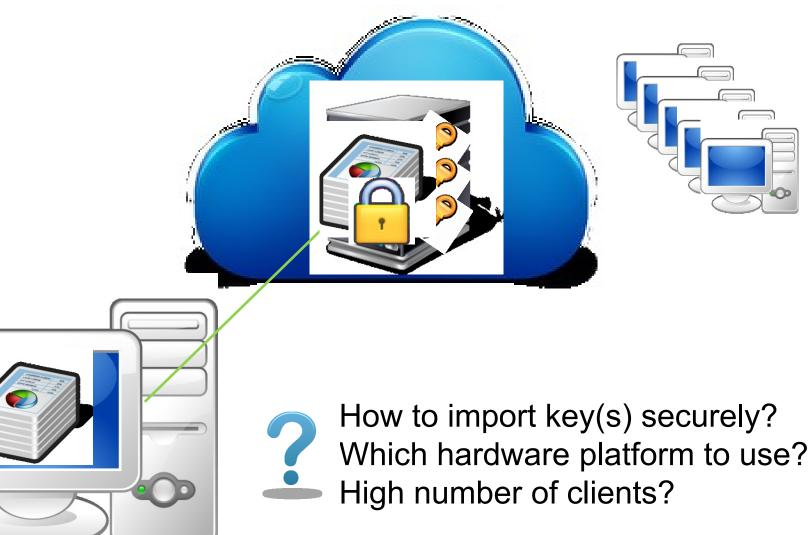


www.fi.muni.cz/crocs

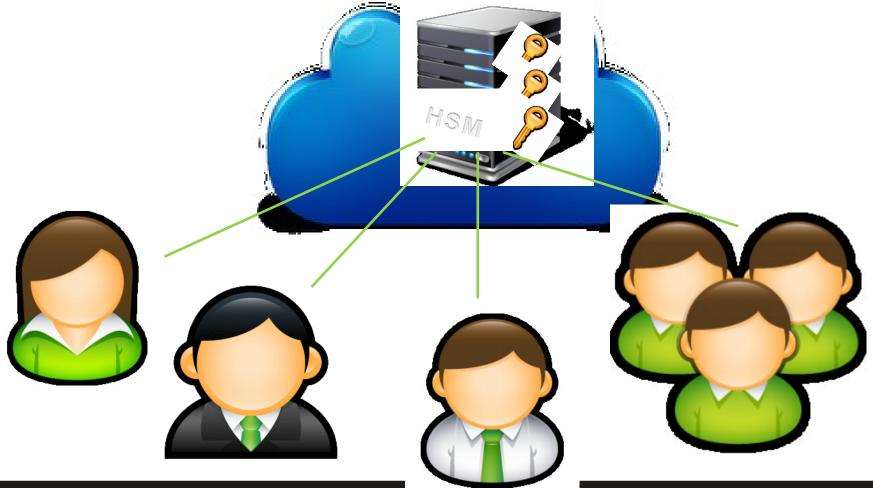
| PV204: Hardware Security Modules

CROCS

... into secured environment



Cryptography as a Service (CaaS)



| PV204: Hardware Security Modules

www.fi.muni.cz/crocs



Requirements – client view

- Untrusted CaaS provider (handling secrets)
- Secure import of app's secrets enrollment
- Client<->CaaS communication security
 - Confidentiality/integrity of input and output data
 - Authentication of input/output requests
- Key use control
 - Use constraints e.g., number of allowed ops
- Easy recovery from client-side compromise



Requirements – CaaS provider view

- Massive scalability
 - W.r.t. users, keys, transactions...
- Low latency of responses
- Robust audit trail of key usage
- Tolerance and recovery from failures
 hardware/software failures
- Easy to use API
 - also easy to use securely

CaaS - implementation issues

- Software-only CaaS more vulnerable to attacks
- Classic HSMs are not build for high-level of sharing
 - Performance degradation due to frequent context exchange
 - Logical separation only to few entities (16-32)
 - Physical separation on device-level
- If interested, read more at
 - Architecture Considerations for Massively Parallel Hardware Security Platform, D. Cvrcek, P. Svenda (2015) <u>http://crcs.cz/papers/space2015</u>

Hardware Security Module

HSM SECURITY API

| PV204: Hardware Security Modules

www.fi.muni.cz/crocs

Application Programming Interfaces (API)

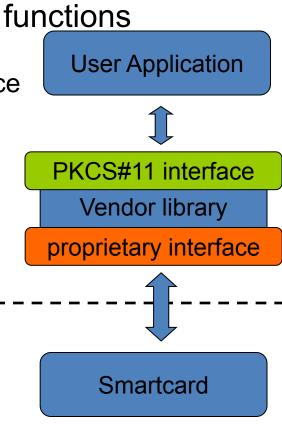
- 1. Proprietary API (legacy or custom functions)
- Standardized API but proprietary library required (PKCS#11)
- 3. Cryptographic service providers plugin into standardized API (CNG, CSP...)
- 4. Standardized API no proprietary component (PIV, EMV CAP...)

PKCS#11, (PKCS#15), ISO/IEC 7816-15

- Standards for API of cryptographic tokens
- PKCS#11
 - <u>http://www.rsa.com/rsalabs/node.asp?id=2133</u>
 - software library on PC, rather low level functions
 - widely used, TrueCrypt, Mozilla FF/TB, OpenSSL,
 OpenVPN...
- PKCS#15
 - <u>http://www.rsa.com/rsalabs/node.asp?id=2141</u>
 - both hardware and software-only tokens, identity cards...
 - superseded by ISO/IEC 7816-15 standard

PKCS#11

- Standardized interface of security-related functions
 - vendor-specific library in OS, often paid
 - communication library->card proprietary interface
- Functionality cover
 - slot and token management
 - session management
 - management of objects in smartcard memory
 - encryption/decryption functions
 - message digest
 - creation/verification of digital signature
 - random number generation
 - PIN management
- Secure channel not possible!
 - developer can control only App→PKCS#11 lib



PKCS#11 library

- API defined in PKCS#11 specification
 - <u>http://www.rsa.com/rsalabs/node.asp?id=2133</u>
 - functions with prefix 'C_' (e.g., C_EncryptFinal())
 - header files pkcs11.h and pkcs11_ft.h
- Usually in the form of dynamically linked library
 - cryptoki.dll, opensc-pkcs11.dll, dkck232.dll...
 - different filenames, same API functions (PKCS#11)
- Virtual token with storage in file possible
 - suitable for easy testing (no need for hardware reader)
 - Mozilla NSS, SoftHSM...

Play with HSM (without HSM ⁽²⁾)

SoftHSM



- Software-only HSM
- Open-source implementation of cryptographic store
- Botan library for cryptographic operations
- https://www.opendnssec.org/softhsm/
- <u>https://github.com/disig/SoftHSM2-for-Windows</u>
- Utimaco HSM simulator
 - <u>https://hsm.utimaco.com/download/</u>
 - Simulator of physical HSM (with PKCS#11 and other interfaces)

PKCS#11: Function prototypes

- GetProcAddress() returns untyped function pointer
- We need to cast this function pointer to known function type
- Function types for PKCS#11 are in pkcs11_ft.h

typedef CK_RV CK_ENTRY (*FT_C_Encrypt)(CK_SESSION_HANDLE hSession, CK_BYTE_PTR pData, CK_ULONG ulDataLen, CK_BYTE_PTR pEncryptedData, CK_ULONG_PTR pulEncryptedDataLen

PKCS#11: role model

- Functions for token initialization
 - outside scope of the specification
 - usually implemented (proprietary function call), but erase all data on token
- Public part of token
 - data accessible without login by PIN
- Private part of token
 - data visible/accessible only when PIN is entered

PKCS#11: Load and init library

```
int LoadAndInitLibrary(const char* path, HINSTANCE* phLib) {
  CK RV status = CKR OK;
  FT C Initialize fInitialize = NULL;
    if (phLib) {
     if ((*phLib = LoadLibrary(path)) != NULL) {
        // INITIALIZE LIBRARY
        fInitialize = NULL;
        if ((fInitialize = (FT C Initialize) GetProcAddress(*phLib, "C Initialize")) != NULL) {
          (fInitialize)(NULL);
        }
        else status = GetLastError();
     else status = GetLastError();
   }
  else status = -1;
  return status;
}
```

PKCS#11: Finalize and unload library

```
int FinalizeAndCloseLibrary(HINSTANCE hLib) {
  CK RV status = CKR OK;
  FT_C_Finalize fFinalize;
    if (hLib != NULL) {
     // UNINITIALIZE LIBRARY
     fFinalize = NULL;
     if ((fFinalize = (FT_C_Finalize) GetProcAddress(hLib, "C_Finalize")) != NULL) {
        (fFinalize)(NULL);
     }
     FreeLibrary(hLib);
  }
  else status = -1;
  return status;
}
```

www.fi.muni.cz/crocs

PKCS#11: List tokens in system

- Slots in system are equivalent to readers
 - C_GetSlotList
 - C_GetSlotInfo
- Slot can be empty or with inserted token
 - C_GetTokenInfo

PKCS#11: Connect to token

- When slot with token is found
 - C_OpenSession
 - public session is opened
- Switch to private session by inserting PIN
 - C_Login
 - C_Logout
- C_CloseAllSessions

CROCS

PKCS#11: arguments lists

- Most of the PKCS#11 functions accept parameters as CK_ATTRIBUTE[] array
- Every value is encoded in single CK_ATTRIBUTE
 - CK_ATTRIBUTE_TYPE type
 - CK_VOID_PTR pValue
 - CK_ULONG ulValueLen

CK_CHAR label_public[] = {"Test1_public"}; //label of data object CK_CHAR data_public[] = {"PV204 Public"}; CK_ATTRIBUTE dataTemplate_public[] = { {CKA_CLASS, &dataClass, sizeof(dataClass)}, {CKA_TOKEN, &ptrue, sizeof(ptrue)}, {CKA_LABEL, label_public, sizeof(label_public)}, {CKA_VALUE, (CK_VOID_PTR) data_public, sizeof(data_public)}, {CKA_PRIVATE, &pfalse, sizeof(pfalse)} // is NOT private object }; BYTE numAttributes_public = 5; C_CreateObject(hSession, dataTemplate_public, numAttributes_public, &hObject); PV204: Hardware Security Modules

PKCS#11: Store/search/get data

- Data created in public/private part of the token
 - CKA_PRIVATE attribute
 - C_CreateObject()
- User must be logged when creating/read private objects
- You must find target object
 - attribute template, must be logged when searching private objects
 - C_FindObjectsInit()
 - C_FindObjects()
 - C_FindObjectsFinal()
- Read data from object
 - C_GetAttributeValue()

PKCS#11: Cryptographic functionality

- C_GetMechanismList to obtain supported cryptographic mechanisms (algorithms)
- Many possible mechanisms defined (pkcs11t.h)
 CK_MECHANISM_TYPE, not all supported
 - (compare to JavaCard API)
- C_Encrypt, C_Decrypt, C_Digest, C_Sign, C_Verify, C_VerifyRecover, C_GenerateKey,
 C_GenerateKeyPair, C_WrapKey, C_UnwrapKey,
 C_DeriveKey, C_SeedRandom,
 C_GenerateRandom...

PKCS#11 - conclusions

- Wide support in existing applications
- Low-level API
- Difficult to start with
- Requires proprietary library by token manufacturer
- Complex standard with vague specification => security problems
 - Hard to implement properly

Microsoft CNG

- Cryptography API: Next Generation
- Long-term replacement for CryptoAPI
 - <u>http://msdn.microsoft.com/en-</u> <u>us/library/windows/desktop/aa376210%28v=vs.85%29.aspx</u>
- CNG API
 - Cryptographic Primitives
 - Key Storage and Retrieval
 - Key Import and Export
 - Data Protection API: Next Generation (CNG DPAPI)

Cryptographic Service Providers (CSP)

- Generic framework with API for providers of cryptographic functionality
 - E.g., implementation of RSA
 - Different underlying storage (software vs. hardware-based)
- Allows for runtime selection
 - Connect to target provider (usually identification string)
 - E.g., "Microsoft Base Cryptographic Provider v1.0"
- Microsoft CSPs
 - <u>http://msdn.microsoft.com/en-</u> us/library/windows/desktop/aa386983%28v=vs.85%29.aspx
- Java CSPs (JCE)

Chip Authentication Program (CAP)

- Usage of chip-based banking card for additional operations
- Designed for backward compatibility
 - existing cards can be used
 - Separate on-card applet is preferred, but not required
- Designed by MasterCard as EMV-CAP
 - <u>https://en.wikipedia.org/wiki/Chip_Authentication_Program</u>
 - Adopted by Visa as Dynamic Passcode Authentication (DPA)
- Hardware CAP readers available
- Python software implementation
 - <u>http://sites.uclouvain.be/EMV-CAP/Application/</u>

CAP – supported commands

- Supported operations
 - Code/identify
 - Response
 - Sign
- Variants:
 - Mode 1: amount included in computed cryptogram
 - Mode 2: no amount, used for logging into system
 - Mode 2 + TDS
 - With transaction data signing
 - Multiple data fields of the transaction

Custom API pro/cons

- Is design of own API better idea?
- Pros:
 - derive api in line with use
 - focused api, no overhead
 - highly efficient implementation

Cons:

- security holes by design
- high effort
- lost certification

ATTACKS AGAINST API

| PV204: Hardware Security Modules

www.fi.muni.cz/crocs

Attacks against PKCS#11

- Lack of policy for function calls
 - functions are too "low-level"
 - sensitive objects can be manipulated directly
- Key binding attack (C_WrapKey)
 - target key with double length is exported from SC
 - encrypted by unknown master key
 - attacker divide key into two parts and import them as wrapped key for ECB mode
 - perform brute-force search on each half separately
- Missing authentication of wrapped key
 - attacker can create its own wrapping key
 - and ask for export of unknown key under his own wrapping key
- Export of longer keys under shorter, ...

RSA padding oracle attack

- Allows to recover content of encrypted message even when key is unknown
- Based on 1 bit leakage from correct/incorrect padding
 Error status returned by device
- (cycle) mess with encrypted message, send to card, inspect error
- 30 minutes with HSM, hours/days with smart card
- See more at
 - <u>http://secgroup.dais.unive.it/wp-content/uploads/2012/11/Practical-</u> <u>Padding-Oracle-Attacks-on-RSA.html</u>

Tookan tool

- Formal verification with real device model
 - probe PKCS#11 token with multiple function calls
 - automatically create formal model for token
 - run model checker and find attack
 - try to execute attack against real token
- <u>http://secgroup.dais.unive.it/projects/tookan/</u>



Conclusions

- Hardware Security Module is device build for security and performance of cryptographic operations
- Security certifications (but be aware of limits)
- Initially mostly for banking sector
 Now more widespread (TLS, key management..)
- Diverse APIs, potential logical attacks

CROCS

www.fi.muni.cz/crocs