### **PV204 Security technologies**

#### Hardware Security Modules (HSM), crypto in cloud

#### **Petr Švenda** Svenda@fi.muni.cz S@rngsec Centre for Research on Cryptography and Security, Masaryk University

**CR··CS** 

Centre for Research on Cryptography and Security

Please comment on slides with anything unclear, incorrect or suggestions for improvement <a href="https://drive.google.com/file/d/1fYCLrz6cZmJVUYpY0EwYaV0vaUHW8p6N/view?usp=sharing">https://drive.google.com/file/d/1fYCLrz6cZmJVUYpY0EwYaV0vaUHW8p6N/view?usp=sharing</a>

www.fi.muni.cz/crocs

□ Top questions (1) ~



P PetrS

Is my password brute-force-able if consists of 9 printable characters?

Join at slido.com #pv204\_2021 Place/upvote questions in slido while listening to lecture video
We will together discuss these during every week lecture Q&A (every Monday, 17-18:00)

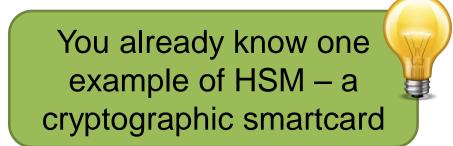
Hardware Security Module

# HARDWARE SECURITY MODULE

https://crocs.fi.muni.cz @CRoCS\_MUNI

### Hardware Security Module - definition

- HSM is trusted hardware element
  - Contains own physical and logical protection
  - May provide increased performance (compared to CPU)
- Attached to or put inside PC/server/network box
- Provides in-device:
  - Secure key generation (and entry)
  - Secure storage (and backup)
  - Secure use (cryptographic algorithms)
- Should never export sensitive data in plaintext
  - Especially keys = Critical Security Parameters (CSP)



### **Smart cards**



- Price: \$3-30
- 2-5 RSA/ECC signs/sec
- USB/serial connection
- Mostly disconnected
- No battery
- 3KB RAM, 100KB flash
- Limited algs. support

• \$100-\$10000

**HSMs** 

- 100-10000 RSA/ECC signs/sec
- UTP/PCI connected
- Always connected
- Own battery (time...)
- MBs-GBs, SSD
- Wide range of algorithms
- Rich API + management
  - Common applications
- Trusted input interface (smartcard reader)

### **Typical use-cases for HSMs**

- Payment industry (PIN and transaction verification)
- TLS accelerator (server's private key)
- Certification authority (protection of CA private key)
- Key management (distribution, derivation)
- Software signing
- Custom uses (DRM...)
- Vendors market is now consolidating

   <u>IBM</u>, <u>nCipher</u>, Thales, <u>Safenet</u>, <u>Gemalte</u>, Utimaco...







https://crocs.fi.muni.cz @CRoCS\_MUNI

### Many HSM forms possible

- Stand-alone Ethernet boxes (1U/2U)
- PCI cards
- Serial/USB tokens
- SmartCards, TPMs...
- Note: we will focus on more powerful devices (smart cards already covered)







https://www.thales-esecurity.com/products-and-services/products-and-services/hardware-security-modules

#### https://crocs.fi.muni.cz @CRoCS\_MUNI

### **Hardware Security Module - specification**

- Common functions
  - Generate functions (generate new key)
  - Load functions (import key, plain/wrapped by other key)
  - Use key functions (various cryptographic algorithms)
  - Export key functions (wrapping)
  - Access control functions (public, login user, login admin)
  - Destroy secrets functions
- Possibility to write custom "plugins"
  - Custom code running inside HSM
  - (usually invalidates certification)

### **Hardware Security Module - protection**

- Protections against physical attacks (tamper)
  - Invasive, semi-invasive and non-invasive attacks
- Protection against logical attacks
  - API-level attacks, Fuzzing...
- Preventive measures
  - Statistical testing of random number generator
  - Self-testing of cryptographic engines (encrypt twice, KAT)
  - Firmware integrity checks
  - Periodic reset of device (e.g., every 24 hour)


### HSM – tamper security

- Protection epoxy
- Wiring mesh
- Temperature sensors
- Light sensors
- Variations (glitches) in power supply
- Erasure of memory (write 0/random)
  - After tamper detection to mitigate data remanence

Which one is tamper resistance,

evidence, detection and/or reaction?

#### https://crocs.fi.muni.cz @CRoCS\_MUNI





### HSM – logical security

- Access control with limited/delayed tries
  - < 1:1000 000 probability of random guess of password
  - < 1:100 000 probability of unauthorized access in one minute</p>
- Integrity and authentication of firmware update
  - Signed firmware updates
- Logical separation of multiple users (memory)
  - Additional protection logic for separate memory regions
- Audit trails



# Common Criteria

# CERTIFICATIONS

## **Common Criteria certification primer**

CROCS

- Product vendor make some claims about Target of Evaluation (ToE, product or parts of it)
  - Security functional components (SFRs) security functions provided by the ToE (product)
  - Security assurance components (SARs) measures taken during the ToE lifetime
  - Implementation-dependent statement of security needs written in Security Target (ST) document
- Claims about product (ST) can be constructed from:
  - 1. Individual SFRs, SARs as mandated by the targeted Evaluation Assurance Level (EAL)
  - 2. Taken from an approved Protection Profile ("template" for ST, now significantly preferred option)

Product Non-certified functionality	Protection Profile	350 No Protection Profile Protection Profile
TOE	for HSMs	300 - set 250 - set 200 -
Conforms to PP for HSMs	SARs Aloc FLB 4	50-
	ALC_FLR.1 Systematic Flaw Remediation ATE_COV.2 _vidence of coverage ATE_FUN.1 _functional Testing 	$\int_{0}^{50} \frac{1}{9^{5^{5}} e^{9^{5}} e^{9^{5}$

### **Common Criteria certification primer**

- Evaluation Assurance Level (EAL) corresponds to extend of scrutiny
  - EAL1-7, augmented particular EAL also mandates minimal SAR levels
  - Certificates mutually recognized up to EAL 2, up to EAL 4 inside EU
    - Common Criteria Recognition Arrangement (CCRA)
- Claims validated by accredited laboratories/evaluation facilities
  - If successful, product certificate is given and published
    - by Certificate Authorizing Members (e.g., French ANSSI, German BSI)
    - validity period typically 3 or 6 years
  - Maintenance Report(s) smaller changes which doesn't require full recertification, or just continuation
    - submitted by vendor, again validated by lab
  - Labs comply with ISO/IEC 17025, national cert. bodies approved against ISO/IEC 17065

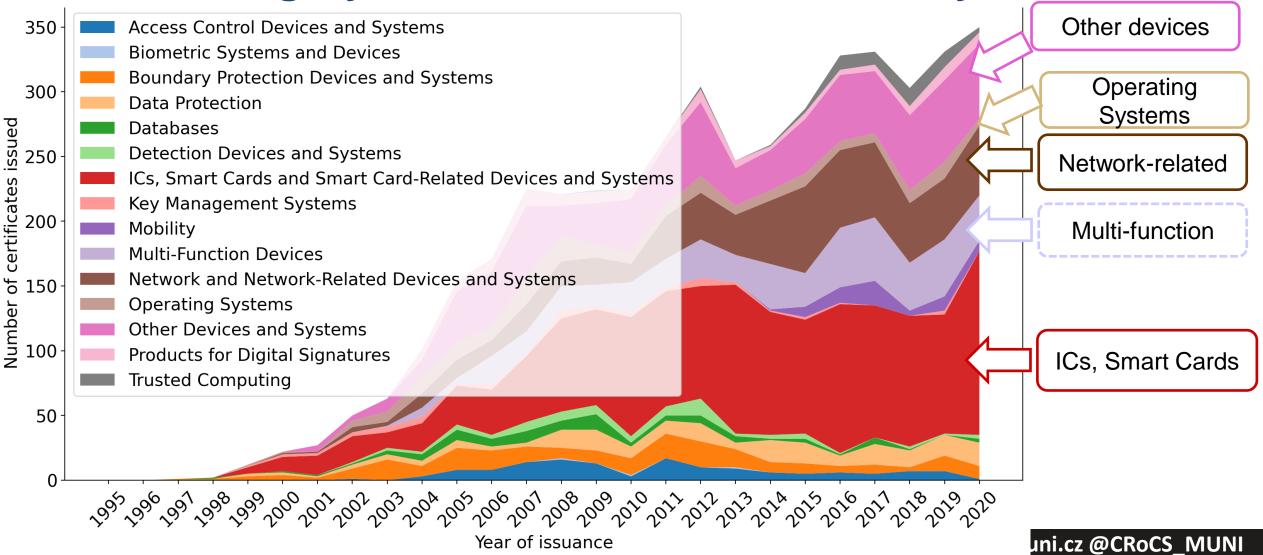
					E	ΔΙ	Λ		
	Assurance class	Assurance Family	A	ssurano	ce Com Assu	ponent rance I		valuatio	on
			EAL1	EAL2	EAL3	EAL4	EAL5	EAL6	EAL7
		ADV_ARC		1	1	1	1	1	1
		ADV_FSP	1	2	3	4	5	5	6
	Development	ADV_IMP				1	1	2	2
/	Development	ADV_INT					2	3	3
·		ADV_SPM						1	1
		ADV_TDS		1	2	3	4	5	6
	Guidance	AGD_OPE	1	1	1	1	1	1	1
	documents	AGD_PRE	1	1	1	1	1	1	1
		ALC_CMC	1	2	3	4	4	5	5
	Life-cycle support	ALC_CMS	1	2	3	4	5	5	5
		ALC_DEL		1	1	1	1	1	1
		ALC_DVS			1	1	1	2	2
	support	ALC_FLR							
		ALC_LCD			1	1	1	1	2
		ALC_TAT				1	2	3	3
		ASE_CCL	1	1	1	1	1	1	1
	Security Target evaluation	ASE_ECD	1	1	1	1	1	1	1
		ASE_INT	1	1	1	1	1	1	1
		ASE_OBJ	1	2	2	2	2	2	2
I)		ASE_REQ	1	2	2	2	2	2	2
ועי		ASE_SPD		1	1	1	1	1	1
		ASE_TSS	1	1	1	1	1	1	1
	Tests	ATE_COV		1	2	2	2	3	3
		ATE_DPT			1	1	3	3	4
		ATE_FUN		1	1	1	1	2	2
		ATE_IND	1	2	2	2	2	2	3
	Vulnerability assessment	AVA_VAN	1	2	2	3	4	5	5

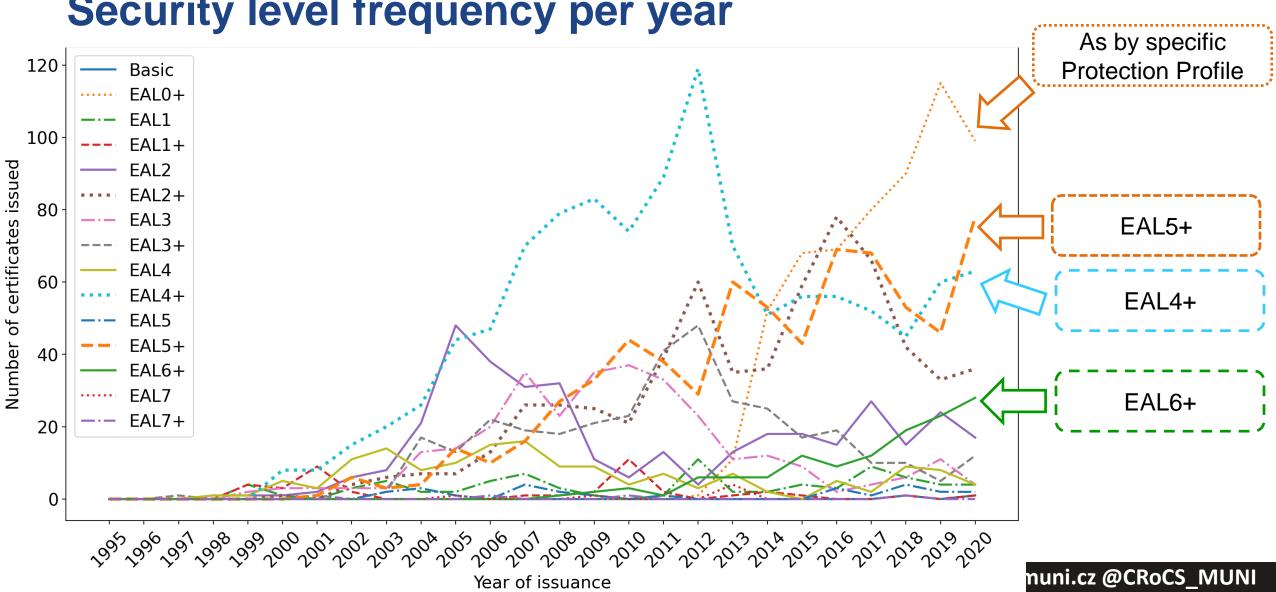
#### CROCS

#### **Documents produced and publicly available**

- Documents produced and/or publicly available
- Security Target document provided by vendor (or on behalf) to Evaluation facility
- Certification Report issued by Cert. Auth. Member (e.g., French ANSSI), after checks by accredited Evaluation facility/lab (e.g., Serma Technologies)
- Maintenance Report(s) smaller changes which doesn't require full recertification
- Protection Profiles documents template for specific functionality, single vendor or collaborative
- CSV/HTML pages with some additional metadata, summary documents
  - automatically generated by CC portal, Cert. Auth. Members...
- (Additional confidential documents shared between vendor and lab)

#### What: Category of certified devices over the years



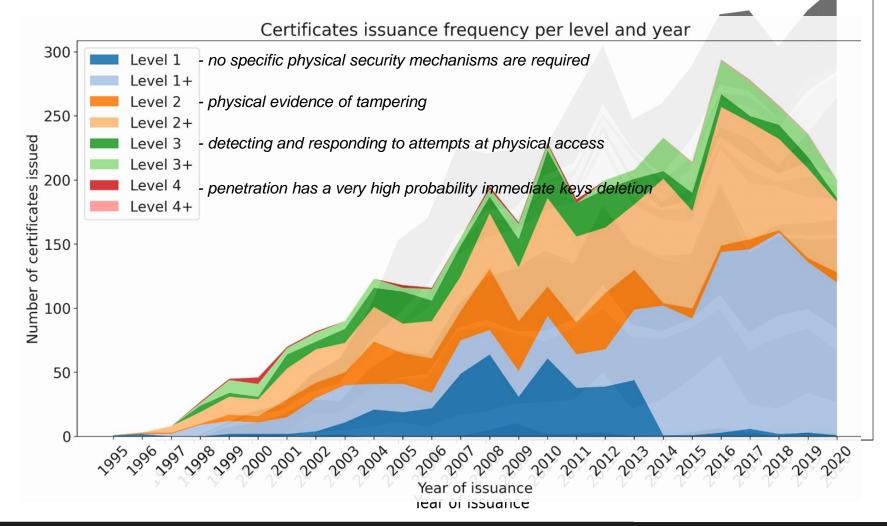


#### Security level frequency per year

### **NIST FIPS140-2 certification primer**

- Security Requirements for Cryptographic Modules
  - More specific domain than Common Criteria both hardware and software
- Module evaluated item with some security/cryptographic functionality – Certificate #3820
- Algorithm implementation of security algorithm by given module
  - List of approved algorithms
    - e.g., AES in GCM mode, RSA key wrapping, SHA2 hash function...
  - Other algorithms possibly available in non-FIPS mode
- Public documents: Security Policy document, certificate web page

### Certified module levels in FIPS140-2 (grayed are CC results)



#### https://crocs.fi.muni.cz @CRoCS\_MUNI

### **Certifications: FIPS140-2**



#### • NIST FIPS 140-2

- Verified under Cryptographic Module Validation Program (CMVP)
- NIST FIPS 140-2 Level 1+2 basic levels, tamper evidence (broken shell, epoxy), role-based authentication (user/admin))
- NIST FIPS 140-2 Level 3 addition of physical tamper-resistance, identity-based auth, separation of interfaces with different sensitivity
- NIST FIPS 140-2 Level 4 + additional physical security requirements, environmental attacks (very few devices certified)
- NIST FIPS 140-3
  - for a long time only draft, then abandoned, then in March 2019 somewhat surprisingly approved
    - Additional focus on software security and non-invasive attacks
    - Testing from September 2020, supersedes FIPS140-2 but in parallel till 2026
- List of validated devices <a href="https://csrc.nist.gov/projects/cryptographic-module-validation-program">https://crocs.fi.muni.cz @CRoCS\_MUNI</a>
   PV204: Hardware Security Modules

#### Some problems...

- CC certification is costly and takes long time (>\$100k, >>3 months)
  - Works well for static, long-time usable products (hardware, smartcards...)
  - CC generally not suitable for quickly changing products (software in cloud with daily updates...)
- Hard to interpret actual security by end-users
  - Evaluation only with respect to ToE (crucial parts can be put out-of-scope by vendor)
    - Marketing claims like "Common Criteria certified" (important is ToE details, achieved EAL, PP conformance, laboratory used...) or "Common Criteria ready"
  - Product is changing (sw/hw updates) what is actually certified?
- How well was product scrutinized by testing laboratory?
  - Lack of public details, tools used, configurations and results...
  - Exact procedures under NDA and IP of labs/vendors



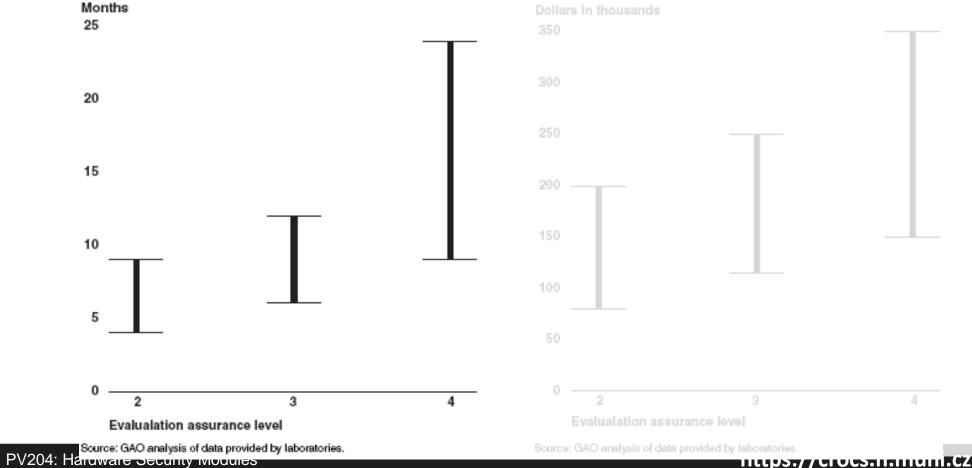
### **Cost of certification**

- Certification is usually done by commercial "independent" laboratories
  - Laboratories are certified by governing body
  - Quality and price differ
  - Usually payed for by device manufacturer
- 1. Certification pre-study
  - Verify if product is ready for certification
- 2. Full certification
  - Checklist if all required procedures were followed

# Cost of CC EAL (US GAO, 2006)

Motivation to keep already certified version longer in production

• Still true today (2021) (years to certify, \$250k+ cost)



23

CROCS

nttps.//crocs.n.muni.cz @CRoCS\_MUNI

### Be aware what is actually certified

- Certified != secure
  - Satisfies defined criteria, producer claims were verified to be valid
  - Infineon's RSA prime generation algorithm (BSI, CVE-2017-15361)
- Typically, bundle of hardware and software is certified
  - Concrete underlying hardware
  - Concrete version of firmware, OS and pre-loaded application
- Certification usually invalidated when:
  - New hardware revision used (less common)
  - New version of firmware, OS, application (common)
  - Any customization, e.g., user firmware module (very common)
- Pragmatic result
  - "I'm using product that was certified at some point in time"

### How is certified product used?

- Trade-off between security functionality and required data centre operations
- Certification FIPS 140-2
  - users usually turn FIPS mode off (want use additional functionality)
- "Almost" FIPS 140-2 mode
  - Everything FIPS except what user added (custom module)

# **HSM PERFORMANCE**

https://crocs.fi.muni.cz @CRoCS\_MUNI

### HSM – performance I.

- Limited independent public information available
  - Claim: "up to 9000 RSA-1024b operations / second"
- But...
  - Real operations are not just raw crypto (formatting of messages...)
  - Longer key length may be needed (RSA-2048b and longer)
  - Internal vs. external speed (data in/out excluded)
  - Measurements in "optimal" situations (single pre-prepared key, large data blocks...)

— ...

### HSM – performance II.

- Relatively difficult to obtain fair comparison
- F. Demaertelaere (2010)
  - https://handouts.secappdev.org/handouts/2010/Filip%20Demaertelaere/HSM.pdf
- RSA 1024 bit private key operation: 100 7000 ops/sec
- ECC 160 bit ECDSA signatures: 250 2500 ops/sec
- 3DES: 2 8 Mbytes/sec
- AES: 6 40 Mbytes/sec (256 bit key)
- No significant breakthrough in technology since 2010
- Higher throughput achieved by multiple HSMs

CROCS

#### Recent update (Feb 2018)



#### **Available Models and Performance**

nShield Connect Models	500+	XC Base	1500+	6000+	XC Mid	XC High	
RSA Signing Performance (tps) for NIST Recommended Key Lengths							
2048 bit	150	430	450	3,000	3,500	8,600	
4096 bit	80	100	190	500	850	2,025	
ECC Prime Curve Signing Performance (tps) for NIST Recommended Key Lengths							
256 bit	540	680	1,260	2,400	5,500	14,400	
Client Licenses							
Included	3	3	3	3	3	3	
Maximum	10	10	20	100	20	100	

http://go.thalesesecurity.com/rs/480-LWA-970/images/ThalesEsecurity\_nShield\_Connect\_ds.pdf

#### https://crocs.fi.muni.cz @CRoCS\_MUNI

### HSM - load balancing, failover

- HSMs often used in business critical scenarios
  - Authorization of payment transaction
  - TLS accelerator for internet banking

— ...

- Redundancy and load-balancing required
- Single HSM is not enough
  - At least two in production for failover
  - At least one or two for development and test

Hardware Security Module

# **STEPS OF CRYPTO OPERATION**

https://crocs.fi.muni.cz @CRoCS\_MUNI

### Steps of cryptographic operation

- 1. Transfer input data
  - 2. Transfer wrapped key in
- 3. Initialize unwrap engine
- 4. Unwrap data/key (decrypt/verify)
  - 5. Initialize key object with key value
  - 6. Initialize cryptographic engine with key
  - 7. Start, execute and finalize crypto operation
  - 8. Initialize wrap engine
  - 9. Wrap data/key (encrypt/sign)
- 10. Erase key(s)/engine(s)
- 11. Transfer output data
  - 12. Transfer wrapped key out



### Modes for sharing of hardware security module

- S1: One user, few keys
- S2: One user, many keys
- S3: Few users, few keys
- S4: Few users, many keys
- S5: Many users, many keys

### S1: One user, few keys

- No sharing, all engines fully prepared
  - 1. Transfer input data 2. Transfer wrapped key in 3. Initialize unwrap engine 4. Unwrap data/key (decrypt/verify) 5. Initialize key object with key value 6. Initialize cryptographic engine with key 7. Start, execute and finalize crypto operation 8. Initialize wrap engine 9. Wrap data/key (encrypt/sign) 10. Erase key(s)/engine(s) 11. Transfer output data 12. Transfer wrapped key out

inttps://erocs.fi.muni.cz @CRoCS\_MUNI

### S2: One user, many keys

- No sharing, frequent crypto context change
  - 1. Transfer input data
  - Transfer wrapped key in
    - 3. Initialize unwrap engine
  - 🛶 4. Unwrap data/key (decrypt/verify)
    - 5. Initialize key object with key value
    - 6. Initialize cryptographic engine with key
    - 7. Start, execute and finalize crypto operation
    - 8. Initialize wrap engine
    - 9. Wrap data/key (encrypt/sign)
    - **10. Erase key(s)/engine(s)**
    - 11. Transfer output data
      - 12. Transfer wrapped key out

### S3: Few users, few keys

- Device is shared  $\rightarrow$  isolation of users
  - 1. Transfer input data
  - 2. Transfer wrapped key in
  - 3. Initialize unwrap engine
  - 4. Unwrap data/key (decrypt/verify)
    - 5. Initialize key object with key value

  - 6. Initialize cryptographic engine with key 🚰 7. Start, execute and finalize crypto operation

https://erocs.fi.muni.cz @CRoCS\_MUNI

- 8. Initialize wrap engine
- 9. Wrap data/key (encrypt/sign)
- 10. Erase key(s)/engine(s)
- 11. Transfer output data
  - 12. Transfer wrapped key out

## S4: Few users, many keys

- Limited sharing, frequent crypto context change
  - 1. Transfer input data
  - Transfer wrapped key in
    - 3. Initialize unwrap engine
  - 🛁 4. Unwrap data/key (decrypt/verify)
    - 5. Initialize key object with key value
    - 6. Initialize cryptographic engine with key
    - 7. Start, execute and finalize crypto operation
    - 8. Initialize wrap engine
    - 9. Wrap data/key (encrypt/sign)
    - **10. Erase key(s)/engine(s)**
    - 11. Transfer output data
      - 12. Transfer wrapped key out

### S5: Many users, many keys

- High sharing, frequent crypto context change
  - 1. Transfer input data
  - 2. Transfer wrapped key in
  - 📿 3. Initialize unwrap engine
    - 4. Unwrap data/key (decrypt/verify)
      - 5. Initialize key object with key value
      - 6. Initialize cryptographic engine with key
      - 7. Start, execute and finalize crypto operation
  - 8. Initialize wrap engine
    - 9. Wrap data/key (encrypt/sign)
    - 10. Erase key(s)/engine(s)
    - 11. Transfer output data
      - 12. Transfer wrapped key out

#### CROCS

## **Application Programming Interfaces (API)**

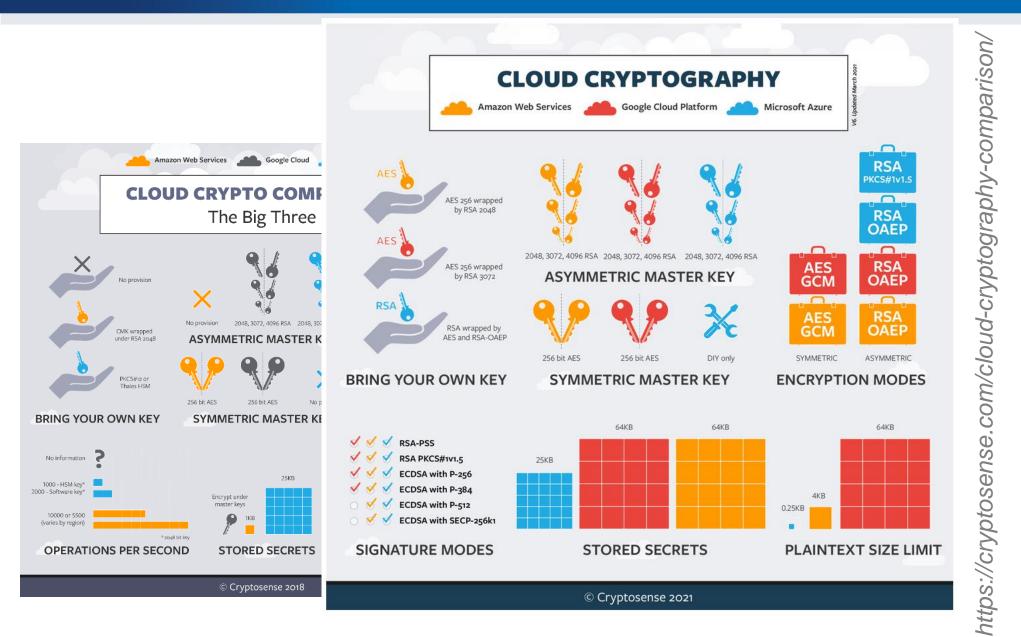
- 1. Proprietary API (legacy or custom functions)
- 2. Standardized API but proprietary library required (PKCS#11)
- 3. Cryptographic service providers plugin into standardized API (CNG, CSP...)
- 4. Standardized API no proprietary component (PIV, EMV CAP...)
- 5. Proprietary (service-specific), but public API (MS KeyVault, AWS..)

# **HSM IN CLOUD**

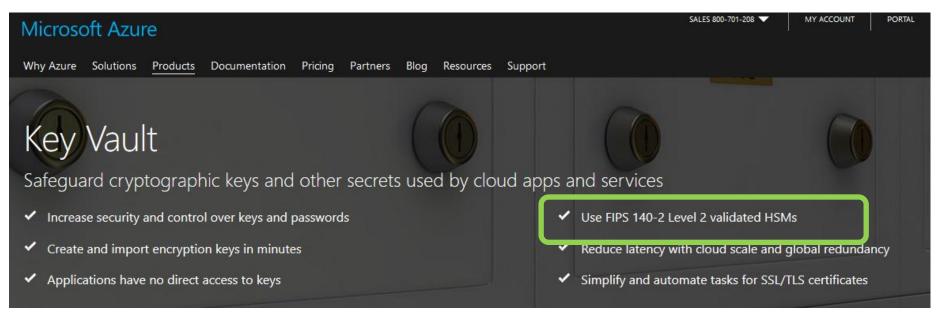
**40** | PV204: Hardware Security Modules

### **Security topics in cloud environment**

- 1. Move of legacy applications into cloud
  - Previously used locally connected HSMs
- 2. Protection of messages exchanged between multiple cloud-based applications
  - Key exchange of used key without pre-distribution?
- 3. Volume encryption in cloud
  - Encrypted block mounted after application request (e.g., Amazon's Elastic Block Storage)
- 4. Encrypted databases
  - Block encryption of database storage, encryption of rows/cells
- 5. Cryptography as a Service
  - Not only key management, also other cryptographic functionality

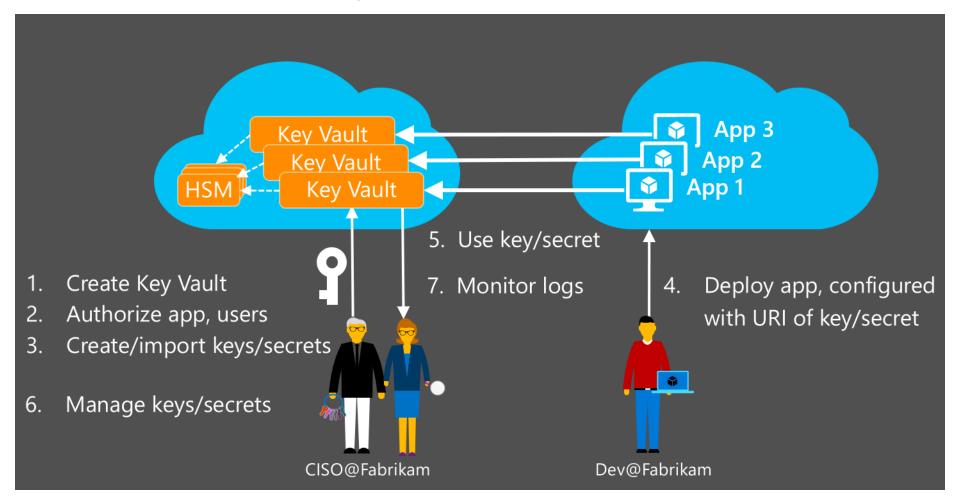


## Use case: Microsoft Azure KeyVault



- REST API to generate keys, export pub, use keys...
  - https://docs.microsoft.com/en-us/rest/api/keyvault/
- Language bindings (language specific wrappers)
  - JS, PowerShell, C#...

### **Microsoft Azure KeyVault**



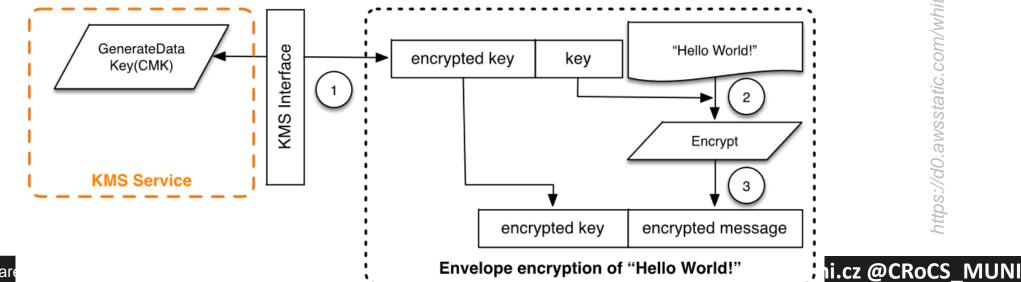
https://channel9.msdn.com/Events/Ignite/2015/BRK2706

### **Use case: AWS Key Management Service**

- AWS Key Management Service Cryptographic Details (2015)
  - <u>https://docs.aws.amazon.com/kms/latest/cryptographic-details/kms-crypto-details.pdf</u>
  - Centralized key management
  - Used by cloud-based applications
  - Used by any client application
  - Replication of wrapping keys into HSMs in different datacenters

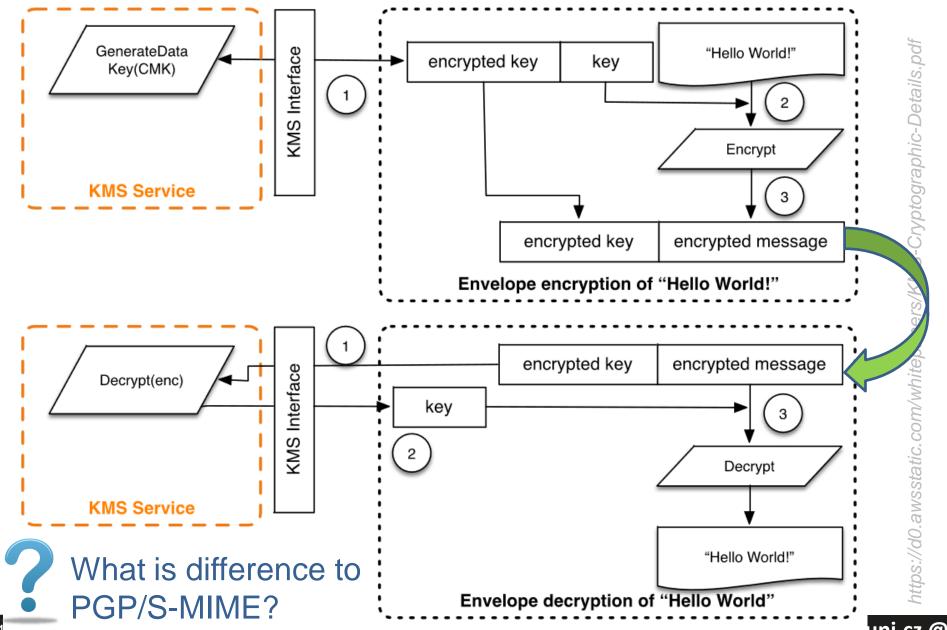
## Usage scenario: envelope encryption

- Protected message exchange between multiple (cloud-based) application
  - 1. Random key generated in one application
  - 2. Key protected (wrap) using trusted element (HSM)
  - 3. Wrapped key appended to message
  - 4. Key unwrapped in second application (via HSM)



#### 46 | PV204: Hardware

#### CROCS



https://crocs.n.muni.cz @CRoCS\_MUNI

## Who is trusted?

- KMS Service to wrap envelope keys properly
- KMS Service not to leak wrapping key
- Cloud operator not to read unwrapped keys from memory

## Use case: Amazon AWS CloudHSM

Amazon's AWS CloudHSM

CROCS

- Based on SafeNet's Luna HSM

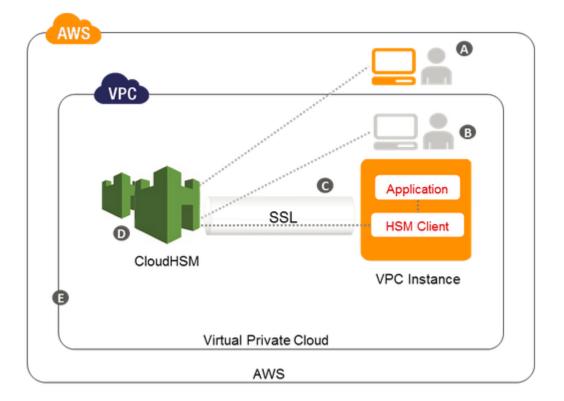


- Only few users can share one HSM (probably no sharing)
- => High initial cost (~\$5000 + \$1.88 per hour)
- Note: significantly different service from AWS KMS
  - "Whole" HSM is available to single user/application, not only key (un)wrapping functionality
  - Suitable for legacy apps, compliancy requirements

#### CROCS


### Use case: Amazon AWS CloudHSM

- AWS manages the HSM appliance but does not have access to your keys
- Out control and manage your own keys
- Application performance improves (due to close proximity with AWS workloads)
- Secure key storage in tamperresistant hardware available in multiple regions and AZs
- CloudHSMs are in your VPC and isolated from other AWS networks



# **CRYPTOGRAPHY AS A SERVICE**

### **Offloading security operations...**



#### CROCS

## ... into secured environment Cryptography as a Service (CaaS)





How to import key(s) securely? Which hardware platform to use? High number of clients?

## **Different levels of trust**

- CaaS with trusted server
  - Software operation only, HTTPS for in/out
  - Trust to server, CaaS platform is target, insider attack
- CaaS with semi-trusted server
  - HTTPS for in/out, decrypted by server
  - Operation send into trusted hardware
  - CaaS platform still target
- CaaS with untrusted server
  - HTTPS for in/out, but inner protection
  - Data decrypted/processed/encrypted inside device







### **Requirements – client view**

- Untrusted CaaS provider (handling secrets)
- Secure import of app's secrets enrollment
- Client<->CaaS communication security
  - Confidentiality/integrity of input and output data
  - Authentication of input/output requests
- Key use control
  - Use constraints e.g., number of allowed ops
- Easy recovery from client-side compromise



#### CRŵCS

## **Requirements – CaaS provider view**

- Massive scalability
  - W.r.t. users, keys, transactions...
- Low latency of responses
- Robust audit trail of key usage
- Tolerance and recovery from failures
  - hardware/software failures
- Easy to use API
  - also easy to use securely



### Hardware options for CaaS

- Use of general-purpose hardware (CPU, GPU)
- Use of generic programmable hardware (FPGA)
- Use of dedicated cryptographic circuits (ASICs)
- Use of secure processors (HSMs, smartcards)
- (use of additional tamper protection of device)
- (use of fully homomorphic encryption)

# **CaaS - implementation issues**

- Security
  - Software-only CaaS more vulnerable to attacks
  - Access control and operation authorization critical
- Performance
  - Classic HSMs are not build for high-level of sharing
  - Performance degradation due to frequent context exchange (key scheduling, engine preparation)
  - Logical separation only to few entities (16-32)
  - Physical separation on device-level (=> very limited)

### Secure parallel multi-processor

- High number of secure processors
  - Secure memory, secure execution, crypto engines
  - FIPS140-2 Level 3/4, CC EAL 4+
- Secure channels between secure processors
- Untrusted controller
  - Small trusted computing base
  - Initialization/operational phase
- Restricted use and audit trail (=> state)
- High-speed I/O data interface
- High robustness due to high redundancy
  - If one card lock or die, other will serve a request
- Physical separation of secure processors

### Conclusions

- Hardware Security Module is device build for security and performance of cryptographic operations
- Security certifications (but be aware of limits)
- Initially mostly for banking sector
  - Now more widespread (TLS, key management..)
- As applications are moving to cloud, so do HSMs
   Full HSM (legacy apps), or HSM-backed functionality (e.g., KMS)
- Diverse APIs, potential logical attacks

□ Top questions (1) ~



P PetrS

Is my password brute-force-able if consists of 9 printable characters?

Join at slido.com #pv204\_2021 Place/upvote questions in slido while listening to lecture video
We will together discuss these during every week lecture Q&A (every Monday, 17-18:00)

# **THANK YOU FOR YOUR TIME!**

# **PKCS#11 DETAILS**

### **PKCS#11: Function prototypes**

- GetProcAddress() returns untyped function pointer
- We need to cast this function pointer to known function type
- Function types for PKCS#11 are in pkcs11\_ft.h

<pre>typedef CK_RV CK_ENTRY (*FT_C_Encrypt)(</pre>	
CK_SESSION_HANDLE hSession,	
CK_BYTE_PTR	pData <b>,</b>
CK_ULONG	ulDataLen <b>,</b>
CK_BYTE_PTR	pEncryptedData,
CK_ULONG_PTR	pulEncryptedDataLen
);	

### **PKCS#11: Load and init library**

```
int LoadAndInitLibrary(const char* path, HINSTANCE* phLib) {
  CK RV status = CKR OK;
  FT_C_Initialize fInitialize = NULL;
    if (phLib) {
     if ((*phLib = LoadLibrary(path)) != NULL) {
       // INITIALIZE LIBRARY
       fInitialize = NULL;
       if ((fInitialize = (FT_C_Initialize) GetProcAddress(*phLib, "C_Initialize")) != NULL) {
          (fInitialize)(NULL);
        }
       else status = GetLastError();
     else status = GetLastError();
  else status = -1;
  return status;
}
```

### **PKCS#11: Finalize and unload library**

```
int FinalizeAndCloseLibrary(HINSTANCE hLib) {
  CK_RV status = CKR_OK;
  FT_C_Finalize fFinalize;
    if (hLib != NULL) {
     // UNINITIALIZE LIBRARY
     fFinalize = NULL;
     if ((fFinalize = (FT_C_Finalize) GetProcAddress(hLib, "C_Finalize")) != NULL) {
       (fFinalize)(NULL);
     }
     FreeLibrary(hLib);
  }
  else status = -1;
  return status;
}
```

## **PKCS#11: List tokens in system**

- Slots in system are equivalent to readers
  - C\_GetSlotList
  - C\_GetSlotInfo
- Slot can be empty or with inserted token
  - C\_GetTokenInfo

### **PKCS#11: Connect to token**

- When slot with token is found
  - C\_OpenSession
  - public session is opened
- Switch to private session by inserting PIN
  - C\_Login
  - C\_Logout
- C\_CloseAllSessions

### **PKCS#11: arguments lists**

- Most of the PKCS#11 functions accept parameters as CK\_ATTRIBUTE[] array
- Every value is encoded in single CK\_ATTRIBUTE
  - CK\_ATTRIBUTE\_TYPE type
  - CK\_VOID\_PTR pValue
  - CK\_ULONG ulValueLen

```
CK_CHAR label_public[] = {"Test1_public"}; //label of data object
CK_CHAR data_public[] = {"PV204 Public"};
CK_ATTRIBUTE dataTemplate_public[] = {
    {CKA_CLASS, &dataClass, sizeof(dataClass)},
    {CKA_TOKEN, &ptrue, sizeof(ptrue)},
    {CKA_LABEL, label_public, sizeof(label_public)},
    {CKA_VALUE, (CK_VOID_PTR) data_public, sizeof(data_public)},
    {CKA_PRIVATE, &pfalse, sizeof(pfalse)} // is NOT private object
};
BYTE numAttributes_public = 5;
C_CreateObject(hSession, dataTemplate_public, numAttributes_public, &hObject);
```

### **PKCS#11: Store/search/get data**

- Data created in public/private part of the token
  - CKA\_PRIVATE attribute
  - C\_CreateObject()
- User must be logged when creating/read private objects
- You must find target object
  - attribute template, must be logged when searching private objects
  - C\_FindObjectsInit()
  - C\_FindObjects()
  - C\_FindObjectsFinal()
- Read data from object
  - C\_GetAttributeValue()

# **HSM SECURITY API**

## **Microsoft CNG**

- Cryptography API: Next Generation (CNG API)
- Long-term replacement for CryptoAPI
- CNG API
  - Cryptographic Primitives
  - Key Storage and Retrieval
  - Key Import and Export
  - Data Protection API: Next Generation (CNG DPAPI)
- <u>http://msdn.microsoft.com/en-</u> us/library/windows/desktop/aa376210%28v=vs.85%29.aspx

# **Cryptographic Service Providers (CSP)**

- Generic framework with API for providers of cryptographic functionality
  - E.g., implementation of RSA
  - Different underlying storage (software vs. hardware-based)
- Allows for runtime selection
  - Connect to target provider (usually identification string)
  - E.g., "Microsoft Base Cryptographic Provider v1.0"
- Microsoft CSPs
  - <u>http://msdn.microsoft.com/en-us/library/windows/desktop/aa386983%28v=vs.85%29.aspx</u>
- Java CSPs (JCE)...

# **Chip Authentication Program (CAP)**

- Usage of chip-based banking card for additional operations
- Designed for backward compatibility
  - existing cards can be used

CROCS

- Separate on-card applet is preferred, but not required
- Designed by MasterCard as EMV-CAP
  - https://en.wikipedia.org/wiki/Chip\_Authentication\_Program
  - Adopted by Visa as Dynamic Passcode Authentication (DPA)
- Hardware CAP readers available
- Python software implementation
  - http://sites.uclouvain.be/EMV-CAP/Application/





#### 74 | PV204: Hardware Security Modules

#### https://crocs.fi.muni.cz @CRoCS\_MUNI

### **CAP** – supported commands

- Supported operations
  - Code/identify
  - Response
  - Sign
- Variants:
  - Mode 1: amount included in computed cryptogram
  - Mode 2: no amount, used for logging into system
  - Mode 2 + TDS
    - With transaction data signing
    - Multiple data fields of the transaction

# **Custom API pro/cons**

- Is design of own API better idea?
- Pros:
  - derive api in line with use
  - focused api, no overhead
  - highly efficient implementation
- Cons:
  - security holes by design
  - high effort
  - lost certification

#### CROCS

# PKCS#11, (PKCS#15), ISO/IEC 7816-15

- Standards for API of cryptographic tokens
- PKCS#11
  - <u>http://www.rsa.com/rsalabs/node.asp?id=2133</u>
  - software library on PC, rather low level functions
  - widely used, TrueCrypt, Mozilla FF/TB, OpenSSL, OpenVPN...
- PKCS#15
  - http://www.rsa.com/rsalabs/node.asp?id=2141
  - both hardware and software-only tokens, identity cards...
  - superseded by ISO/IEC 7816-15 standard

## PKCS#11 v3.0

- Public Review Draft 01, 29 May2019
- https://docs.oasis-open.org/pkcs11/pkcs11-base/v3.0/csprd01/pkcs11base-v3.0-csprd01.pdf

# PKCS#15 (https://github.com/OpenSC)

• pkcs15-init

- pkcs15-tool --dump
- pkcs15-tool --list-keys

# **ATTACKS AGAINST API**

https://crocs.fi.muni.cz @CRoCS\_MUNI

### **Attacks against PKCS#11**

- Lack of policy for function calls
  - functions are too "low-level"
  - sensitive objects can be manipulated directly
- Key binding attack (C\_WrapKey)
  - target key with double length is exported from SC
  - encrypted by unknown master key
  - attacker divide key into two parts and import them as wrapped key for ECB mode
  - perform brute-force search on each half separately
- Missing authentication of wrapped key
  - attacker can create its own wrapping key
  - and ask for export of unknown key under his own wrapping key
- Export of longer keys under shorter, ...

### **RSA padding oracle attack**

- Allows to recover content of encrypted message even when key is unknown
- Based on 1 bit leakage from correct/incorrect padding
  - Error status returned by device
- (cycle) mess with encrypted message, send to card, inspect error
- 30 minutes with HSM, hours/days with smart card
- See more at
  - <u>http://secgroup.dais.unive.it/wp-content/uploads/2012/11/Practical-Padding-Oracle-Attacks-on-RSA.html</u>

### **Tookan tool**

- Formal verification with real device model
  - probe PKCS#11 token with multiple function calls
  - automatically create formal model for token
  - run model checker and find attack
  - try to execute attack against real token
- http://secgroup.dais.unive.it/projects/tookan/



# **CERTIFICATION: MORE DETAILS**

https://crocs.fi.muni.cz @CRoCS\_MUNI

### **Certifications: NIST FIPS 140-2**

- Requirements on hardware and software components of security modules to be used by US government
  - Verified under Cryptographic Module Validation Program (CMVP)
  - Testing against a defined cryptographic module, provides a suite of conformance tests to required security level
  - List of validated devices <u>http://csrc.nist.gov/groups/STM/cmvp/validation.html</u>
- Common levels for HSMs
  - NIST FIPS 140-2 Level 1+2 basic levels, tamper evidence (broken shell, epoxy), rolebased authentication (user/admin))
  - NIST FIPS 140-2 Level 3 addition of physical tamper-resistance, identity-based authentication, separation of interfaces with different sensitivity

# **Certifications: NIST FIPS 140-2 (cont.)**

- Common levels for HSMs (cont.)
  - NIST FIPS 140-2 Level 4 + additional physical security requirements, environmental attacks
  - http://csrc.nist.gov/publications/fips/fips140-2/fips1402.pdf
  - Only very few devices certified to FIPS 140-2 Level 4
- NIST FIPS 140-3 (since 2013, for long time only draft, abanded then accepted in 2019)
  - Additional focus on software security and non-invasive attacks
  - https://csrc.nist.gov/projects/fips-140-3-transition-effort
  - Testing shall begin in September 2020, till 2026 in parallel with FIPS 140-2

## **NIST FIPS 140-2 and RNG**

- Truly random number generators (TRNG)
  - No approved FIPS 140-2 TRNG
- Pseudorandom number generators
   ANSI X9.31 Appendix A.2.4, 3DES/AES-based
- FIPS 140-2 requires testing of RNG
  - Known-answer-tests (KAT), Diehard battery

# "Random" FIPS 140-2 example

- <u>https://csrc.nist.gov/projects/cryptographic-module-val</u>
- Futurex EXP9000 HSM (07/2011)
  - https://csrc.nist.gov/projects/cryptographic-module-validationprogram/Certificate/1577
  - FIPS140-2, security level 3
  - Approved algorithms
  - Non approved algorithms
  - Roles and authentication
  - Critical Security Parameters (CSP)
  - Physical security mechanisms



## **Certifications: Common Criteria EAL 4-5+**

- CC does not directly measure the security of the system/device itself
  - only states level on which the system/device was tested
  - and against what Security Target
- To achieve particular level, system must meet assurance requirements
  - Documentation, design analysis, functional/penetration testing
- CC certifies that system followed certain rules when implementing target goals
  - Broader than FIPS 140-2



# **Certifications: Common Criteria EAL 4-5+**

- Common levels for HSMs
  - EAL4: Methodically Designed, Tested and Reviewed
  - EAL5: Semi-formally Designed and Tested
- Protection profiles
  - Specifies generic security evaluation criteria to substantiate vendors' claims (more technical)
  - Crypto Module Protection Profile (BSI)
  - <u>https://www.bsi.bund.de/cae/servlet/contentblob/480256/publicationFile/29291/p</u>
     <u>p0045b\_pdf.pdf</u>
- + means "augmented" version (current version + additional requirements, e.g., EAL4+)

#### CROCS



# **Certifications: PCI HSM version 1,2,3**

- PCI HSM v1 (2009), v2 (2012), v3 (2016)
  - https://www.pcisecuritystandards.org/security\_standards/documents.php
- Focused on area of payment transactions
  - Payment terminals, backend HSMs...
  - Payment transaction processing
  - Cardholder authentication
  - Card issues procedure
- Set of logical and physical requirements relevant to payment industry
  - Closer to NIST FIPS 140-2 then to CC (more concrete requirements)

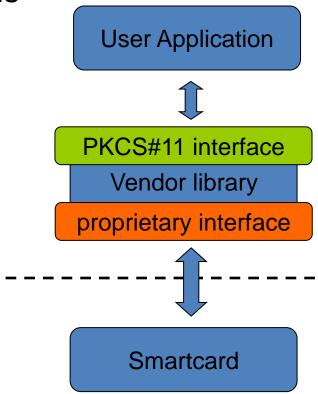
Hardware Security Module

# **HSM SECURITY API**

https://crocs.fi.muni.cz @CRoCS\_MUNI

# PKCS#11

- Standardized interface of security-related functions
  - vendor-specific library in OS, often paid
  - communication library->card proprietary interface
- Functionality cover
  - slot and token management
  - session management
  - management of objects in smartcard memory
  - encryption/decryption functions
  - message digest
  - creation/verification of digital signature
  - random number generation
  - PIN management
- Secure channel not possible!
  - developer can control only App→PKCS#11 lib



# **PKCS#11 library**

- API defined in PKCS#11 specification
  - http://www.rsa.com/rsalabs/node.asp?id=2133
  - functions with prefix 'C\_' (e.g., C\_EncryptFinal())
  - header files pkcs11.h and pkcs11\_ft.h
- Usually in the form of dynamically linked library
  - cryptoki.dll, opensc-pkcs11.dll, dkck232.dll...
  - different filenames, same API functions (PKCS#11)
- Virtual token with storage in file possible
  - suitable for easy testing (no need for hardware reader)
  - Mozilla NSS, SoftHSM...

### **PKCS#11: role model**

- Functions for token initialization
  - outside scope of the specification
  - usually implemented (proprietary function call), but erase all data on token
- Public part of token
  - data accessible without login by PIN
- Private part of token
  - data visible/accessible only when PIN is entered

## **PKCS#11: Cryptographic functionality**

- C\_GetMechanismList to obtain supported cryptographic mechanisms (algorithms)
- Many possible mechanisms defined (pkcs11t.h)
  - CK\_MECHANISM\_TYPE, not all supported
  - (compare to JavaCard API)
- C\_Encrypt, C\_Decrypt, C\_Digest, C\_Sign, C\_Verify, C\_VerifyRecover, C\_GenerateKey, C\_GenerateKeyPair, C\_WrapKey, C\_UnwrapKey, C\_DeriveKey, C\_SeedRandom, C\_GenerateRandom...

### **PKCS#11 - conclusions**

- Wide support in existing applications
- Low-level API
- Difficult to start with
- Requires proprietary library by token manufacturer
- Complex standard with vague specification => security problems
  - Hard to implement properly

# Play with HSM (without HSM <sup>(C)</sup>)

SoftHSM



- Software-only HSM
- Open-source implementation of cryptographic store
- Botan library for cryptographic operations
- <u>https://www.opendnssec.org/softhsm/</u>
- <u>https://github.com/disig/SoftHSM2-for-Windows</u>
- Utimaco HSM simulator
  - https://hsm.utimaco.com/download/
  - Simulator of physical HSM (with PKCS#11 and other interfaces)