PV211: Introduction to Information Retrieval https://www.fi.muni.cz/~sojka/PV211

IIR 16: Flat Clustering Handout version

Petr Sojka, Hinrich Schütze et al.

Faculty of Informatics, Masaryk University, Brno Center for Information and Language Processing, University of Munich

2024-05-01

(compiled on 2024-05-14 23:03:33)

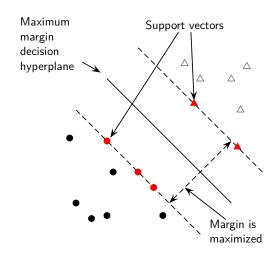
Overview

- Recap
- Clustering: Introduction
- Clustering in IR
- 4 K-means
- 5 Evaluation
- 6 How many clusters?

Support vector machines

Recap

- Binary classification problem
- Simple SVMs are linear classifiers.
- criterion: being maximally far away from any data point → determines classifier margin
- linear separator position defined by support vectors



Recap

Find \vec{w} and \vec{b} such that:

- $\frac{1}{2}\vec{w}^{T}\vec{w}$ is minimized (because $|\vec{w}| = \sqrt{\vec{w}^{T}\vec{w}}$), and
- for all $\{(\vec{x}_i, y_i)\}, y_i(\vec{w}^T\vec{x}_i + b) \ge 1$

Which machine learning method to choose?

- Is there a learning method that is optimal for all text classification problems?
- No, because there is a tradeoff, a dilemma between bias and variance.
- Factors to take into account:
 - How much training data is available?
 - How simple/complex is the problem? (linear vs. nonlinear decision boundary)
 - How noisy is the problem?
 - How stable is the problem over time?
 - For an unstable problem, it's better to use a simple and robust classifier

See Fig. 15 in Geman et al.

Recap

Take-away today

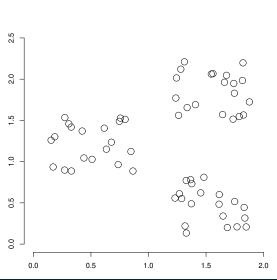
Recap

- What is clustering?
- Applications of clustering in information retrieval
- K-means algorithm
- Evaluation of clustering
- How many clusters?

Clustering: Definition

- (Document) clustering is the process of grouping a set of documents into clusters of similar documents.
- Documents within a cluster should be similar.
- Documents from different clusters should be dissimilar.
- Clustering is the most common form of unsupervised learning.
- Unsupervised = there are no labeled or annotated data.
- Hard clustering vs. soft clustering.
- Cardinality of clustering.

Exercise: Data set with clear cluster structure



Propose algorithm for finding the cluster structure in this example

Classification vs. Clustering

- Classification: supervised learning
- Clustering: unsupervised learning
- Classification: Classes are human-defined and part of the input to the learning algorithm.
- Clustering: Clusters are inferred from the data without human input.
 - However, there are many ways of influencing the outcome of clustering: number of clusters, similarity measure, representation of documents, . . .

The cluster hypothesis

Cluster hypothesis. Documents in the same cluster behave similarly with respect to relevance to information needs.

All applications of clustering in IR are based (directly or indirectly) on the cluster hypothesis.

Van Rijsbergen's original wording (1979): "closely associated documents tend to be relevant to the same requests".

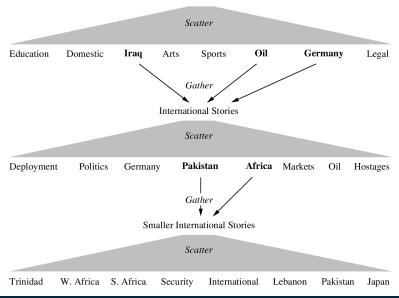
Applications of clustering in IR

application	what is clustered?	benefit
search result clustering	search res- ults	more effective inform- ation presentation to user
Scatter-Gather	(subsets of) collection	alternative user inter- face: "search without typing"
collection clustering	collection	effective information presentation for ex- ploratory browsing
cluster-based retrieval	collection	higher efficiency: faster search

Search result clustering for better navigation



Scatter-Gather



Global navigation: Yahoo



Global navigation: Medical Subject Headings MESH (upper level)

MeSH Tree Structures - 2008

Return to Entry Page

1. Anatomy [A] 2. Organisms [B] 3. Diseases [C] Bacterial Infections and Mycoses [C01] + Virus Diseases [C02] + · Parasitic Diseases [C03] + Neoplasms [C04] +
 Musculoskeletal Diseases [C05] + Digestive System Diseases [C06] + Stomatognathic Diseases [C07] + · Respiratory Tract Diseases [C08] -· Otorhinolaryngologic Diseases [C09] + Nervous System Diseases [C10] + · Eve Diseases [C11] + Male Urogenital Diseases [C12] + Female Urogenital Diseases and Pregnancy Complications [C13] + Cardiovascular Diseases [C14] +
 Hemic and Lymphatic Diseases [C15] + · Congenital, Hereditary, and Neonatal Diseases and Abnormalities [C16] + Skin and Connective Tissue Diseases [C17] + · Nutritional and Metabolic Diseases [C18] + Endocrine System Diseases [C19] +
 Immune System Diseases [C20] + o Disorders of Environmental Origin [C21] + Animal Diseases [C22] + Pathological Conditions, Signs and Symptoms [C23] + 4. Chemicals and Drugs [D] 5. Analytical, Diagnostic and Therapeutic Techniques and Equipment [E] 6. Psychiatry and Psychology [F] 7. Biological Sciences [G] 8. Natural Sciences [H] 9. Anthropology, Education, Sociology and Social Phenomena [I] Technology, Industry, Agriculture [J] 11. Humanities [K]

Clustering: Introduction Clustering in IR Evaluation

Global navigation: MESH (lower level)

Neoplasms [C04]

Cvsts [C04.182] +

Hamartoma [C04.445] +

► Neoplasms by Histologic Type [C04.557]

Histiocytic Disorders, Malignant [C04.557.227] +

Leukemia [C04.557.337] +

Lymphatic Vessel Tumors [C04.557.375] + Lymphoma [C04.557.386] +

Neoplasms, Complex and Mixed [C04,557,435] +

Neoplasms, Connective and Soft Tissue [C04.557.450] +

Neoplasms, Germ Cell and Embryonal [C04.557.465] +

Neoplasms, Glandular and Epithelial [C04.557.470] +

Neoplasms, Gonadal Tissue [C04.557.475] +

Neoplasms, Nerve Tissue [C04.557.580] +

Neoplasms, Plasma Cell [C04.557.595] +

Neoplasms, Vascular Tissue [C04.557.645] +

Nevi and Melanomas [C04,557,665] +

Odontogenic Tumors [C04,557,695] +

Neoplasms by Site [C04,588] +

Neoplasms, Experimental [C04.619] + Neoplasms, Hormone-Dependent [C04.626]

Neoplasms, Multiple Primary [C04.651] + Neoplasms, Post-Traumatic [C04,666]

Neoplasms, Radiation-Induced [C04.682] +

Neoplasms, Second Primary [C04.692]

Neoplastic Processes [C04.697] +

Neoplastic Syndromes, Hereditary [C04.700] +

Paraneoplastic Syndromes [C04,730] +

Precancerous Conditions [C04.834] +

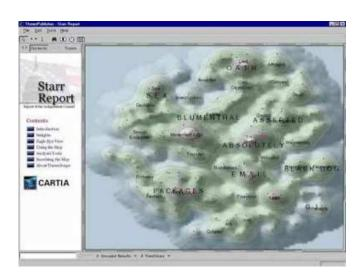
Pregnancy Complications, Neoplastic [C04.850] +

Tumor Virus Infections (C04,9251 +

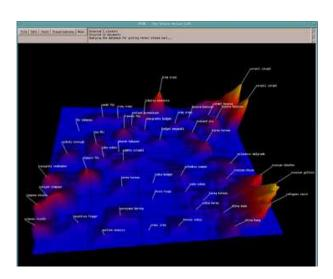
Navigational hierarchies: Manual vs. automatic creation

- Note: Yahoo/MESH are not examples of clustering.
- But they are well known examples for using a global hierarchy for navigation.
- Some examples for global navigation/exploration based on clustering:
 - Arxiv's LDAExplore: https://arxiv.lateral.io/
 - Cartia
 - Themescapes
 - Google News

Global navigation combined with visualization (1)



Global navigation combined with visualization (2)



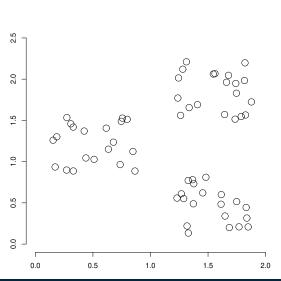
Global clustering for navigation: Google News

http://news.google.com

Clustering for improving recall

- To improve search recall:
 - Cluster docs in collection a priori
 - When a query matches a doc d, also return other docs in the cluster containing d
- Hope: if we do this: the query "car" will also return docs containing "automobile"
 - Because the clustering algorithm groups together docs containing "car" with those containing "automobile".
 - Both types of documents contain words like "parts", "dealer", "mercedes", "road trip".

Exercise: Data set with clear cluster structure



Propose algorithm for finding the cluster structure in this example

Desiderata for clustering

- General goal: put related docs in the same cluster, put unrelated docs in different clusters.
 - We'll see different ways of formalizing this.
- The number of clusters should be appropriate for the data set we are clustering.
 - Initially, we will assume the number of clusters K is given.
 - Later: Semiautomatic methods for determining K
- Secondary goals in clustering
 - Avoid very small and very large clusters
 - Define clusters that are easy to explain to the user
 - Many others . . .

Flat vs. Hierarchical clustering

- Flat algorithms
 - Usually start with a random (partial) partitioning of docs into groups
 - Refine iteratively
 - Main algorithm: K-means
- Hierarchical algorithms
 - Create a hierarchy
 - Bottom-up, agglomerative
 - Top-down, divisive

Hard vs. Soft clustering

- Hard clustering: Each document belongs to exactly one cluster.
 - More common and easier to do
- Soft clustering: A document can belong to more than one cluster.
 - Makes more sense for applications like creating browsable hierarchies
 - You may want to put sneakers in two clusters:
 - sports apparel
 - shoes
 - You can only do that with a soft clustering approach.
- This class: flat, hard clustering; next: hierarchical, hard clustering then: latent semantic indexing, a form of soft clustering
- We won't have time for soft clustering. See IIR 16.5, IIR 18
- Non-exhaustive clustering: some docs are not assigned to any cluster. See references in IIR 16.

Flat algorithms

- Flat algorithms compute a partition of N documents into a set of K clusters.
- Given: a set of documents and the number K
- Find: a partition into K clusters that optimizes the chosen partitioning criterion
- Global optimization: exhaustively enumerate partitions, pick optimal one
 - Not tractable
- Effective heuristic method: K-means algorithm

K-means

- Perhaps the best known clustering algorithm
- Simple, works well in many cases
- Use as default / baseline for clustering documents

Document representations in clustering

- Vector space model
- As in vector space classification, we measure relatedness between vectors by Euclidean distance . . .
- ... which is almost equivalent to cosine similarity.
- Almost: centroids are not length-normalized.



K-means: Basic idea

- Each cluster in *K*-means is defined by a centroid.
- Objective/partitioning criterion: minimize the average squared difference from the centroid
- Recall definition of centroid:

$$\vec{\mu}(\omega) = \frac{1}{|\omega|} \sum_{\vec{x} \in \omega} \vec{x}$$

where we use ω to denote a cluster.

- We try to find the minimum average squared difference by iterating two steps:
 - reassignment: assign each vector to its closest centroid
 - recomputation: recompute each centroid as the average of the vectors that were assigned to it in reassignment

Evaluation


Clustering: Introduction

```
K-MEANS(\{\vec{x}_1,\ldots,\vec{x}_N\},K)
   1 (\vec{s}_1, \vec{s}_2, \dots, \vec{s}_K) \leftarrow \text{SELECTRANDOMSEEDS}(\{\vec{x}_1, \dots, \vec{x}_N\}, K)
  2 for k \leftarrow 1 to K
   3 do \vec{\mu}_k \leftarrow \vec{s}_k
         while stopping criterion has not been met
   5
         do for k \leftarrow 1 to K
   6
               do \omega_k \leftarrow \{\}
               for n \leftarrow 1 to N
   8
               do j \leftarrow \operatorname{arg\,min}_{i'} |\vec{\mu}_{i'} - \vec{x}_n|
                     \omega_i \leftarrow \omega_i \cup \{\vec{x}_n\} (reassignment of vectors)
   9
               for k \leftarrow 1 to K
 10
               do \vec{\mu}_k \leftarrow \frac{1}{|\omega_k|} \sum_{\vec{x} \in \omega_k} \vec{x} (recomputation of centroids)
 11
         return \{\vec{\mu}_1,\ldots,\vec{\mu}_K\}
 12
```

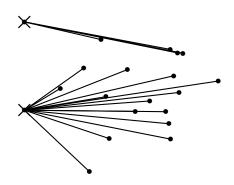
Worked Example: Set of points to be clustered

Exercise: (i) Guess what the optimal clustering into two clusters is in this case; (ii) compute the centroids of the clusters

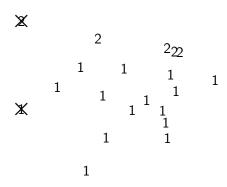
Worked Example: Random selection of initial centroids



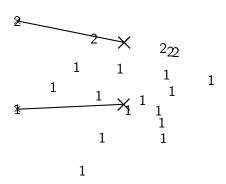
Worked Example: Assign points to closest center



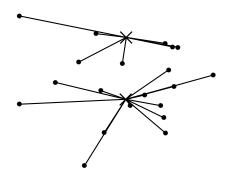
Worked Example: Assignment



Worked Example: Recompute cluster centroids



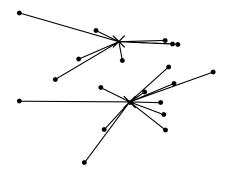
Worked Example: Assign points to closest centroid



Worked Example: Assignment

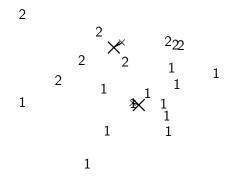
Worked Example: Recompute cluster centroids

Worked Example: Assign points to closest centroid

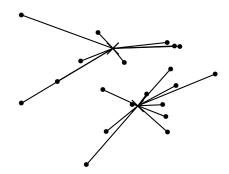


Worked Example: Assignment

Worked Example: Recompute cluster centroids

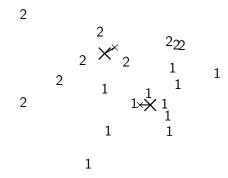


Worked Example: Assign points to closest centroid

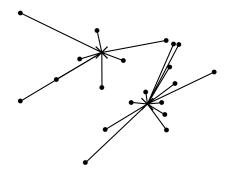


Worked Example: Assignment

Worked Example: Recompute cluster centroids

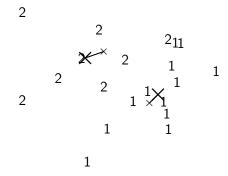


Worked Example: Assign points to closest centroid

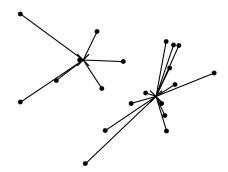


Worked Example: Assignment

Worked Example: Recompute cluster centroids

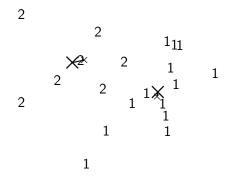


Worked Example: Assign points to closest centroid

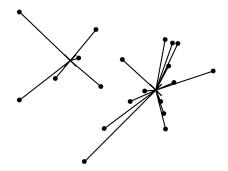


Worked Example: Assignment

Worked Example: Recompute cluster centroids



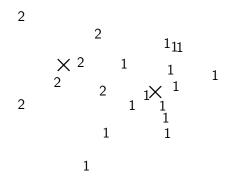
Worked Example: Assign points to closest centroid



Worked Example: Assignment

Worked Example: Recompute cluster centroids

Worked Ex.: Centroids and assignments after convergence



K-means is guaranteed to converge: Proof

- RSS (Residual Sum of Squares) = sum of all squared distances between document vector and closest centroid
- RSS decreases during each reassignment step.
 - because each vector is moved to a closer centroid
- RSS decreases during each recomputation step.
 - see next slide
- There is only a finite number of clusterings.
- Thus: We must reach a fixed point.
- Assumption: Ties are broken consistently.
- Finite set & monotonically decreasing → convergence

Recomputation decreases average distance

 $RSS = \sum_{k=1}^{K} RSS_k$ – the residual sum of squares (the "goodness" measure)

$$RSS_k(\vec{v}) = \sum_{\vec{x} \in \omega_k} ||\vec{v} - \vec{x}||^2 = \sum_{\vec{x} \in \omega_k} \sum_{m=1}^M (v_m - x_m)^2$$

$$\frac{\partial RSS_k(\vec{v})}{\partial v_m} = \sum_{\vec{x} \in \omega_k} 2(v_m - x_m) = 0$$

$$v_m = \frac{1}{|\omega_k|} \sum_{\vec{x} \in \omega_k} x_m$$

The last line is the componentwise definition of the centroid! We minimize RSS_k when the old centroid is replaced with the new centroid. RSS, the sum of the RSS_k , must then also decrease during recomputation.

K-means is guaranteed to converge

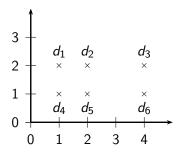
- But we don't know how long convergence will take!
- If we don't care about a few docs switching back and forth, then convergence is usually fast (< 10-20 iterations).
- However, complete convergence can take many more iterations.



Optimality of K-means

- Convergence \neq optimality
- Convergence does not mean that we converge to the optimal clustering!
- This is the great weakness of K-means.
- If we start with a bad set of seeds, the resulting clustering can be horrible.

Exercise: Suboptimal clustering



- What is the optimal clustering for K = 2?
- Do we converge on this clustering for arbitrary seeds d_i, d_i?

Initialization of K-means

- Random seed selection is just one of many ways K-means can be initialized.
- Random seed selection is not very robust: It's easy to get a suboptimal clustering.
- Better ways of computing initial centroids:
 - Select seeds not randomly, but using some heuristic (e.g., filter out outliers or find a set of seeds that has "good coverage" of the document space)
 - Use hierarchical clustering to find good seeds
 - Select i (e.g., i=10) different random sets of seeds, do a K-means clustering for each, select the clustering with lowest RSS

Time complexity of K-means

- Computing one distance of two vectors is O(M).
- Reassignment step: O(KNM) (we need to compute KN document-centroid distances)
- Recomputation step: O(NM) (we need to add each of the document's < M values to one of the centroids)
- Assume number of iterations bounded by I
- Overall complexity: O(IKNM) linear in all important dimensions
- However: This is not a real worst-case analysis.
- In pathological cases, complexity can be worse than linear.

What is a good clustering?

- Internal criteria
 - Example of an internal criterion: RSS in K-means
- But an internal criterion often does not evaluate the actual utility of a clustering in the application.
- Alternative: External criteria
 - Evaluate with respect to a human-defined classification

External criteria for clustering quality

- Based on a gold standard data set, e.g., the Reuters collection we also used for the evaluation of classification
- Goal: Clustering should reproduce the classes in the gold standard
- (But we only want to reproduce how documents are divided into groups, not the class labels.)
- First measure for how well we were able to reproduce the classes: purity

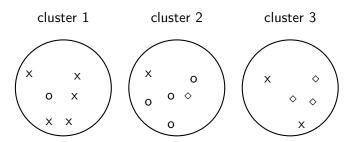
Evaluation

External criterion: Purity

$$\operatorname{purity}(\Omega, C) = \frac{1}{N} \sum_{k} \max_{j} |\omega_{k} \cap c_{j}|$$

- $\Omega = \{\omega_1, \omega_2, \dots, \omega_K\}$ is the set of clusters and $C = \{c_1, c_2, \dots, c_J\}$ is the set of classes.
- ullet For each cluster ω_k : find class c_j with most members n_{kj} in ω_k
- Sum all n_{ki} and divide by total number of points

Example for computing purity



To compute purity: $5 = \max_j |\omega_1 \cap c_j|$ (class x, cluster 1); $4 = \max_j |\omega_2 \cap c_j|$ (class o, cluster 2); and $3 = \max_j |\omega_3 \cap c_j|$ (class \diamond , cluster 3). Purity is $(1/17) \times (5+4+3) \approx 0.71$.

Evaluation

Another external criterion: Rand index

- Purity can be increased easily by increasing K a measure that does not have this problem: Rand index.
- Definition: $RI = \frac{TP+TN}{TP+FP+FN+TN}$
- Based on 2x2 contingency table of all pairs of documents:

- TP+FN+FP+TN is the total number of pairs.
- TP+FN+FP+TN = $\binom{N}{2}$ for N documents.
- Example: $\binom{17}{2} = 136$ in $o/\diamondsuit/x$ example
- Each pair is either positive or negative (the clustering puts the two documents in the same or in different clusters) ...
- ... and either "true" (correct) or "false" (incorrect): the clustering decision is correct or incorrect.

Evaluation

Rand Index: Example

As an example, we compute RI for the $o/\phi/x$ example. We first compute TP + FP. The three clusters contain 6, 6, and 5 points, respectively, so the total number of "positives" or pairs of documents that are in the same cluster is:

$$\mathsf{TP} + \mathsf{FP} = \left(\begin{array}{c} 6 \\ 2 \end{array}\right) + \left(\begin{array}{c} 6 \\ 2 \end{array}\right) + \left(\begin{array}{c} 5 \\ 2 \end{array}\right) = 40$$

Of these, the x pairs in cluster 1, the o pairs in cluster 2, the \diamond pairs in cluster 3, and the x pair in cluster 3 are true positives:

$$\mathsf{TP} = \left(\begin{array}{c} 5 \\ 2 \end{array}\right) + \left(\begin{array}{c} 4 \\ 2 \end{array}\right) + \left(\begin{array}{c} 3 \\ 2 \end{array}\right) + \left(\begin{array}{c} 2 \\ 2 \end{array}\right) = 20$$

Thus, FP = 40 - 20 = 20.

FN and TN are computed similarly.

Rand measure for the $o/\diamondsuit/x$ example

same class different classes

same cluster	different clusters
TP = 20	FN = 24
FP = 20	TN = 72

RI is then
$$(20 + 72)/(20 + 20 + 24 + 72) \approx 0.68$$
.

Two other external evaluation measures

- Two other measures
- Normalized mutual information (NMI)
 - How much information does the clustering contain about the classification?
 - Singleton clusters (number of clusters = number of docs) have maximum MI
 - Therefore: normalize by entropy of clusters and classes
- F measure
 - Like Rand, but "precision" and "recall" can be weighted

Evaluation results for the $o/\diamondsuit/x$ example

	purity	NMI	RI	F_5
lower bound	0.0	0.0	0.0	0.0
maximum	1.0	1.0	1.0	1.0
value for example	0.71	0.36	0.68	0.46

All four measures range from 0 (really bad clustering) to 1 (perfect clustering). \Box

How many clusters?

- Number of clusters K is given in many applications.
 - E.g., there may be an external constraint on K. Example: In the case of Scatter-Gather, it was hard to show more than 10-20 clusters on a monitor in the 90s.
- What if there is no external constraint? Is there a "right" number of clusters?
- One way to go: define an optimization criterion
 - Given docs, find *K* for which the optimum is reached.
 - What optimization criterion can we use?
 - We can't use RSS or average squared distance from centroid as criterion: always chooses K = N clusters.

Exercise

- Your job is to develop the clustering algorithms for a competitor to news.google.com
- You want to use K-means clustering.
- How would you determine K?

Evaluation

Simple objective function for K: Basic idea

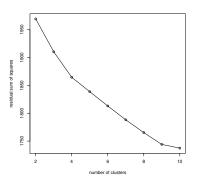
- Start with 1 cluster (K=1)
- Keep adding clusters (= keep increasing K)
- Add a penalty for each new cluster
- Then trade off cluster penalties against average squared distance from centroid
- Choose the value of K with the best tradeoff



Simple objective function for K: Formalization

- Given a clustering, define the cost for a document as (squared) distance to centroid
- Define total distortion RSS(K) as sum of all individual document costs (corresponds to average distance)
- ullet Then: penalize each cluster with a cost λ
- ullet Thus for a clustering with K clusters, total cluster penalty is $K\lambda$
- Define the total cost of a clustering as distortion plus total cluster penalty: $\mathsf{RSS}(\mathsf{K}) + \mathsf{K}\lambda$
- Select K that minimizes (RSS(K) + $K\lambda$)
- Still need to determine good value for λ . . .

Finding the "knee" in the curve



Pick the number of clusters where curve "flattens". Here: 4 or 9.

Take-away today

- What is clustering?
- Applications of clustering in information retrieval
- K-means algorithm
- Evaluation of clustering
- How many clusters?

Resources

- Chapter 16 of IIR
- Resources at https://www.fi.muni.cz/~sojka/PV211/ and http://cislmu.org, materials in MU IS and FI MU library
 - Keith van Rijsbergen on the cluster hypothesis (he was one of the originators)
 - Bing/Carrot2/Clusty: search result clustering systems
 - Stirling number: the number of distinct k-clusterings of n items