Course Introduction
Course Goal
Basic network architectures and functions
General requirements on the security and reliability
Redundancy principle
Wireless ad-hoc/sensor networks

PA197 Secure Network Design 1. Introduction

Eva Hladká, Luděk Matyska

Faculty of Informatics

18.2.2025

Course Introduction
Course Goal
Basic network architectures and functions
General requirements on the security and reliability
Redundancy principle
Wireless ad-hoc/sensor networks

Content

- Course Introduction
 - Course Organization
- Course Goal
- 3 Basic network architectures and functions
 - data transmission
 - end to end argument
 - routing
 - switching
- General requirements on the security and reliability
 - implication towards the architecture design
 - ISO/OSI vs. TCP/IP Model
- Redundancy principle
- 6 Wireless ad-hoc/sensor networks

Course Organization

- Structure: 2/0/1 credits
 - f2f lecture every Tuesday, 10-12 (see also below) 2 credits
 - Game: long Capture The Flag (CTF) 1 additional credit
 - No seminars no home assignments

Rules of engagement – Lectures

- Format of the lectures will be discussed next week
 - Regular lectures (like this one) versus pre-recorded lectures combined with an interactive seminar
 - Interactive seminar form:
 - Your questions
 - More detailed discussion around selected topics
 - Questions through Sli.do
 - Examination questions/subjects
 - Examination will be in an Open Book format
 - on-line in IS MU
 - The first (mandatory) examination on 13th May starting at 10:00
 - Other terms as needed (for those who can't make it for serious reason)

Rules of engagement – Games and points

- Long CTF, 10 hours of a cyber game plus report to be provided afterwards (up to 25 points) May or later
- Examination (75 points) 13th May
- Total of 100 points (75 Exam, 25 Game)
- Attendance at all games is mandatory (you can't pass otherwise)
- To pass you need at least 65 points
 - The actual grading will be defined after the first examination (to collect sufficient statistically relevant data)

Resources

- Slides and recordings are available in IS
 - Also the recordings from the interactive sessions will be made available
- Recommended literature
 - Some papers and RFCs are referenced directly in the slides
 - Graig Hunt: TCP Network Administration. O'Reilly Media, Third Edition, 2002. ISBN-10: 059600297
 - Tanenbaum, A. S.: Computer Networks, Pearson, 2011. ISBN 978-0-13-255317-9
 - White, G. B.: Computer system and network security. 1st edition. CRC Press, 2017. ISBN 9781315140063
 - Stallings, W.: Cryptography and network security: principles and practice. 7th edition. Pearson, 2017. ISBN 978-1-292-15858-7
 - Messier, R. Network forensics. Wiley, 2017. ISBN 978-1-119-32828-5

Resources II

- Recommended literature (II part)
 - Jaswal, N. Hands-on network forensics: investigate network attacks and find evidence using common network forensic tools. 1st edition. Packt Publishing Ltd., 2019. ISBN 978-1-78934-452-3
 - Lee Allen: Advanced Penetration Testing for Highly-Secured Environments: The Ultimate Security Guide. Packt Publishing Ltd. 2016. ISBN13 (EAN): 9781784395810
 - Holger Karl, Andreas Willig: Protocols and Architectures for Wireless Sensor Networks. Wiley-Interscience. 2007. ISBN-10: 0470519231
 - Arquilla, J.; Ronfeldt, D. Networks and netwars: the future of terror, crime, and militancy. RAND, 2001. ISBN 0-8330-3030-2

Course Goal

- To present basic network architectures and functions
 - data transmission
 - end to end argument
 - routing
 - switching
 - . . .
- General requirements on the security and reliability
 - implication towards the architecture design
- Network architectures from the security point of view
 - reliable design also in special networks

data transmission end to end argumen routing switching

Basic network architecture and functions

- Data transmission
- End to end argument
- Routing
- Switching

Data Transmissions—Introduction

- The main goal: to ensure a transmission of bits (= the content of passed frames) between sender and receiver
- Several standards (RS-232-C, CCITT V.24, CCITT X.21, IEEE 802.x) defining electrical, mechanical, functional, and procedural characteristics of interfaces used for connecting various transmission media and devices, e.g.:
 - parameters of the transmitted signals, their meaning and timing
 - mutual relationships of control and state signals
 - connectors' wiring
 - and many many others

Services - Data Transmissions

- Bit-to-Signal Transformation
 - representing the bits by a signal electromagnetic energy that can propagate through medium
- Bit-Rate Control
 - the number of bits sent per second
- Bit Synchronization
 - the timing of the bit transfer (synchronization of the bits by providing clocking mechanisms that control both sender and receiver)
- Multiplexing
 - the process of dividing a link (physical medium) into logical channels for better efficiency
- Circuit Switching
 - · circuit switching is usually a function of the physical layer
 - (packet switching is an issue of the data link layer)

Signals

- Data are transferred (via transmission media) in the form of (electromagnetic) signals
 - the data have to be converted into the signals
- Signal = a function of time representing changes of physical (electromagnetic) characteristics of the transmission media
- Data that have to be transferred (0s and 1s) digital (binary)
- Signals spread through the transmission media analog or digital
 - some media suitable for both analog and digital transmission wired media (coaxial cable, twisted pair), optical fibre
 - some media suitable just for analog transmission ether (air)

Transmission Media

- Provides an environment for the functionality of physical layer
- Basic distinction:
 - guided (wired) media
 - provide a conduit from one device to another
 - twisted pair (LANs, up to 10 Gbps), coaxial cable, optical fibre (backbones, hundreds of Gbps), etc.
 - unguided (wire-less) media
 - transfer an electromagnetic wave without the use of physical conductor
 - the signals are broadcasted (spread) via ether (air, vacuum, water, etc.)
 - radio signals, microwave signals, infrared signals, etc.

Multiplexing

- Multiplexing a technique of sharing an available bandwidth by concurrent communication channels
 - the goal is to maximize the utilization of the media
 - applied especially for optical fibres and non-wired media



- For analog signals:
 - Frequency-Division Multiplexing (FDM)
 - Wave-Division Multiplexing (WDM)
- For digital signals:
 - Time-Division Multiplexing (TDM)

data transmission end to end argument routing switching

End to End (E2E) argument

How to provide demanded functionality in computer networks?

- End-to-End (E2E) argument
 - application demanded functionality is possible to provide with knowledge and by application
 - ⇒ if it is possible, communication protocol operations have to be defined by realization only in communication system end nodes or in the closest distance
 - in lower system levels protocol function should be implemented only if performance increases.
 - suitable for applications demanding higher degree fidelity transported data and some latency is tolerated.

Hop-by-Hop (HbH)

- repeating specific functionality on the each two-point connection is possible to obtain increasing performance
- it requires storing state information on inside network nodes ⇒ limited scalability
- useful for applications, where minimal latency is more important then transported data fidelity, (e.g. real-time applications)

Routing

- The main goal of routing is:
 - to find optimal paths
 - the optimality criterion is a metric a cost assigned for passing through a network
 - to deliver a data packet to its receiver
- The routing usually does not deal with the whole packet path
 - the router deals with just a single step to whom should the particular packet be forwarded
 - somebody "closer" to the recipient
 - so-called hop-by-hop principle
 - the next router then decides, what to further do with the received packet

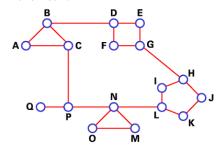
Routing – basic approaches

The basic approaches distinguished by the routing table creation/maintenance:

- static (non-adaptive)
 - manually (by hand) edited records
 - suitable for a static topology and smaller networks
- dynamic (adaptive) these respond to network changes
 - complex (usually distributed) algorithms
 - e.g.:
 - centralized a centre controls the whole routing
 - isolated every node on its own
 - distributed nodes' cooperation

Routing – mathematical view

- The routing can be seen as a problem of graph theory
- A network can be represented by a graph, where:
 - nodes represent routers (identified by their IP addresses)
 - edges represent routers' interconnection (a data link)
 - edges' value = the communication cost
 - the goal: to find paths having minimal costs between any two nodes in the network



Routing – routing algorithms' required features

Required features of any routing algorithm:

- accuracy
- simplicity
- effectiveness and scalability
 - \bullet to minimize an amount of control information ($\approx 5\%$ of the whole traffic!)
 - to minimize routing tables' sizes
- robustness and stability
 - a distributed algorithm is necessary—network composition and topology changes in time!
- fairness
- optimality
 - "What should be treated as the best path?"

Routing – basic approaches to distributed routing

Basic approaches to distributed routing:

- Distance Vector (DV) Bellman-Ford algorithm
 - info about the whole network to my neighbors only
- Link State (LS)
 - info about my neighbors to the whole network

Routing – Distance Vector

- Bellman-Ford algorithm
 - the neighboring routers periodically (or when the topology changes) exchange complete copies of their routing tables
 - based on the content of received updates, a router updates its information and increments its distance vector number
 - a metric indicating the number of hops in the network
 - i.e., "all pieces of information about the network just to my neighbors"

Routing – Link State

- The routers periodically exchange information about states of the links, to which they are directly connected
- They maintain complete information about the network topology – every router is aware of all the other routers in the network
- Once acquired, the Dijkstra algorithm is used for shortest paths computation
- I.e., "information about just my neighbors to everyone"

Packet Switching

- Packet switching refers to protocols in which messages are divided into packets before sending and each packet is transmitted individually. Once all packets forming a message arrive at the destination, they are recombined into the original message.
- Packet switching operation
 - data are transmitted in short packets, typically an upper bound on packet size is 1000 bytes.
 - each packet contains part of the user's data and some control information.
 - the control information should at least contain
 - destination address
 - source address
 - store and forward packets are received, stored briefly and sent to the next node.

Packet Switching – Advantages

- Line efficiency single node to node link can be shared by many packets over time and packets queued and transmitted as fast as possible
- Data rate conversion each station connects to the local node at its own speed
- Packets are accepted even when network is busy
- Priorities can be used

data transmission end to end argumer routing switching

Switching Technique

- Virtual Circuits
 - pre-planned route is established before any packets sent
 - call setup before the exchange (handshake)
 - all packets follow the same route and arrive in sequence
 - each packet contains a virtual circuit identifier instead of destination address
 - no routing decision required for each packet
 - clear request to drop circuit
- Datagrams
 - each packet is treated independently with no reference to packets that have gone before.
 - packets may arrive out of order
 - packets may go missing
 - up to receiver to re-order and recover from missing packets
 - more processing time per packet node
 - robust in the face of link or node failures

Circuit vs. Packet Switching

- Performance
 - propagation delay
 - transmission time
 - node delay
- Packet switching evolution
 - X.25 packet-switched network
 - router-based networking
 - switching vs. routing
 - frame relay network
 - ATM network

data transmission end to end argumer routing switching

Switching vs Routing

- Switching
 - path set up at connection time
 - simple table look up
 - table maintenance via signaling
 - no out of sequence delivery
 - lost path may lost connection
 - much faster than pure routing
 - link decision made ahead of time, resources allocated then
- Routing
 - can work as connectionless
 - complex routing algorithm
 - table maintenance via protocol
 - · out of sequence delivery likely
 - robust: no connections lost
 - significant processing delay
 - output link decision based on packet header (at every node)

General requirements on the security and reliability

- Dual network basis
- Communication protocols
- ISO/OSI and TCP/IP models

Dual network basis

- Physical and software base
- Physical base: links and physical equipment
 - not a primary subject of this lecture
- Software base: protocols and applications
 - subject of this lecture

Network (Communication) Protocols I.

- Motivated by the need to communicate among several entities (at least two)
 - entity = anything capable of sending or receiving information
- The form/method of the communication must be known to all the participating entities
 - they have to agree on a protocol

Network (Communication) Protocols II.

- The protocol defines "What" the subject of communication is, "How" the communication has to behave and "When" does it behave
- They define:
 - syntax = structure/format of data (the order in which they are presented)
 - semantics = refers to the meaning of each section of bits (how should a particular pattern to be interpreted)
 - timing = when data should be sent and how fast they can be sent
- Examples of network protocols:
 - UDP, TCP, IP, IPv6, SSL, TLS, SNMP, HTTP, FTP, SSH, Aloha, CSMA/CD, . . .

Network Protocol

- Network Protocol is a set of rules that define
 - the format of the messages exchanged among two or more communication entities
 - the order of such messages
 - the actions performed during sending/receiving that messages

Standardization

- Definition of norms/standards describing various actions, activities, forms/methods of communication, etc. (not only in IT)
- Main goals:
 - quality
 - security
 - compatibility
 - interoperability
 - portability
- Standards fall into two categories:
 - de facto standards that have not been approved by an organized body but have been adopted as standards through widespread use (they are often established originally by manufacturers)
 - de iure standards legislated by an officially recognized body

Standardization organizations in IT

• ISO, ITU-T, ANSI, IEEE, IETF (RFCs), IEC, etc.

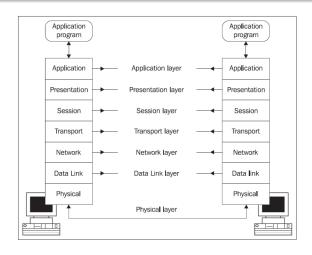
ISO/OSI Model I

- 7-layer model proposed by OSI to ensure compatibility and interoperability of communication systems developed by various vendors
- The purpose of layered architecture:
 - each layer is responsible for particular functionality
 - it adds some control information to the data in order to do its job
 - each layer communicates just with its neighbours
 - each layer uses the services provided by the lower layer and provides its services to the higher layer
 - the functionality is isolated in the particular layer (once a layer changes, just the neighbouring layers have to adapt to such a change)

ISO/OSI Model II

- "Logical" communication
 - between the peer layers on the communicating entities
- Physical communication
 - the data must pass through all the lower layers
- The layers are just an abstraction the real implementations are more or less different
- 7 layers not really accepted/implemented ⇒ TCP/IP model

ISO/OSI Model vs. TCP/IP Model



Introduction

- Provides the functionality for an interaction with transmission media
- Provides services for the Data Link Layer
 - the Data Link Layer passes/obtains data to/from the Physical Layer in the form of 0s and 1s organized into frames
 - the Physical Layer transforms the streams of bits (from frames) into *signals* spread through the transmission media
- Controls the transmission media; for example, decides about:
 - sending/receiving the data (signals)
 - data transformation (coding) into signals
 - the number of logical channels simultaneously transferring data from various sources

Service

- Bit-to-Signal Transformation
 - representing the bits by a signal electromagnetic energy that can propagate through medium
- Bit-Rate Control
 - the number of bits sent per second
- Bit Synchronization
 - the timing of the bit transfer (synchronization of the bits by providing clocking mechanisms that control both sender and receiver)
- Multiplexing
 - the process of dividing a link (physical medium) into logical channels for better efficiency
- Circuit Switching
 - circuit switching is usually a function of the physical layer
 - (packet switching is an issue of the data link layer)

Signals

- Data is transferred (via transmission media) in the form of (electromagnetic) signals
 - the data have to be converted into the signals
- Signal = a function of time representing changes of physical (electromagnetic) characteristics of the transmission media
- Data that have to be transferred (0s and 1s) digital (binary)
- Signals spread through the transmission media analog or digital
 - some media suitable for both analog and digital transmission wired media (coaxial cable, twisted pair), optical fibre
 - some media suitable just for analog transmission ether (air)

Multiplexing

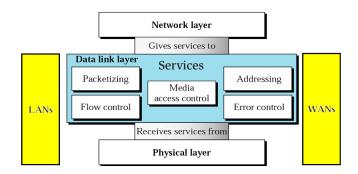
- Multiplexing a technique of sharing an available bandwidth by concurrent communication channels
 - the goal is to maximize the utilization of the media
 - applied especially for optical fibres and non-wired media



- For analog signals:
 - Frequency-Division Multiplexing (FDM)
 - Wave-Division Multiplexing (WDM)
- For digital signals:
 - Time-Division Multiplexing (TDM)

Introduction

- Receives packets (being passed from the Network Layer) and transforms them into frames
- In cooperation with the Physical layer ensures the transmission of frames between communicating devices interconnected with a (shared) transmission media
 - i.e., just the local (inside a segment) delivery (LAN)
- Ensures the transmission reliability between these devices
- Ensures the flow control in order to avoid receiver congestion
- Controls the access of the devices to shared media (Medium Access Control)



properties

- Framing
 - the incoming packets (being passed from the Network Layer) are encapsulated into frames
- Addressing
 - provides the addresses of physical layer entities physical/MAC addresses
 - frames contain source and destination addresses of communicating entities

contro

- Error Control
 - it's not possible to eliminate the errors occurring on the physical layer
 - L2 layer ensures the required level of reliability of the data link (error detection and correction)
- Flow Control
 - prevents the receiver congestion
 - stop-and-wait mechanism, sliding-window mechanism, . . .
- Medium Access Control MAC
 - necessary in environments, where the transmission media is shared by several entities
 - eliminates or mitigates collisions caused by multiple (concurrent) transmissions

Error Contro

- A concept of redundancy is used
 - sender adds bits whose value is a function of transmitted data
 - receiver calculates the same function and if the values differ, it detects (tries to repair) an error
 - when using error detection only (or if the error is non-repairable), the receiver may request the sender to repeat the transmission
- Error Detection, Automatic Request for Retransmission (ARQ)
 - error detection and transmission repetition guarantee
 - suitable for little-lossy transmission media
 - even/odd parity, Cyclic Redundancy Check (CRC), etc.

Error Contro

- Forward Error Correction (FEC)
 - error detection and attempts to data correction (using redundant data)
 - suitable for lossy transmission media (especially with high transmission latency)
 - e.g., Hamming code
 - for details see PV169: Communication Systems Basics

L2 – Data Link Layer Medium Access Control (MAC)

- The functionality responsible for coordination of multiple devices' access to shared transmission media
- The goal: the elimination of collisions caused by concurrent transmissions (emissions)
 - i.e., concurrent transmissions to a shared transmission environment
- Medium access protocols:
 - random-access protocols Aloha, CSMA/CD, CSMA/CA
 - controlled-access protocols based on reservations, polling, tokens, etc.
 - channelization protocols (multiplex-oriented access) FDMA, TDMA, etc.

Introduction

- Provides services for the *Transport Layer*:
 - receives *segments* from the Transport Layer and transforms them into *packets*
 - in cooperation with the Data Link Layer ensures the packets' transmission between communicating nodes (even between different LANs)
- Logically joins independent LAN networks
 - the upper layers are provided with an illusion of just a single wide-area network (WAN)
- Allows unique identification (addressing) of every host/device on the Internet
- Ensures routing of passing packets
- In cooperation with the Data Link Layer associates the L3-addresses with the L2/MAC-addresses (and vice versa)

Services

- Internetworking
 - logical gluing of heterogeneous physical networks together to look like a single network (from the upper layers' point of view)
 - by such an interconnection, an internetwork (shortly Internet) is created
 - an illusion of a uniform environment provided by a single wide-area network

Services I

- Packetizing
 - segments (payload) are transformed into packets
- Fragmentation
 - a technique to solve the problem of heterogeneous MTUs –
 when a packet is larger than the MTU of the network over
 which it must be sent, it is divided into smaller fragments
 which are each sent separately
- Addressing
 - the entity addresses used on the network layer so-called *IP* addresses, unique throughout the whole network
 - packets contain source and destination addresses of communicating entities

Services II

- Address Resolution
 - ARP, RARP protocols
- Routing
 - the process of selecting paths in a network along which to send network traffic from a source to a particular destination
- Control Messaging
 - providing basic information about unavailability to deliver a packet, about a network/host state, etc. – ICMP protocol

L4 – Transport Layer

Introduction

- Provides its services to the *Application Layer*:
 - obtains data coming from sending application and transforms them into *segments*
 - delivers received segments to the destination application
- In cooperation with the network layer ensures data (segments) delivery between communicating applications/processes
 - providing transmission reliability, if required
 - provides them with a logical communication channel
 - an illusion of direct physical interconnection
 - so-called process-to-process delivery
- The lowest layer providing so-called end-to-end services
 - the headers generated on the sender's side are interpreted "only" on the receiver's side
 - the transport layer data are seen by routers as a payload of transmitted packets

L4 – Transport Layer

Service

- Packetizing
 - the data provided by an application are transformed into packets (having a transport header added)
- Connection Control
 - connection-oriented and connectionless services
- Addressing
 - the addresses of transport layer entities (= network applications/services) - so-called ports
 - the packets contain source and destination ports (an identification of source and destination application)
 - an application is uniquely identified in the network by the pair IP_address:port

L4 – Transport Layer

Service I

- Connection Reliability
 - Flow Control and Error Control
 - provided on the node-to-node principle by lower layers, L4 provides it on the end-to-end principle
 - ensures a reliability over best-effort service (IP)
- Congestion Control and Quality of Service (QoS) guarantee

L7 – Application Layer

Introduction

- Provides services to users:
 - application programs specific for a particular purpose
 - e.g., electronic mail, WWW, DNS, etc. etc.
 - applications = the main reason for computer networks existence

L7 – Application Layer

Introduction I

- Comprises of network applications/programs and application protocols
 - application protocols (HTTP, SMTP, etc.) are parts of network applications (web, email)
 - they are not applications on their own
 - the protocols define a form of communication between communicating applications
 - application protocols define:
 - types of messages, which the applications exchange (request/response)
 - messages' syntax
 - messages' semantics (a semantics of particular fields)
 - rules, when and how the messages are exchanged

Redundancy principle in network design

- Basic principle in Nature
 - duplication important viscus in animal's bodies e.g. kidneys
- Basic principle in networks
 - topology (see topology of CESNET2 network)
 - parts of protocols (CRC on several layers)

Wireless Ad-hoc Networks

Wireless Ad-hoc Network

- A collection of autonomous nodes that communicate with each other by forming a multihop radio network and maintaining connectivity in a decentralized manner
 - each node functions as both a host and a router
 - the control of the network is distributed among the nodes
 - the network topology is (in general) dynamic
 - the connectivity among the nodes may vary in time due to node departures, new node arrivals, and the nodes' mobility
 - ⇒ a need for efficient routing protocols that allow the nodes to communicate over multihop paths in an efficient way
- These networks pose many complex issues ⇒ there are many open problems for research
 - without a central infrastructure, things become much more difficult

Wireless Ad-hoc Networks Advantages

- Very fast construction
 - no need to establish wired connections
- Resilient
 - no single point of failure, such as a base station
- Spectrally more efficient than cellular networks
 - every node can communicate with any other node (sometimes even simultaneously), so nodes can make better use of the channel

Wireless Ad-hoc Networks

Problems arise due to:

- lack of a central entity for network organization
 - the participating nodes must organize themselves into a network
 - self-organization is a must
- limited range of wireless communication
 - data have to be delivered over a path involving multiple nodes
 - ⇒ mechanisms for dynamic path identification and management are required
- mobility of participants
 - the network nodes may be allowed to move in time and space
 - the network quality depends on the speed to adapt to new topologies

Wireless Ad-hoc Networks

Issues

- Among others, the following issues have to be addressed:
 - medium access control no base station can assign transmission resources (it must be decided in a distributed fashion)
 - routing finding a route from one participant to another

Wireless Sensor Networks

Importance of an Energy-efficient Operation

- Often (but not always), the participants in an ad-hoc network (not only sensor network) draw energy from batteries
- It is desirable to sustain a long run time for:
 - individual nodes/devices
 - the network as a whole
 - usually, application demands do not bother with individual nodes, as long as the global application-dependent objective can still be fulfilled
- Employed networking protocols have to take the limited energy into account and behave in an energy-efficient way
 - e.g., use routes with low energy consumption (energy/bit)
 - e.g., take available battery capacity of devices into account
 - How to resolve conflicts between different optimizations?
- Some form of recharging or energy scavenging from the environment is often used to increase the available energy

Wireless Sensor Networks

Required functionality and constraints

- Available energy
 - sensor nodes are operated by batteries that provide limited energy for the node
- Processing power
 - employed micro controllers usually provide very limited processing performance (due to size and energy restrictions)
- Memory and storage
 - the characteristics of the available memory usually correlate with the size of the micro controller
- Bandwidth and throughput
 - wireless radio transceivers are optimized for low-energy operation
 ⇒ they provide a relatively small bandwidth to the application

Wireless Sensor Networks

Required functionality and constraints II

- Reliability
 - depending on the application scenario, the demands for the reliability (both communication reliability and error-proneness of the hardware) can strongly differ
- Addressing
 - typically, off-the-shelf sensor nodes do not have a globally unique address pre-programmed

 networking mechanisms must either dynamically allocate unique addresses or even abandon address-based techniques
- Scalability
 - a primary constraint the scalability of employed methods and algorithms

$\mathsf{Recapitulation}$

- Course organization
- Course overview
 - basic network functions
 - data transmission, E2E argument, routing and switching
 - general requirements on the security and reliability
 - \bullet implications towards the architecture design, ISO/OSI and TCP/IP models
 - reliable design of selected networks
 - sensor, mobile