

Lecture 7 LOW-LEVEL DESIGN AND IMPLEMENTATION

PB007 Software Engineering I Faculty of Informatics, Masaryk University Fall 2017



Outline



♦ Low-level design♦ Implementation issues

 \diamond UML Interaction diagrams





Low-level Design

Lecture 7/Part 1



B. Bühnová, FI MU, PB007



Purpose:

- Include all code-level details into the model
- Decide how exactly the system shall be implemented
- ♦ Typically an implicit part of implementation

♦ Techniques

- Design patterns
- SOLID principles
- Guidelines for dependable/testable/.. programming





- A design pattern is a way of reusing abstract knowledge about a problem and its solution in object-oriented world.
 - Pattern descriptions make use of object-oriented characteristics such as inheritance, polymorphism and interface realization.
- A pattern is a description of the problem and the essence of its solution.
 - Not a concrete design but a template for a design solution that can be instantiated in different ways.
- It should be sufficiently abstract to be reusable in different settings.



ad hy Grady Boosth

♦ Observer pattern

Creational

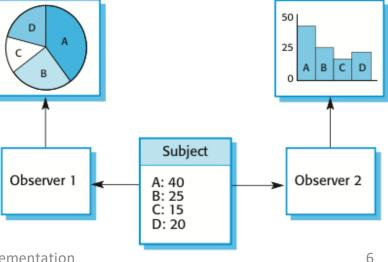
- Separates the display of object state from the object itself when multiple displays of state are needed.
- Behavioral pattern

Structural Behavioral

- \diamond Introduced in a book by GoF in 1995
- ♦ Collection of 23 classic software design patterns divided into three groups:



UML 2 AND THE UNITAR PROCESS

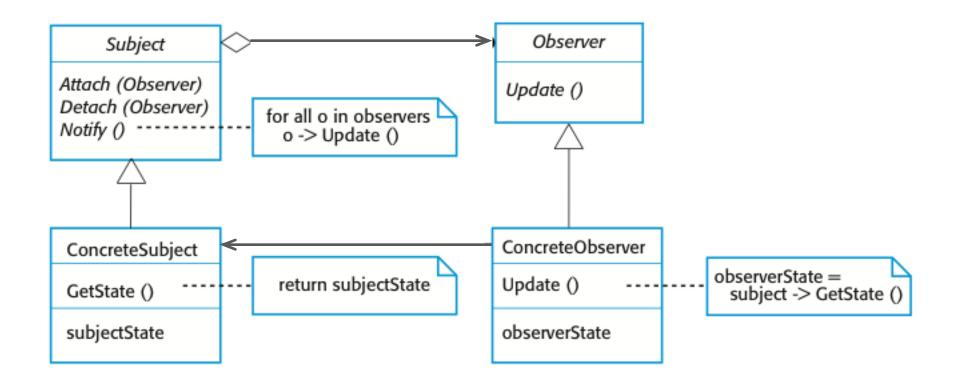




The "Gang of Four" design patterns

A UML model of the Observer pattern









Be aware that any design problem you are facing may have an associated pattern that can be applied.

- Tell several objects that the state of some other object has changed (Observer pattern).
- Tidy up the interfaces to a number of related objects that have often been developed incrementally (Façade pattern).
- Allow classes with incompatible interfaces to work together by wrapping a new interface around that of an already existing class (Adapter pattern).
- Reduce the cost of creating and manipulating a large number of similar objects (Flyweight pattern).
- Restrict object creation for a class to only one instance (Singleton pattern).





- The "first five principles" identified by Robert C. Martin in the early 2000s that stand for five basic principles of object-oriented programming and design.
- \diamond Single responsibility
- \diamond **O**pen/closed
- ♦ Liskov substitution
- ♦ Interface segregation
- \diamond **D**ependency inversion



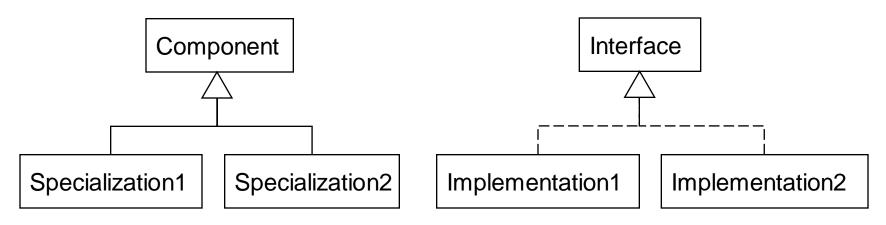


- The principle states that every class should have a single responsibility, and that responsibility should be entirely encapsulated by the class.
- A responsibility can be understood as a reason to change, so a class or module should have one, and only one, reason to change.
- As an example, consider a module that compiles and prints a report. Such a module can be changed for two reasons – because the **content** or the **format** changes.
 - If there is a change to the report compilation process, there is greater danger that the printing code breaks.





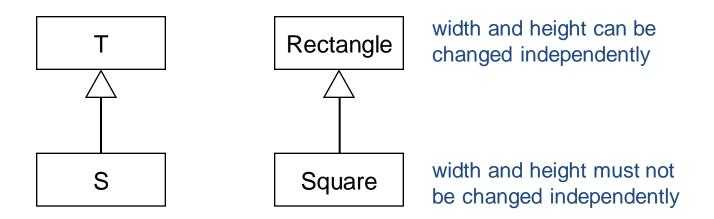
- The principle states that software entities (classes, modules, functions, etc.) should be **open for extension**, but **closed for modification**.
- Use inheritance and interfaces to avoid code changes when extending system functionality.







The principle states that, in a computer program, if S is a subtype of T, then objects of type T may be replaced with objects of type S without altering any of the desirable properties of that program (correctness, task performed, etc.).








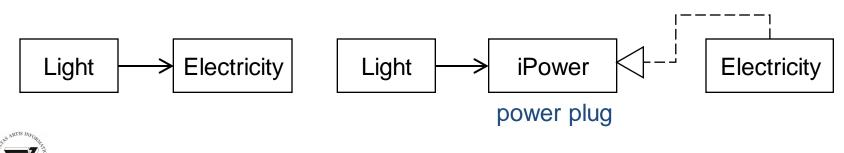
The principle states that no client should be forced to depend on methods it does not use.

- ISP splits large interfaces into smaller and more specific "role" interfaces so that clients will only have to know about the methods that are of interest to them.
- ♦ ISP is intended to keep a system decoupled and thus easier to refactor, change, and redeploy.





- The principle refers to a specific form of decoupling where conventional dependency relationships established from high-level modules to low-level modules are inverted. The principle states:
- A. High-level modules should not depend on low-level modules. Both should depend on abstractions.
- B. Abstractions should not depend upon details. Details should depend upon abstractions.






A handbook of agile software craftsmanship

\diamond Guidelines for:

- Meaningful names
- Functions
- Comments
- Formatting
- Objects and data structures
- Error handling
- Concurrency
- … and others

Smells and heuristics







- Design patterns and programming principles help us to implement specific functionality while maintaining high code quality
 - Respect of design patterns and principles improves system maintainability
- What if also other non-functional qualities are of high importance?
- Are there any "patterns" for dependability, performance, testability, etc.?





- 1. Limit the visibility of information in a program
- 2. Check all inputs for validity
- 3. Provide a handler for all exceptions
- 4. Minimize the use of error-prone constructs
- 5. Provide restart capabilities
- 6. Check array bounds
- 7. Include timeouts when calling external components
- 8. Name all constants that represent real-world values



Limit the visibility of information in a program



- Program components should only be allowed access to data that they need for their implementation.
- This means that accidental corruption of parts of the program state by these components is impossible.
- You can control visibility by making data representation private and only allowing access to the data through predefined operations such as get() and set().





♦ Range checks

• Check that the input falls within a known range.

\diamond Size checks

Check that the input does not exceed some maximum size e.g.
40 characters for a name.

♦ Representation checks

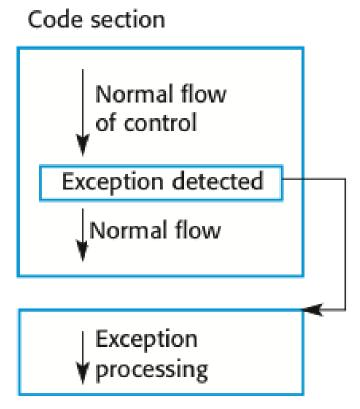
 Check that the input does not include characters that should not be part of its representation e.g. names do not include numerals.

\diamond Reasonableness checks

 Use information about the input to check if it is reasonable rather than an extreme value.



- A program exception is an error or unexpected event.
- Exception handling constructs allow for such events to be handled without the need for continual status checking to detect exceptions.



Exception handling code







- Exception handling is a mechanism that implements some level of **fault tolerance**.
- ♦ Exception handling strategies delegate responsibility to:
 - Caller. Signal to a calling component that an exception has occurred and provide information about the type of exception.
 - Callee. Carry out some alternative processing to the processing where the exception occurred. This is only possible where the exception handler has enough information to recover from the problem that has arisen.
 - Controller. Pass control to a run-time support system to handle the exception.





- ♦ Parallelism
 - Can result in unforeseen interaction between processes.
- \diamond Recursion
 - Errors in recursion can cause memory overflow.
- \diamond Aliasing
 - Using more than 1 name to refer to the same state variable.
- ♦ Floating-point numbers
 - Inherently imprecise, leading to invalid comparisons.
- ♦ Interrupts
 - Interrupts can cause a critical operation to be terminated.
- ♦ Goto statements, pointers, dynamic memory allocation





- ♦ For systems that involve long transactions or user interactions, you should always provide a restart capability that allows the system to restart after failure without users having to redo everything that they have done.
- \diamond Restart depends on the type of system
 - Keep copies of forms so that users don't have to fill them in again if there is a problem
 - Save state periodically and restart from the saved state





- In some programming languages, such as C or C++, it is possible to address a memory location outside of the range allowed for in an array declaration.
- This leads to the well-known 'buffer overflow' vulnerability where attackers write executable code into memory by deliberately writing beyond the top element in an array.
- If your language does not include bound checking, you should therefore always check that an array access is within the bounds of the array.



Include timeouts when calling external components



- In a distributed system, failure of a remote computer can be 'silent' so that programs expecting a service from that computer may never receive that service or any indication that there has been a failure.
- To avoid this, you should always include timeouts on all calls to external components.
- After a defined time period has elapsed without a response, your system should then assume failure and take whatever actions are required to recover from this.



Name all constants that represent real-world values



- Always give constants that reflect real-world values (such as tax rates) names rather than using their numeric values and always refer to them by name
- ♦ You are less likely to make mistakes and type the wrong value when you are using a name rather than a value.
- This means that when these 'constants' change (for sure, they are not really constant), then you only have to make the change in one place in your program.





Reduce the resources required for processing individual algorithms or computations.

- Increase computational efficiency.
- Reduce computational overhead.
- \diamond Reduce the number of processed computations.
 - Cache results of repeated computations.
 - Manage the frequency of event processing.
 - Batch data for processing (e.g. within backup activities).
- \diamond Control the use of resources.
 - Bound execution times and queue sizes, assign priorities.
 - Schedule non-urgent resource usage to off-peak hours.





Implementation Issues

Lecture 7/Part 2



Chapter 7 Design and implementation

Implementation issues



♦ Reuse

Software composition from existing components. Integration of diverse systems.

Configuration management

Keeping track of different versions, continuous integration&delivery.

\diamond Variability of devices

Mobile devices, wearables, IoT. Multi-platform development.

The right technology and tools

- \diamond Code size and complexity
- \diamond Cloud computing, big data





♦ The object level

- At this level, you directly reuse objects from a library rather than writing the code yourself.
- ♦ The component level
 - Components are collections of objects and object classes that you reuse in application systems.
- \diamond The system level
 - At this level, you reuse entire application systems.
- \diamond The abstraction level
 - At this level, you don't reuse software directly but use knowledge of successful abstractions in the design of your software.





- Version management, where support is provided to keep track of the different versions of software components.
 Version management systems include facilities to coordinate development by several programmers.
- System integration, where support is provided to help developers define what versions of components are used to create each version of a system. This description is then used to build a system automatically by compiling and linking the required components.
- Problem tracking, where support is provided to allow users to report bugs and other problems, and to allow all developers to see who is working on these problems and when they are fixed.





- When developing software, you should always consider the possibility of reusing existing software, either as components, services or complete systems.
- Configuration management is the process of managing changes to an evolving software system. It is essential when a team of people are cooperating to develop software.
- Seware of huge variability in devices, technology, tools and get familiar with them at least on the general level to know which to choose.





Interaction Diagrams

Lecture 7/Part 3



© Clear View Training 2010 v2.6

Interaction diagrams



♦ Sequence diagrams

- Emphasize time-ordered sequence of message sends
- Show interactions arranged in a time sequence
- Are the richest and most expressive interaction diagram
- Do not show object relationships explicitly these can be inferred from message sends

♦ Communication diagrams

- Emphasize the structural relationships between objects
- Use communication diagrams to make object relationships explicit

♦ Timing diagrams

Emphasize the real-time aspects of an interaction

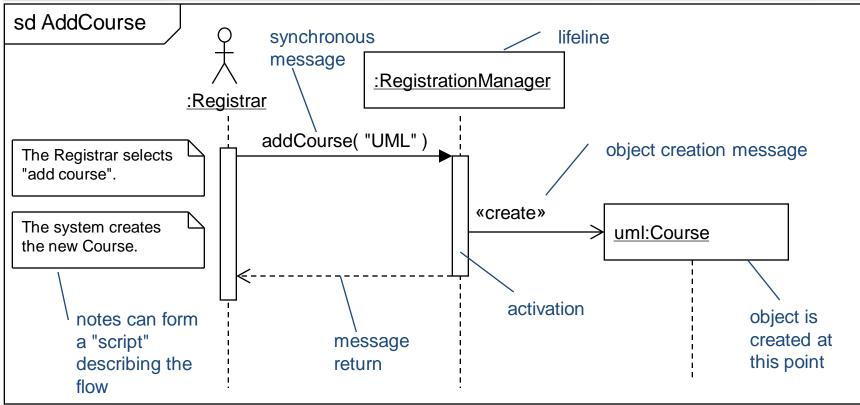
♦ Interaction overview diagrams

 Show how complex behavior is realized by a set of simpler interactions (discussed earlier together with Activity diagrams)



Sequence diagram syntax





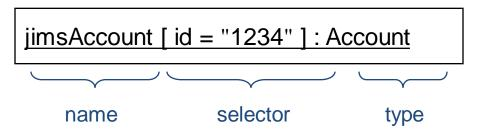
Interactions are captured via lifelines (participants in the interaction) and \diamond **messages** (communications between lifelines)



Activations indicate when a lifeline has focus of control - they are often omitted from sequence diagrams

Lifelines





- \diamond A lifeline represents a single participant in an interaction
 - Shows how a classifier instance may participate in the interaction
- \diamond Lifelines have:
 - name the name used to refer to the lifeline in the interaction
 - selector a boolean condition that selects a specific instance
 - type the classifier that the lifeline represents an instance of
- \diamond They must be uniquely identifiable within an interaction by name, type or both
- $\diamond\,$ The lifeline has the same icon as the classifier that it represents





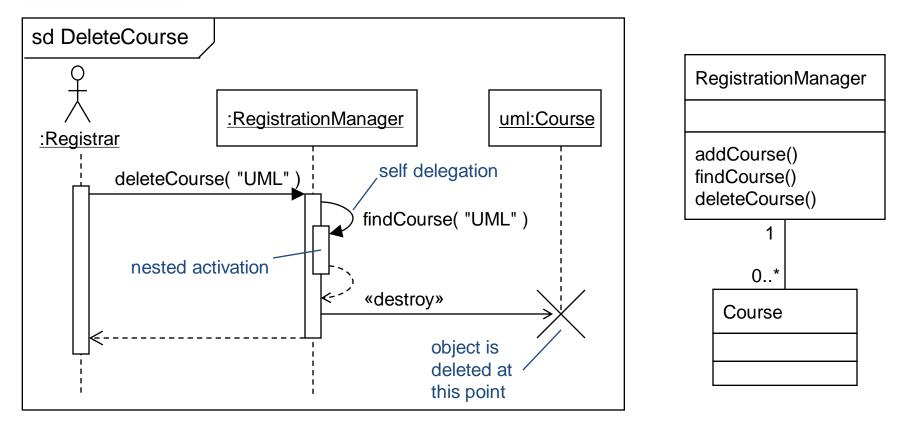


♦ A message represents a communication between two lifelines

arrow type	type of message	semantics
	synchronous message	calling an operation synchronously the sender waits for the receiver to complete
>	asynchronous send	calling an operation asynchronously, sending a signal the sender does not wait for the receiver to complete
<	message return	returning from a synchronous operation call the receiver returns focus of control to the sender
>:A	creation	the sender creates the target
	destruction	the sender destroys the receiver
$ \longrightarrow $	found message	the message is sent from outside the scope of the interaction
	lost message	the message fails to reach its destination
	C	Clear View Training 2010 v2.6 37



Deletion and self-delegation



 \diamond Self delegation is when a lifeline sends a message to itself

Generates a nested activation



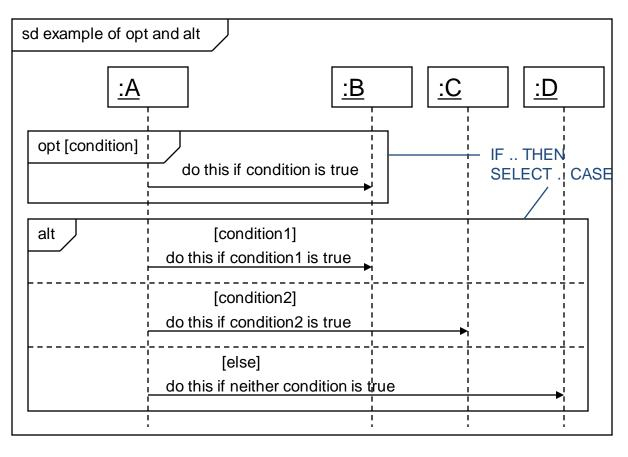
Combined fragments – opt and alt

♦ OPT semantics:

 single operand that executes if the condition is true

♦ ALT semantics:

- two or more operands each protected by its own condition
- an operand executes if its condition is true
- use else to indicate the operand that executes if none of the conditions are true









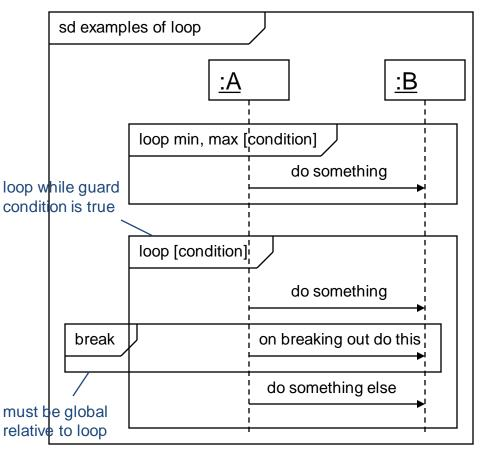
Combined fragments – loop and break

♦ LOOP semantics:

 Loop min times, then loop (max – min) times while condition is true

♦ LOOP syntax:

- A loop without min, max or condition is an infinite loop
- condition can be
 - Boolean expression
 - Plain text expression provided it is clear!
- ♦ Break specifies what happens when the loop is broken out of:
 - The break fragment executes
 - The rest of the loop after the break does not execute
- The break fragment is outside the loop and so should overlap it as shown





Loop idioms



type of loop	semantics	loop expression
infinite loop	keep looping forever	loop *
for i = 1 to n {body}	repeat (n) times	loop n
while(booleanExpression) {body}	repeat while booleanExpression is true	loop [booleanExpression]
repeat {body} while(booleanExpression)	execute once then repeat while booleanExpression is true	loop 1, * [booleanExpression]
forEach object in collection {body}	Execute the loop once for each object in a collection	loop [for each object in collection]
forEach object in ObjectType {body}	Execute the loop once for each object of a particular type	loop [for each object in :ObjectType]



The rest of the operators

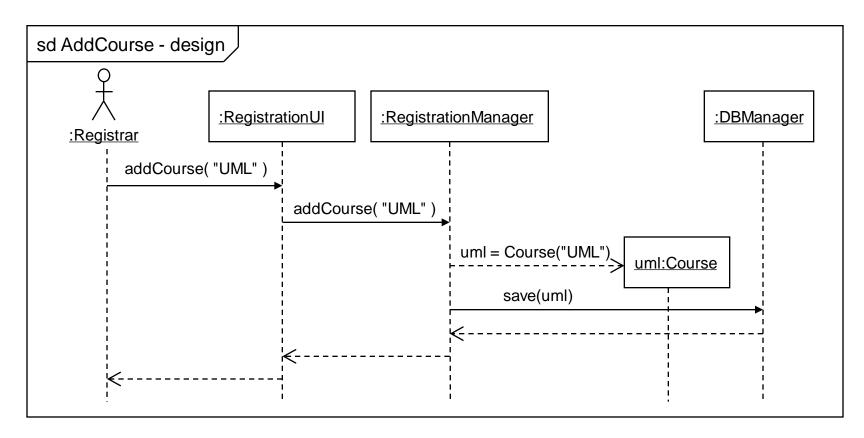


operator	long name	semantics
par	parallel	Both operands execute in parallel
seq	weak sequencing	The operands execute in parallel subject to the constraint that event occurrences on the same lifeline from different operands must happen in the same sequence as the operands
ref	reference	The combined fragment refers to another interaction
strict	strict sequencing	The operands execute in strict sequence
neg	negative	The combined fragment represents interactions that are invalid
critical	critical region	The interaction must execute atomically without interruption
ignore	ignore	Specifies that some messages are intentionally ignored in the interaction
consider	consider	Lists the messages that are considered in the interaction (all others are ignored)
assert	assertion	The operands of the combined fragments are the only valid continuations of the interaction









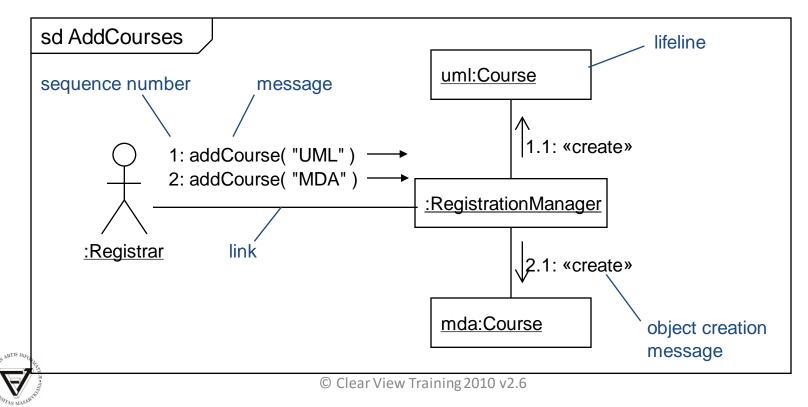
Could you draw a UML Class diagram corresponding to the sequence diagram above?





44

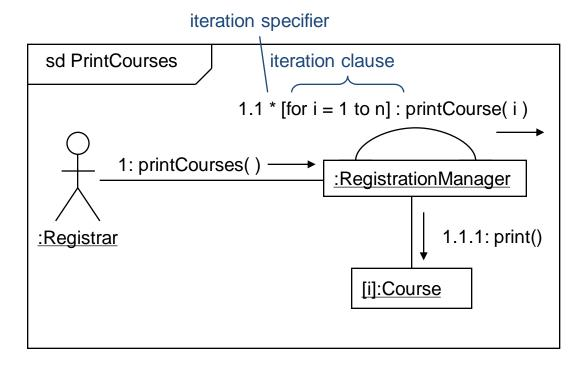
- Communication diagrams emphasize the structural aspects of an interaction - how lifelines connect together
 - Compared to sequence diagrams they are semantically weaker
 - Object diagrams are a special case of communication diagrams



Iteration



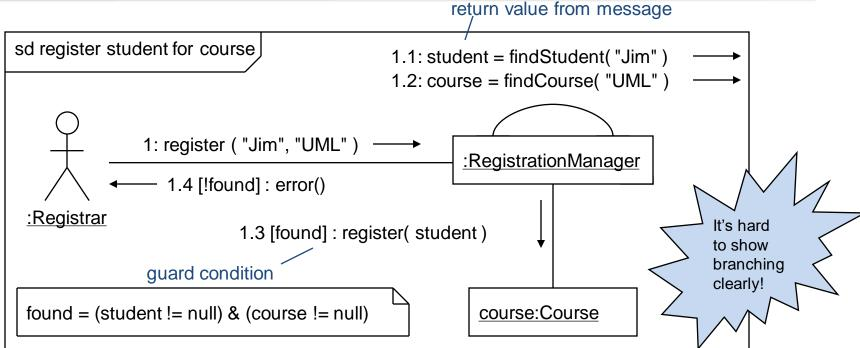
- Iteration is shown by using the iteration specifier (*), and an optional iteration clause
 - There is no prescribed UML syntax for iteration clauses
 - Use code or pseudo code
- ♦ To show that messages are sent in parallel use the parallel iteration specifier, *//





Branching





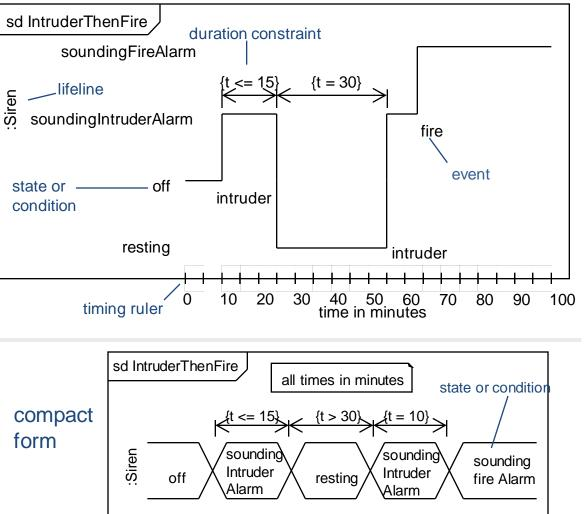
- A Branching is modelled by prefixing the sequence number with a guard condition
 - There is no prescribed UML syntax for guard conditions
 - In the example above, we use the variable found. This is true if both the student and the course are found, otherwise it is false



Timing diagrams



- ♦ Emphasize the real-time aspects of an interaction
- Used to model timing constraints
- Lifelines, their states or conditions are drawn vertically, time horizontally
- It's important to state the time units you use in the timing diagram

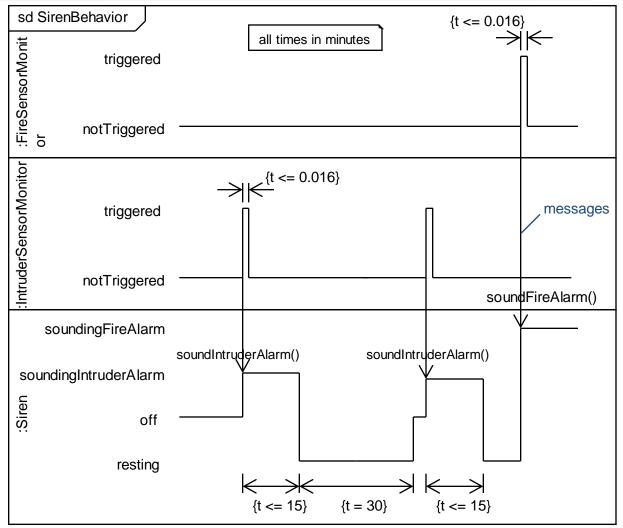




Messages on timing diagrams



- You can show messages between lifelines on timing diagrams
- ♦ Each lifeline has its own partition







- \diamond There are four types of interaction diagrams:
 - Sequence diagrams emphasize time-ordered sequence of message sends
 - Communication diagrams emphasize the structural relationships between lifelines
 - Timing diagrams emphasize the real-time aspects of an interaction
 - Interaction overview diagrams show how complex behavior is realized by a set of simpler interactions; presented together with Activity diagrams

