Biometrics 1 Intro & fingerprints



PV181 Laboratory of security and applied cryptography Seminar 20. 11. 2019

Agáta Kružíková, 409782@mail.muni.cz Martin Ukrop, mukrop@mail.muni.cz



Centre for Research on Cryptography and Security

crocs.fi.muni.cz

Lecture structure

Seminar 1

- 1. Introduction
- 2. Fingerprints
- 3. Seminar activity
 - Fake fingerprints
- 4. Homework
 - Report on selected biometric system

Seminar 2

- 1. Face recognition
- 2. Seminar activity
 - Face biometricSWOT analysis
- 3. Homework
 - Age estimation

Project Citizen K.

- 2010 "art" project by **ZTOHOVEN**
- 12 people had their Czech ID cards re-issued with morphed photographs
 - Similar haircut & style
 - Photos 50% themselves,
 50% someone else
 - In 2010 you brought your own photo for the ID card



CRତCS



Using someone else's identity for several months

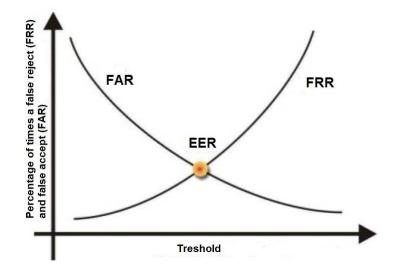
 Wedding, gun licence, pilot licence, bank operations, out-of-Schengen travel, elections, ...

PS: Czech documentary can be legally streamed for 60 Kč

Biometrics – introduction

- Authentication based on:
 - something I know (e.g. password)
 - something I have (e.g. access card)
 - something I am (e.g. fingerprint)
- Never 100% match

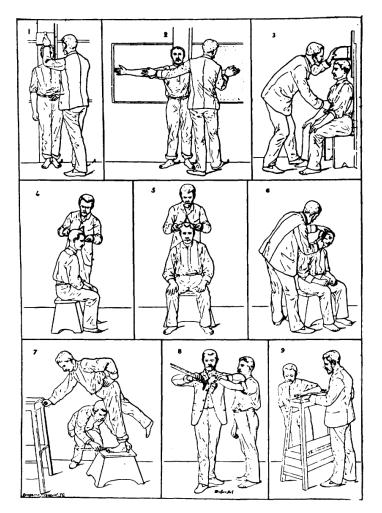
 FAR (false acceptance rate)
 FRR (false rejection rate)



crocs.fi.muni.cz

The beginning of anthropometry

- The Bertillon system (1882)
- 5–9 stable body features
 - Head length & breath
 - Middle finger & foot length
 - Cubit length
- Categorization
 - small/medium/large
 - In total: 243 bins



Basic criteria for biometrics

- Uniqueness (sufficiently different across population)
- Universality (everybody has it)
- **Permanence** (invariant in the period of time)
- Collectability (possible to measure and digitalize it)
- **Performance** (recognition accuracy should good)
- Acceptability (individuals should be OK to present it)
- Circumvention (hard to fake)

CROCS

Biometrics now (optimistic)

- Smartphones
 - Fingerprints, face
- Passports
 - Fingerprints, face
- Contract signing
 - Signature
- Nuclear power plants :-)
 - Dukovany use hand geometry



Biometrics now (pessimistic)

• Fingerprint reader EULA: The biometric (fingerprint reader) feature in this device is NOT a security feature and is intended to be used for convenience only. It should not be used to access corporate networks or protect sensitive data, such as financial information.

- Other problems
 - Unencrypted transfer,
 liveness detection, ...



Biometrics soon (maybe?)

- MasterCard's Identity Check Mobile
 - Prove holder's identity by fingerprint/selfie
 - Blinking/nodding as liveness testing
 - Being introduced in 12 EU countries
 - Supported by Alibaba e-shop
- "Selfies to kill off passwords 'in five years" says MasterCard in 2015.
- Still not broadly used.

http://newsroom.mastercard.com/eu/press-releases/mastercard-makesfingerprint-and-selfie-payment-technology-a-reality/

CRତCS

Less-used biometrics: Physiological

- Cardiac signature (for Pentagon)
 - Laser-based system
 - Identifying people at a distance 200m and more
- Hand vein pattern
- Ear shape
- DNA
- Crazy ideas:
 - Scent/odor
 - Bum detection

Less-used biometrics: Behavioral

- Keystrokes
- Signature dynamics
- Voice
 - used by Česká spořitelna
- Walking dynamics
 - tried by police in China
- Indoor movements
 - more than two WiFI devices
 - possible future: monitor emotions and behavior patterns

Biometrics in the future (combined?)



Biometrics – basic problem?

Biometrics are not secret!

And cannot be changed...

crocs.fi.muni.cz

Authentication types

Verification

- One to one.
- Determines if person is who he claims to be.

Identification

- One to many.
- Search entire database.
- Determine identity of person.

What could go wrong?

Commercial vs. forensic use

Commercial

- Low precision
- Enrollment can be repeated
- Only extracted characteristics saved
- Fast and automatic

Forensic

- High precision
- Enrollment just once
- Full biometric data saved
- Slower, expert interventions may be necessary

How much do you trust biometrics?

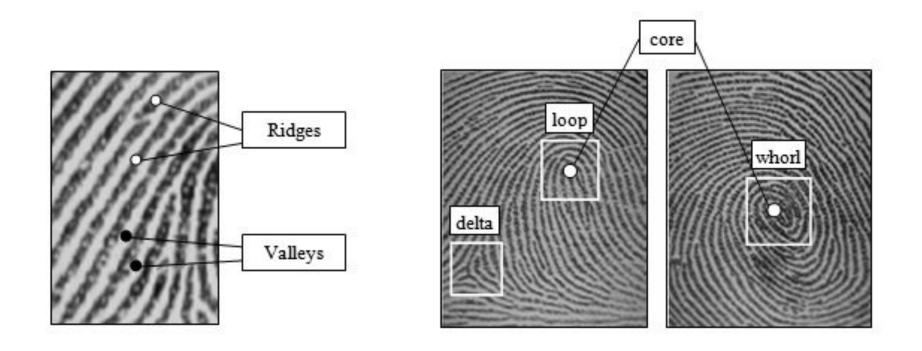
Would you use biometric authentication

- ... to access the library?
- ... to log in to your work computer?
- ... to do money transactions?
- ... to secure the Declaration of Independence?

Fingerprints

Theory, technology, news, ...

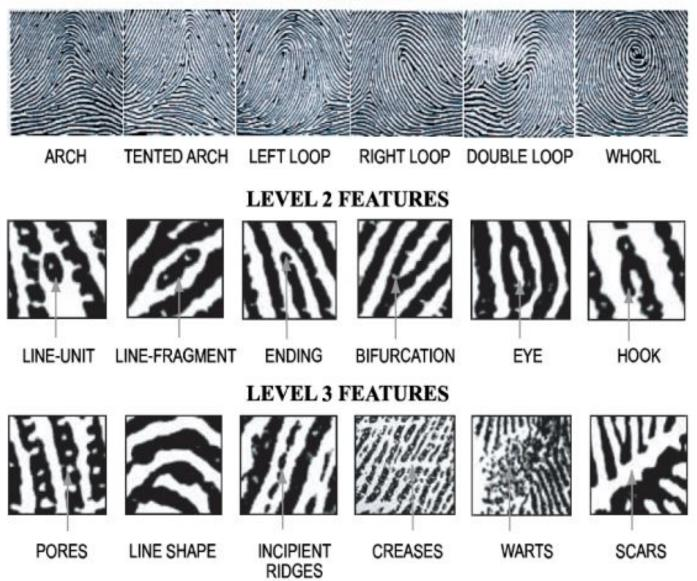
Fingerprint characteristics



crocs.fi.muni.cz

CROCS

LEVEL 1 FEATURES



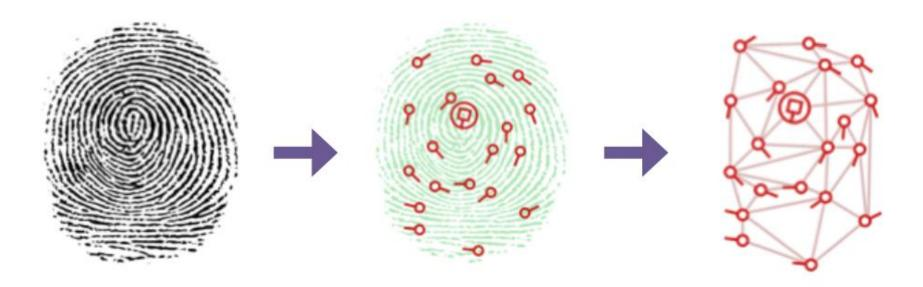
crocs.fi.muni.cz

Fingerprint minutiae

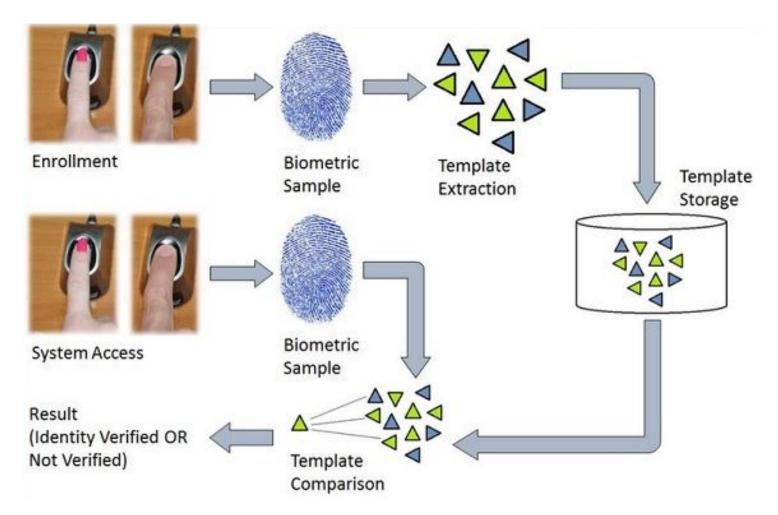
Biometric

Minutia Points

Minutia Map



Fingerprint authentication




crocs.fi.muni.cz

CRତCS

Fingerprint readers

- Various sensor types
 - Optical, capacitive, thermal, ...
- Smartphone readers
 - Partial scanning (fewer unique features)
 - Liveness still an issue
- iPhone
 - In-screen fingerprint technology in the future?

Latent fingerprints



Attacks and liveness detection

- Attacks
 - Latent fingerprints, replay attacks, fake features, ...
- Liveness detection (!)
 - Testing the finger reaction to sensor stimuli
 - Temperature measurement
 - Skin resistance measurement
 - Pulse/blood flow measurement

CROCS

News: TAPS

- <u>Touchscreen Sticker with TouchID</u> (KickStarter)
- "Biometric" authentication?




Photo © 2016 TAPS Kickstarter campaign



Waterproof

~~~~

Nano-Technology

# **News: Fingerprint research in Brno (BUT)**

- Cooperation with criminalists
- Fingerprint recognition with diseases
- Fingerprint generator: high quality, with diseases
- Fingerprint falsification: they hacked every system that exists
  - The best is spectral liveness control
- Research on foreigners
  - Only optical fingerprint reader recognises if the fingerprint is from Caucasian or African-American

#### Homework: Faking other biometrics

Write a short report (2+ pages) summarizing current usage and current faking techniques for a biometric system of your choice (but not fingerprint nor face).

- Deadline: 27. 11. 2019 8:00
- Up to 10 points awarded (see the scoring rubric)
- Submit a single PDF file to IS MUNI
  - File automatically prefixed by you name and UČO
- Cite all your references properly! (blogs, news, ...)
- Be concise using mostly your own words

#### CROCS

# Seminar task: Faking fingerprints

The task has several bottlenecks, so please adhere to the following:

I. Listen to the overview of the whole process.



- II. Open the slides and follow the instructions.
- III. Consult us if you have not found it elsewhere.

#### CRତCS

# **Creating fake fingerprints I.**


- Create visible fingerprint
  - Imprint finger
     onto photographic paper
  - Try multiple times
  - If you have dry fingers, touch some greasy place (e.g. behind your ears)
- Make ridges visible
  - Use brush & carbon powder
  - Handle the powder carefully



#### CRତCS

# **Creating fake fingerprints II.**

- Scan the fingerprint
  - Have the photopaper scanned
  - Have it scanned
  - You can find it in the IS study materials
- Clean the image
  - Create inverted 1-bit B/W image
     With clear ridges (see right)
  - See GIMP basics later
  - Foil needs to have ridges when printed! (that's why B/W)



# **Creating fake fingerprints III.**

- Upload the PNG(s) image to IS folder
  - We'll print it for you on foil
- Cover in glue
  - The glue will form a copy of your finger
  - Cover a bigger area
     (it will shrink when drying)
  - Thin enough layer
     to dry out completely
  - Thick enough to hold
  - Avoid bubbles in glue



#### **Creating fake fingerprints IV.**

(next week, when the glue is dry)

- Peel the glue off the foil
  - Be extra careful!
  - Printing ink should peel off
- Try to verify the fingerprint on the reader
  - Read the finger and fake
  - Do visual comparison

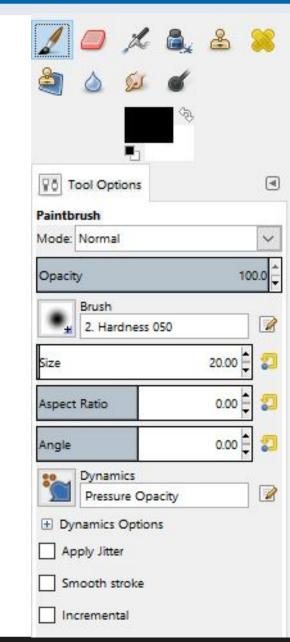




#### CRତCS

## **GIMP** basics

- Colors > Levels/Curves
  - Adjust the contrast
- Paintbrush
  - Clean the surroundings
- Image > Mode > Indexed
  - Convert to 1-bit B/W (not grayscale!)
- Crop as necessary
- Others as you see fit...



#### www.fi.muni.cz/crocs