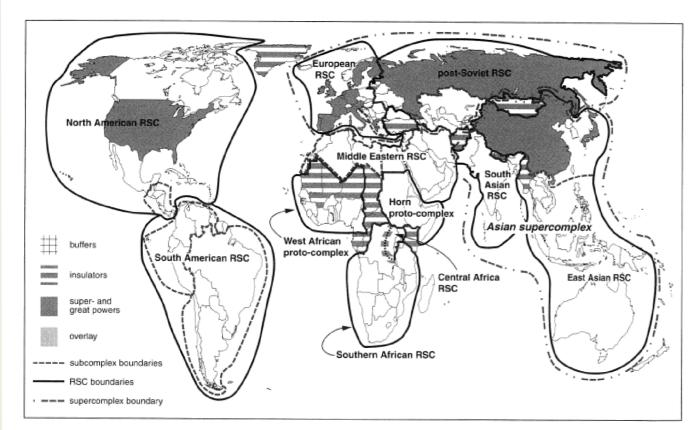
EAST AFRICA

Lucie Konečná
BSSn4457 Regional Security Complexes
12/10/2023



Map 2. Patterns of Regional Security Post-Cold War

REGIONAL SECURITY COMPLEXES



East Africa

- Eritrea, Ethiopia, Kenya, Somalia, Djibouti.
- Great Lakes Region: Uganda, Burundi, Rwanda, Tanzania, DRC, Malawi?

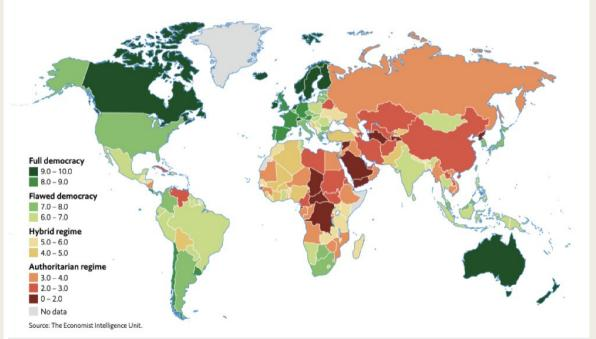
Facts about EA

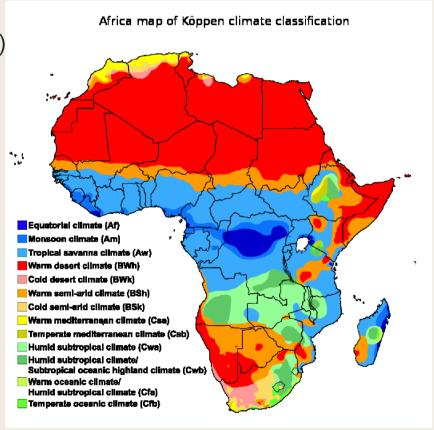
Around 196 million inhabitants

Geography - African Great Lakes - Victoria and Tanganyika, Mount Kilimanjaro (4,900 metres), high concentrations of wild animals (big five), Rwenzoris, Eastern Rift mountains and Ethiopian Highlands.

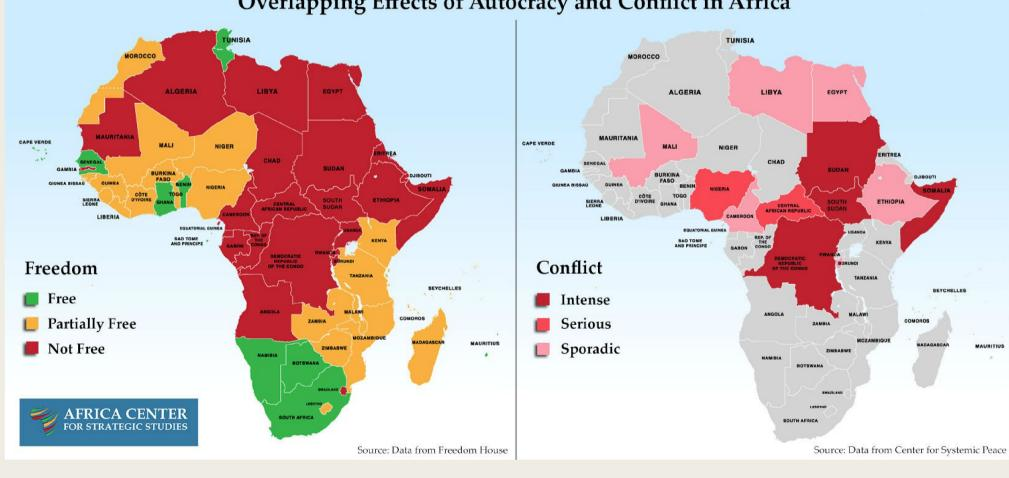
FSI (FFP) – Somalia (1st), Djibouti (45th), Eritrea (19th)

Kenya (35^{th)} Ethiopia (11th)

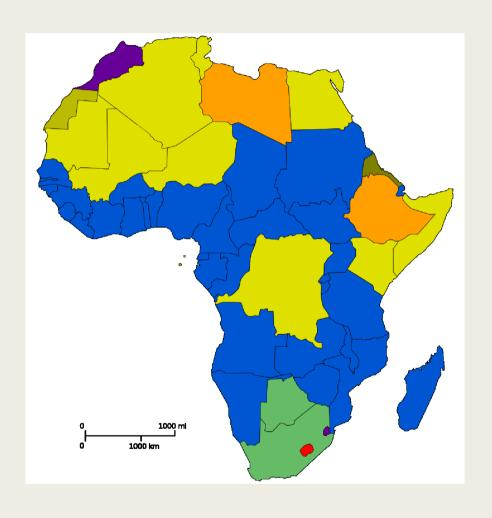




Overlapping Effects of Autocracy and Conflict in Africa



EA – Form of Government





Somalia

- 17 mil inhabitants, Sunni Muslim (Islam)
- Independence 1960
- Ogaden war 1977-1978
- The fall of the Barre regime and the beginning of the Civil War 1991
- The Islamic Courts Union Al-Shabaab



Ethiopia

- 120 mil inhabitants, Ethiopian Orthodox 43.8%, Muslim 31.3%, Protestant 22.8%
- Oromo 34.4%, Amhara 27%, Somali 6.2%, Tigray (Tigrinya) 6.1%
- Ethiopian-Italian War (1935-36), occupation of Italy until 1941
- The overthrow of the emperor, the new regime 1974
- Ogaden war 1977-1978
- Civil War 1974-1991

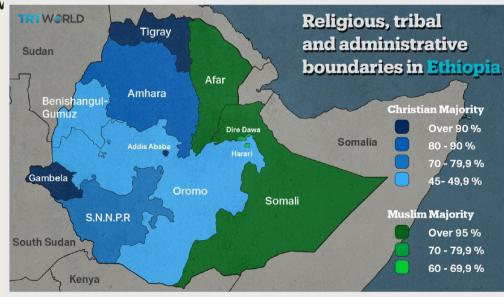
■ EPRDF - Oromo Democratic Party (ODP), Amhara Democratic Party

(ADP)Southern Ethiopian People's Democratic M

People's Liberation Front (TPLF)

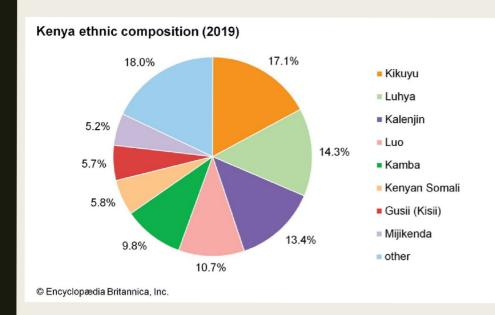
Ogaden National Liberation Front

- Oromo Liberation Front
- Eritrean-Ethiopian War 1998-2000
- Tigrayan People's Liberation Front (Conflict 2020-2022)



Kenya

- 53 mil inhabitants, Christian 85.5%, Muslim 10.9%
- Mau Mau rebellion, 1963 Independence
- Post-election violence 2007-2008
- Post-election violence 2017
- Elections 2022 William Ruto





Eritrea

- 4 mil inhabitants, Christians 50%, Sunni Muslim 48%
- Ethiopian-Eritrean Federation 1952
- Independence 1993
- Conflicts with neighboring states
- There have never been national elections in Eritrea since independence in 1993
- People's Front for Democracy and Justice (PFDJ), Isaias Afewerki
- Eritrean-Ethiopian War 1998-2000/2018



Djibouti

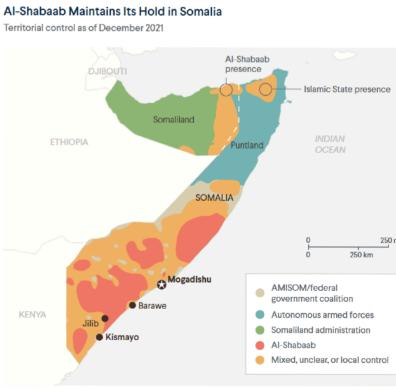
- 1 mil inhabitants, Sunni Muslim 94%, Christian 6% (mainly foreign-born residents)
- Somali (Issa) 60%, Afar 35%, other 5% (mostly Yemeni Arab, also French, Ethiopian, and Italian)
- Independence 1977
- Civil War 1991-1994, People's Rally for Progress x Front Unity and Democracy (FRUD)
- Ismaïl Omar Guelleh 1999-2023

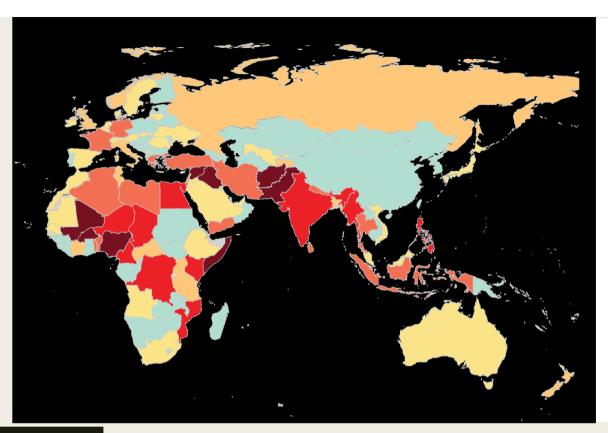


Terrorism in East Africa

- Jabha East Africa/Islamic State in East Africa
- Al-Shabaab
- Ansar al-Sunna
- Eritrean Islamic Jihad (EIJ) /Eritrean Islamic Salvation Movement
- Ginbot 7, Ogaden National Liberation Front, Oromo Liberation Front (end in 2018)







RANK COUNTRY SCORE CHANGE 1 Afghanistan 8.822 → 2 Burkina Faso 8.564 † 2 3 Somalia 8.463 → 4 Mali 8.412 † 3 5 Syria 8.161 † 1 6 Pakistan 8.160 † 3 7 Iraq 8.139 ↓ 5 8 Nigeria 8.065 ↓ 3 9 Myanmar (Burma) 7.977 † 1 10 Niger 7.616 ↓ 2 11 Cameroon 7.347 † 1 12 Mozambique 7.330 ↓ 1 13 India 7.175 → 14 Democratic Republic of the Congo 6.872 † 2 15 Colombia 6.697 ↓ 1 16 Egypt 6.632 ↓ 1 17 Chile 6.619 † 1 18 Philippines 6.328 </th <th></th> <th></th> <th></th> <th></th>				
2	RANK	COUNTRY	SCORE	
3 Somalia 8.463 ↔ 4 Mali 8.412 ↑ 3 5 Syria 8.161 ↑ 1 6 Pakistan 8.160 ↑ 3 7 Iraq 8.139 ↓ 5 8 Nigeria 8.065 ↓ 3 9 Myanmar (Burma) 7.977 ↑ 1 10 Niger 7.616 ↓ 2 11 Cameroon 7.347 ↑ 1 12 Mozambique 7.330 ↓ 1 13 India 7.175 ↔ 14 Democratic Republic of the Congo 6.872 ↑ 2 15 Colombia 6.697 ↓ 1 16 Egypt 6.632 ↓ 1 17 Chile 6.619 ↑ 1 18 Philippines 6.328 ↓ 1 19 Chad 6.163 ↔ 20 Kenya 6.163 ↔ 21 Iran 5.688 ↑ 5 22 Yemen 5.616 ↓ 1 23 Türkiye 5.600 ↔ 24 Indonesia 5.502 ↔ 25 Israel 5.489 ↑ 5 26 Thailand 5.430 ↓ 4 27 Togo 4.915 ↑ 49	1 (Afghanistan	8.822	+
4	2	Burkina Faso	8.564	† 2
5 Syria 8.161 ↑ 1 6 Pakistan 8.160 ↑ 3 7 Iraq 8.139 ↓ 5 8 Nigeria 8.065 ↓ 3 9 Myanmar (Burma) 7.977 ↑ 1 10 Niger 7.616 ↓ 2 11 Cameroon 7.347 ↑ 1 12 Mozambique 7.330 ↓ 1 13 India 7.175 ↔ 14 Democratic Republic of the Congo 6.872 ↑ 2 15 Colombia 6.697 ↓ 1 16 Egypt 6.632 ↓ 1 17 Chile 6.619 ↑ 1 18 Philippines 6.328 ↓ 1 19 Chad 6.168 ↔ 20 Kenya 6.163 ↔ 21 Iran 5.688 ↑ 5 22 Yemen 5.616 ↓ 1 23 Türkiye 5.600 ↔ 24 Indonesia 5.502 ↔ 25 Israel 5.489 ↑ 5 26 Thailand 5.430 ↓ 4 27 Togo 4.915 ↑ 49	3 (Somalia	8.463	+
6 Pakistan 8.160 13 7 Iraq 8.139 ↓5 8 Nigeria 8.065 ↓3 9 Myanmar (Burma) 7.977 11 10 Niger 7.616 ↓2 11 Cameroon 7.347 11 12 Mozambique 7.330 ↓1 13 India 7.175 ↔ 14 Democratic Republic of the Congo 6.872 12 15 Colombia 6.697 ↓1 16 Egypt 6.632 ↓1 17 Chile 6.619 11 18 Phillippines 6.328 ↓1 19 Chad 6.168 ↔ 20 Kenya 6.163 ↔ 21 Iran 5.688 15 22 Yemen 5.616 ↓1 23 Türkiye 5.600 ↔ 24 Indonesia 5.502 ↔ 25 Israel 5.489 15 26 Thailand 5.430 ↓4 27 Togo 4.915 149	4 (Mali Mali	8.412	† 3
7	5	Syria Syria	8.161	† 1
8 Nigeria 8.065	6	Pakistan	8.160	† 3
9	7	Iraq	8.139	1 5
10 Niger 7.616 ↓ 2 11 Cameroon 7.347 ↑ 1 12 Mozambique 7.330 ↓ 1 13 India 7.175 ↔ 14 Democratic Republic of the Congo 6.872 ↑ 2 15 Colombia 6.697 ↓ 1 16 Egypt 6.632 ↓ 1 17 Chile 6.619 ↑ 1 18 Philippines 6.328 ↓ 1 19 Chad 6.168 ↔ 20 Kenya 6.163 ↔ 21 Iran 5.688 ↑ 5 22 Yemen 5.616 ↓ 1 23 Türkiye 5.600 ↔ 24 Indonesia 5.502 ↔ 25 Israel 5.489 ↑ 5 26 Thailand 5.430 ↓ 4 27 Togo 4.915 ↑ 49	8	Nigeria	8.065	13
11	9	Myanmar (Burma)	7.977	† 1
12	10	Niger Niger	7.616	↓2
13	11	Cameroon	7.347	† 1
14	12	Mozambique	7.330	1 1
14 of the Congo	13	· maia		↔
16	14		6.872	† 2
17	15	Colombia	6.697	↓1
18	16	Egypt	6.632	1 1
19	17	Chile	6.619	† 1
20	18	Philippines	6.328	↓ 1
21 Iran 5.688 † 5 22 Yemen 5.616 ↓ 1 23 Türkiye 5.600 ↔ 24 Indonesia 5.502 ↔ 25 Israel 5.489 † 5 26 Thailand 5.430 ↓ 4 27 Togo 4.915 † 49	19	Chad	6.168	↔
22 Yemen 5.616 ↓ 1 23 Türkiye 5.600 ↔ 24 Indonesia 5.502 ↔ 25 Israel 5.489 ↑ 5 26 Thailand 5.430 ↓ 4 27 Togo 4.915 ↑ 49	20	Kenya	6.163	↔
23 Türkiye 5.600 24 Indonesia 5.502 25 Israel 5.489 1 5 26 Thailand 5.430 1 4 27 Togo 4.915 1 49	21	🛑 Iran	5.688	† 5
24 Indonesia 5.502 ↔ 25 Israel 5.489 ↑ 5 26 Thailand 5.430 ↓ 4 27 Togo 4.915 ↑ 49	22	Yemen	5.616	↓1
25	23	Türkiye	5.600	↔
26 Thailand 5.430 1 4 27 Togo 4.915 1 49	24	Indonesia	5.502	↔
27 Togo 4.915 † 49	25	Israel	5.489	† 5
	26	Thailand	5.430	↓4
28 Benin 4.840 † 23	27	Togo	4.915	† 49
	28	Benin	4.840	† 23

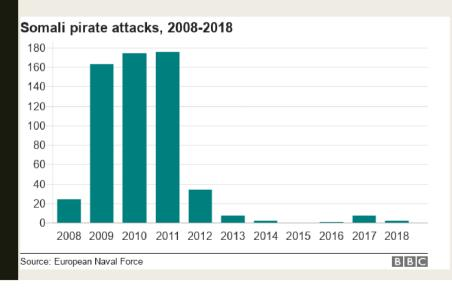
TERRORISM

Deadliest Groups of 2022

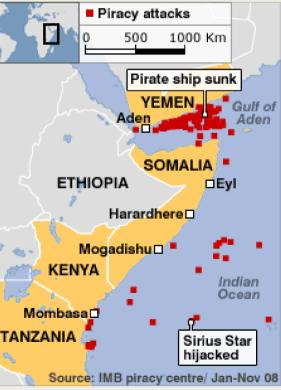
Rank	ORGANISATION	DEATHS	ATTACKS	INJURED
1	Islamic State (IS)	1045	410	644
2	Al-Shabaab	784	315	1016
3	Islamic State - Khorasan Province (ISK)	498	141	832
4	Jamaat Nusrat Al-Islam wal Muslimeen (JNIM)	279	77	215
5	Balochistan Liberation Army (BLA)	233	30	113
6	Islamic State West Africa (ISWA)	219	65	118
7	Boko Haram	204	64	51
8	Tehrik-e-Taliban Pakistan (TTP)	137	90	187
9	Islamic State - Sinai Province	71	27	32
10	Indigenous People of Biafra (IPOB)	57	40	16

Piracy in Horn of Africa Gulf of Aden, Guardafui Channel and Somali Sea.

- Civil war in Somalia illegally fishing on the Somali seaboard and ships began dumping industrial.
- Most of the attacks in the Horn of Africa took place outside territorial waters.
- Expiry of the United Nations Security Council's (UNSC) counter-piracy Resolution 2608 (2022).
- IGAD Intergovernmental Authority on Development CEWARN.
- Djibouti Code of Conduct 2009.





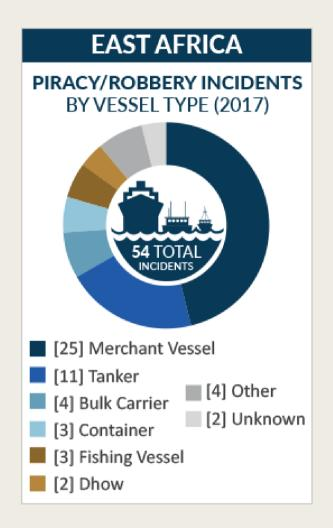


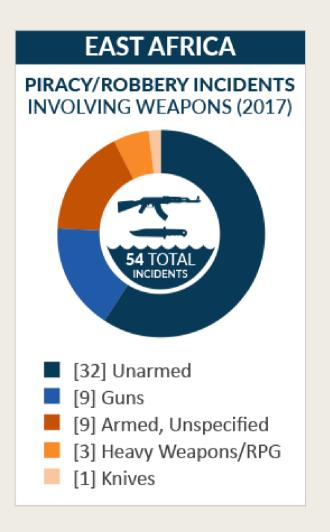
Djibouti Code of Conduct

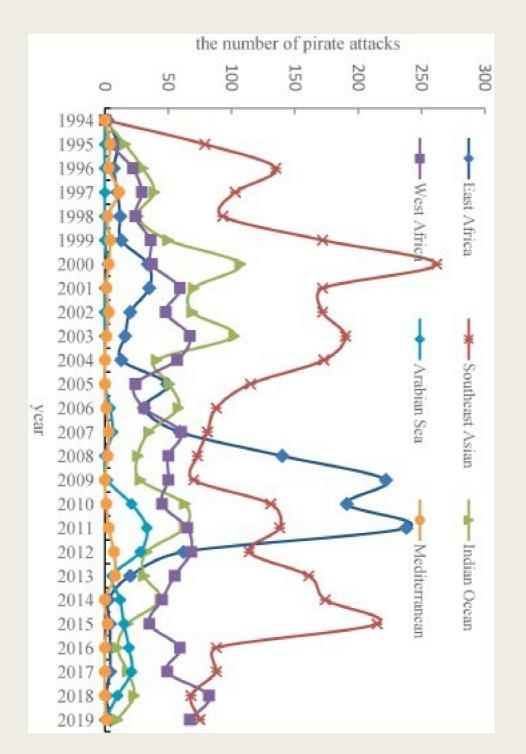


Piracy









Piracy Worldwide

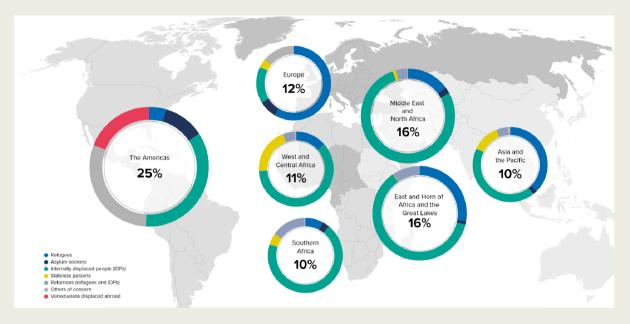
Piracy



Operation Atalanta and Ocean Shield

- Other operations in EA Combined Task Force 150, Combined Task Force 151,
 Chinese People's Liberation Army Navy participation, Operation Copper.
- Operation Atalanta, formally European Union Naval Force (EU NAVFOR) Somalia (2008-present).
- Atalanta tasks:
- •Protects vessels of the World Food Programme (WFP), African Union Mission in Somalia (AMISOM) and other vulnerable shipping;
 - Deters and disrupts piracy and armed robbery at sea;
 - Monitors fishing activities off the coast of Somalia;
 - •Supports other EU missions and international organizations working to strengthen maritime security and capacity in the region.
- Operation Ocean Shield (2009-2016).

	East and Horn of Africa and the Great Lakes	Southern Africa	West and Central Africa
Refugees	4,717,470	783,247	1,488,350
People in refugee-like situations ¹	-		_
Total refugees and people in refugee-like situations	4,717,470	783,247	1,488,350
Asylum seekers ²	195,753	289,054	57,664
Returned refugees ³	342,198	910	46,775
IDPs of concern to UNHCR⁴	11,686,769	6,287,219	7,270,520
Returned IDPs ⁵	2,095,357	1,041,368	706,507
Stateless persons ⁶	103,281	-	931,281
Others of concern to UNHCR ⁷	23,839	36,520	158,838
Venezuelans displaced abroad ⁸		-	-
TOTAL	19,164,667	8,438,318	10,659,935

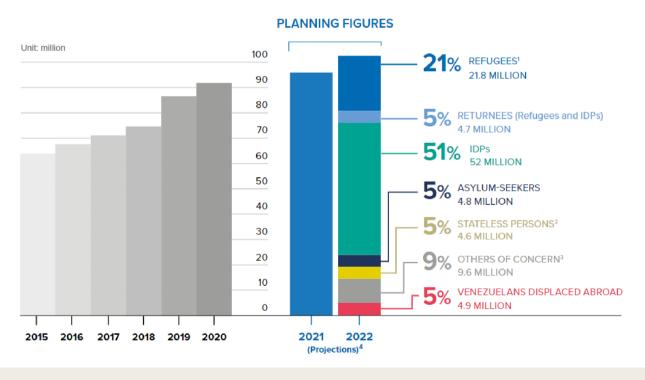


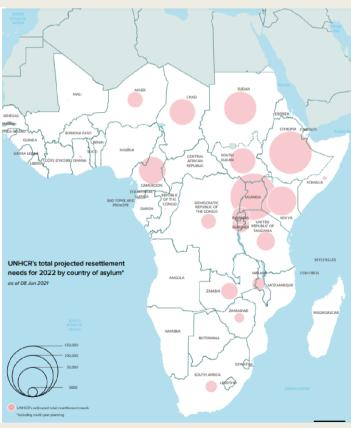
INFLUX OF REFUGEES

Influx of Refugees

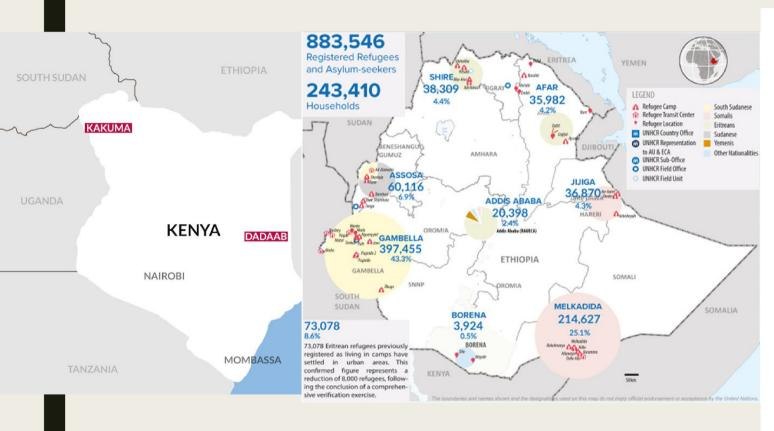
■ Host country – Uganda (1,4 mil), Sudan (1,1 mil), Ethiopia (850 thousand), Kenya (600 thousand), Tanzania (250 thousand)

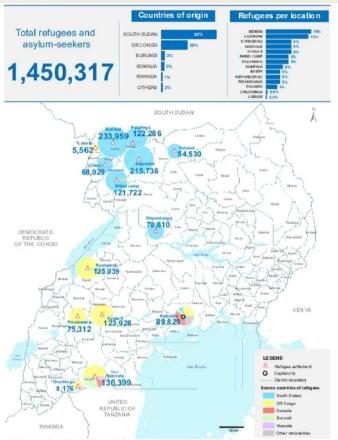






Influx of Refugees





Negative Impacts of Refugeeism

Economical impacts – influence on food prices, influence on the reduction of wages of local residents, Influence on the rise in housing and rental prices and direct state expenditure on refugees.

Social impacts – internal displacement of persons, social inequalities between refugees and local people, ethnic tension.

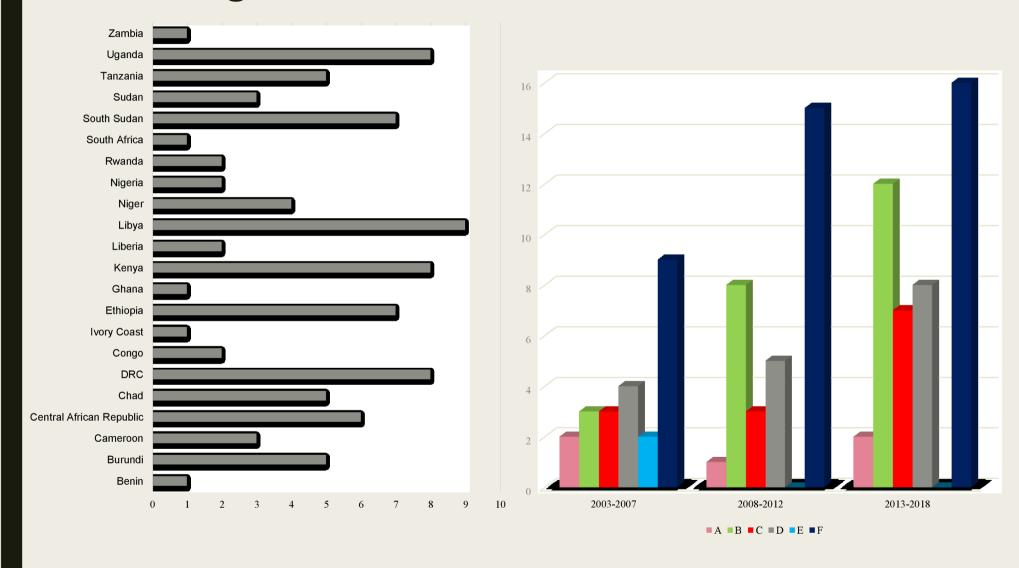
Environmental impacts – increase in the slums, pollution or depletion of water, deforestation, soil degradation.

Political-security impacts - increase in terrorism, increase in trafficking and crime, bilateral tensions between neighboring countries.

Refugee-Related Political Violence

- a) Attacks between sending state and refugees (The violence occurs between refugees and government of sending state)
- b) Attacks between receiving state and refugees (The violence occurs between refugees and government of receiving state)
- c) Ethnic or factual violence among refugees (The violence occurs between groups of refugees)
- d) Internal violence within receiving state (The violence occurs between refugees and local population of receiving state)
- e) Interstate war or unilateral intervention (Refugees and the government of more than one state are involved in violence)
- f) Attacks between refugees and transnational VNSA (The violence occurs between refugees and transnational VNSA ((non-state armed groups operating across several countries))

Refugee-Related Political Violence



Thank you for your attention