

ZOTERO Fundamentals

Mgr. Aleš Peřina, Ph.D.

Contactfor the topic Physical factors of the environment



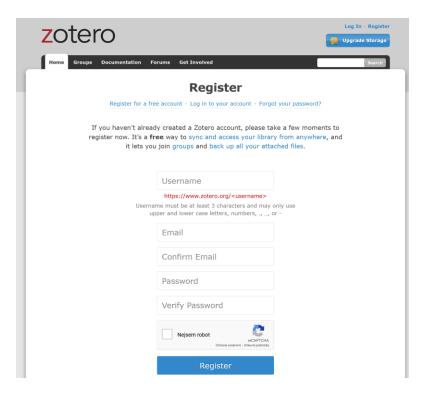
What is the Zotero?

- Open-source platform managing your citation and bibliographies
 - Citation: recording about the source you had used in your own work
 - **Bibliography:** list of the citation, usually at the end of you document
- Why do it?
 - Modern medicine is based on the information.
 - The good citation practice is the best way how to prevent plagiarism.





- Create your own account at https://www.zotero.org
- Use is totally free.
- The desktop version and add-on for the Firefox browser can be downloaded there (not required).

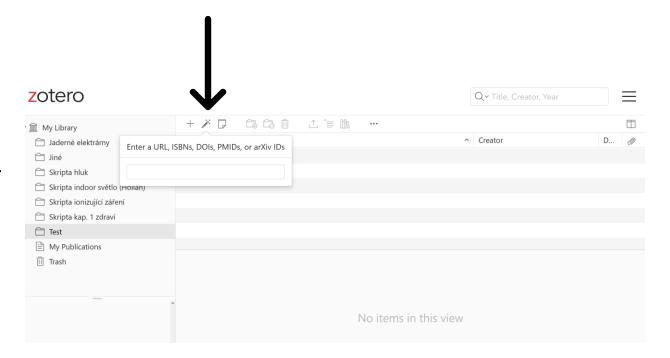






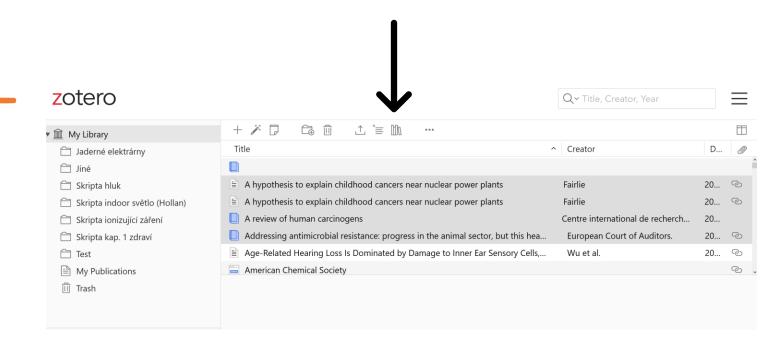
- After successful login, go to the "Web library" tab in the top menu
- Use the magic wand to create your first quote
 - Enter the web address (URL) from which you had used or another identifier of your work (e.g. ISBN of the book, DOI of the scientific article, etc.)
- The system will take care of the correct recording of all necessary data





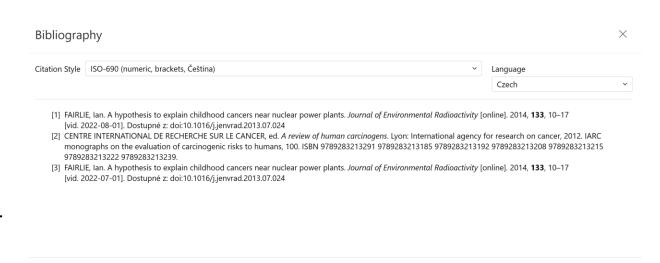


 The records you want to export mark using you PC mouse and use button "Create bibliography"





- Choose a citation style (experimentation is allowed here).
 - The Masaryk University uses the ISO-690 standard but it is not a requirement for this purpose.
- Using the button "Copy to clipboard" move the bibliography to the text editor or your presentation

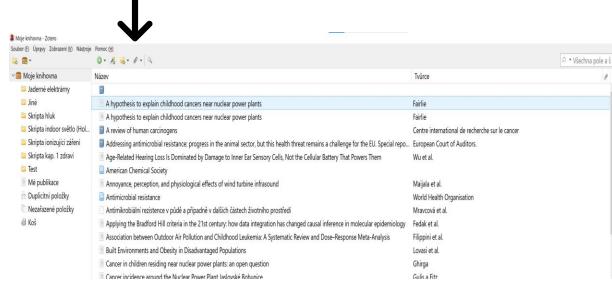






If you prefer desktop version

- In menu Edit Preferences select your preferred citation style
- Insert the recording using the magic wand tool like the web version of the program
- Create bibliography by the shortcut Ctrl+Shift+C





If using a browser addon

- While working, you must have the Zotero application running on your computer at the same time
- On the web page you want to cite, press the "Save to Zotero" button in the top menu of buttons.
- To create the bibliography is done in the desktop application using the shortcut s Ctrl+Shift+C

