M9902: Getting in touch with QPM

František Brázdik

Macroeconomic Forecasting Division frantisek.brazdik@cnb.cz

Czech National Bank

November 2011











INVESTICE DO ROZVOJE VZDĚLÁVÁNÍ



- Issues in the forecast
- Case studies
- Sensitivity analysis
- 4 Stress Scenarios



- Issues in the forecast
- 2 Case studies
- Sensitivity analysis
- 4 Stress Scenarios





Forecast issues

- Use of expert judgement
 - Model change
 - Data preparation
- Exogenous shocks
 - ► Tax changes: First-round and Second-round effects
 - Subsidies
 - Fiscal policy
 - Risk premium: Exchange rate behavior





Forecast evaluation

- Alternative scenarios and sensitivity analysis:
 - Exchange rate sensitivity
 - Alternative scenarios: Exogenous variables forecasts
 - Stress scenarios for financial stability studies
- Forecast effects decomposition:
 - Forecast decomposition: information groups outlooks for foreign economy, fiscal policy, taxes, etc.
 - ▶ Forecast changes decomposition: What changes drive forecast?
 - Evaluation of forecast 6 quarters ago: Fulfilment of inflation target





- Issues in the forecast
- 2 Case studies
- Sensitivity analysis
- 4 Stress Scenarios





Taxes I

Why to Deal with Taxes?

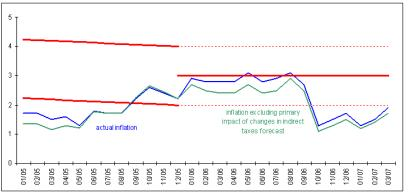
- ullet Tax reforms affect inflation \longrightarrow should be incorporated in inflation projection
- ullet CNB applies escape clauses on first-round impacts of change in taxation \longrightarrow no reaction of policy function
- Inflation excluding first-round impacts of indirect tax changes, called also Monetary Policy Inflation, or Inflation Relevant for MP)
 - Tax changes distort inflation expectations —
 expectations formation should be adjusted





Taxes II

Inflation and MP Inflation







Indirect Taxes III

Requirements

- Information about planned changes in indirect taxes
- Precise estimation of direct first-round effects
- Estimation of primary effects: use CPI basket to asses
- Estimation of impact on inflation expectations formation (second-round effects): wealth effect
- Good enough estimation of direct second-round effects e.g. margin absorption, price stickiness





Taxes IV

Issue I: Foreign Taxes

- Should be treated similarly
- Typically, not enough information nor good estimates of impact on foreign inflation

Issue II: Real Exchange Rate (RER)

- Within the simple model framework, RER is defined involving CPI rather than PPI inflation rates
- From theory, RER should be adjusted to changes in indirect taxes (domestic and foreign)
- However it is difficult to apply, having usually small effects on projection





Tax changes

Czech Experience:

- From January 2004 domestic VAT changes incorporated
- From April 2006 foreign VAT changes incorporated
- From April 2007 RER adjustment applied

Quantification of effects of tax changes: Time profile and size of impact (volatility of forecast)





More tax issues

- Foreign tax change
 - Should be treated similarly
 - Typically, not enough information nor good estimates of impact on foreign inflation
- Real Exchange Rate (RER)
 - Within the simple model framework, RER is defined involving CPI rather than PPI inflation rates
 - From theory, RER should be adjusted to changes in taxes (domestic and foreign)
 - However it is difficult to apply, having usually small effects on projection





Oil price I

Czech Experience:

- Oil price shock started in autumn 2005, peak in summer 2008
- Small weight of fuel prices (around 3% in CPI)
- Expected increase in fuel prices and regulated prices
- Very large increase in oil prices as well as their maintaining at high levels is no longer consistent with behavioral mechanism described in QPM (affects inflation expectations)
- Systematic upward bias of inflation over several periods, especially in adjusted inflation excluding fuels
- At the same time, nominal exchange rate appreciated rapidly in comparison with the forecast
- ullet Outlook of foreign variables affected use of a global economy, model

Oil price II

• Oil Prices - Brent







Implementation I

- Effects to administered prices: energy for households
- Energy price inflation: non-administered portion of consumption basket
- Impact on foreign inflation





Revision of CPI Weights I

Czech Experience:

- New weights introduced from January 2007
- Previous revision in January 2001
- Model framework assumes constant weights in CPI
- QPM forecasts since July 2002: New experience





Revision of CPI Weights II

- Computing q-o-q and y-o-y inflation correctly: Auxiliary indices
 CPI1 and CPI4 were introduced
- Smooth transition
- Systematic shift in inflation: Structural change in real equilibrium exchange rate





- Issues in the forecast
- 2 Case studies
- Sensitivity analysis
- 4 Stress Scenarios





Analysis I


- Model is not closed in the sense of S. Schmitt-Grohe and M. Uribe (2003)
- What is the difference in scenario of appreciation and depreciation?
- Linear model properties





Analysis II

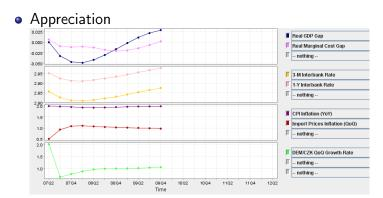
Depreciation







Analysis III



• Reporting in the SR:



Analysis IV

Appreciation by 3%

	07q1	07q2	07q3	07q4	08q1	0 8q2	08q3	08q4
Celková meziroční inflace (p.b.)								
apreciace kurzu CZK/EUR o 3 %	-0.1	-0.3	-0.7	-1.0	-1.1	-1.0	-0.8	-0.6
3M PRIBOR (p.b.)								
apreciace kurzu CZK/EUR o 3 %	0.0	-0.6	-1.0	-1.2	-1.2	-1.2	-1.1	-0.9
Mezera výstupu								
apreciace kurzu CZK/EUR o 3 %	0.0	-0.5	-0.7	-0.8	-0.7	-0.5	-0.3	-0.1
Kurz (CZK/EUR)								
apreciace kurzu CZK/EUR o 3 %	-0.8	-0.6	-0.4	-0.3	-0.2	-0.2	-0.2	-0.2





Shock persistence I

- Volatile development of exchange rate: January 2007
- Re-simulation of sensitivity scenario
- Standard simulation: No persistence in shock
- Advanced simulation: Various degrees of autocorrelation
- Results:

	07q1	07q2	07q3	07q4	08q1	08q2	08q3	08q4
Celková meziroční inflace (p.b.)								
apreciace kurzu CZK/EUR o 3 %	-0.1	-0.3	-0.7	-1.0	-1.1	-1.0	-0.8	-0.6
3M PRIBOR (p.b.)								
apreciace kurzu CZK/EUR o 3 %	0.0	-0.6	-1.0	-1.2	-1.2	-1.2	-1.1	-0.9
Mezera výstupu								
apreciace kurzu CZK/EUR o 3 %	0.0	-0.5	-0.7	-0.8	-0.7	-0.5	-0.3	-0.1
Kurz (CZK/EUR)								
apreciace kurzu CZK/EUR o 3 %	-0.8	-0.6	-0.4	-0.3	-0.2	-0.2	-0.2	-0.2





- 1 Issues in the forecast
- Case studies
- Sensitivity analysis
- Stress Scenarios





Stress testing

- Cooperation with supervision units
- Scenario for financial stability department
- Scenarios for the bank risks evaluations models
- Series used for probability of defaults calculations
- Goals:
 - Usually unfavorable developments to be modeled
 - Probability of defaults calculations: economy wide





