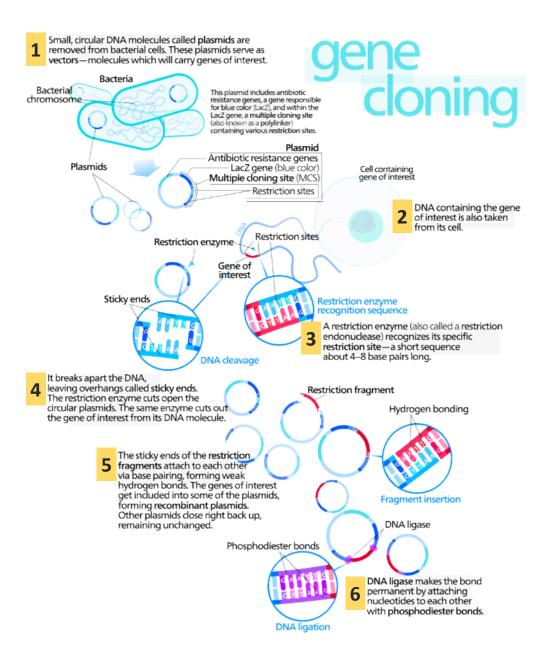
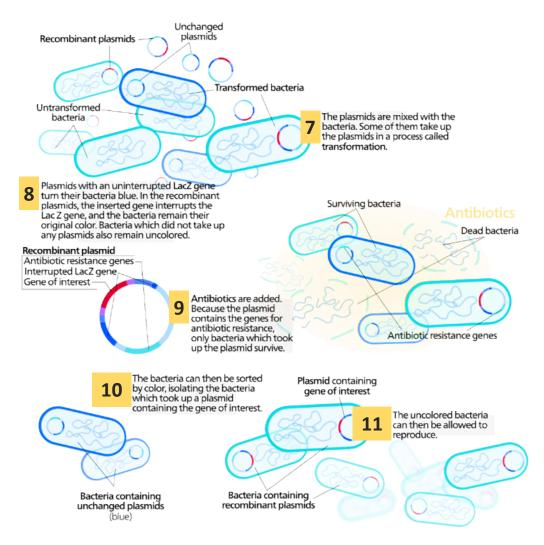


PREPARATION OF RECOMBINANT PROTEINS

Bi7430c Molecular Biotechnology Practicals

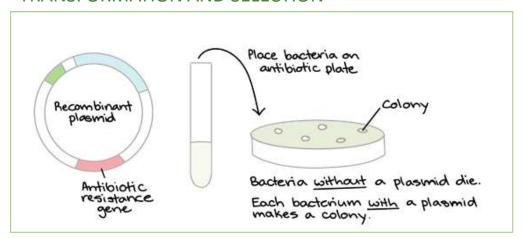




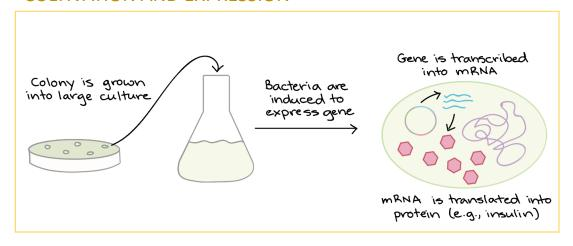
LIGATION OF TARGET GENE INTO PLASMID

Promoter for bacterial expression Antibiotic resistance gene Target gene What we want to get... Gene opes in forwards

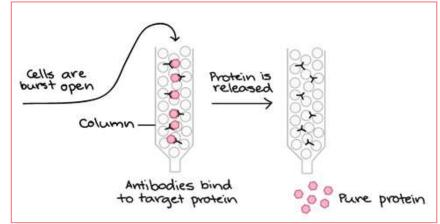
TRANSFORMATION AND SELECTION



CULTIVATION AND EXPRESSION



PURIFICATION



SCALE-UP

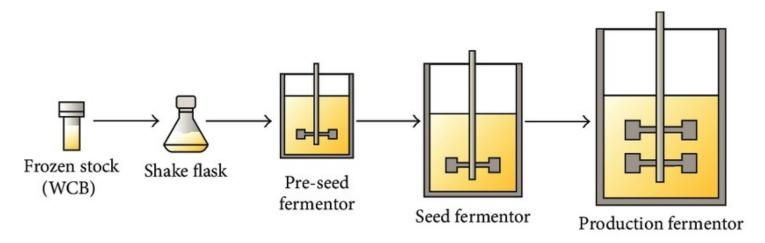
- shake flasks up to 1L (uncontrolled conditions)
- laboratory fermentor up to 10L (sterilized whole with medium, tubes, filters...)
- pilot scale hundreds of L
- industrial bioreactor thousands of L (sterilized with steam through pipes)





MANUFACTURE

- a cell line is established from a single clone and is used to make-up the master cell bank (MCB)
- MCB must be characterized and tested for contaminants (bacteria, fungi, mycoplasmas, viruses)
- cells from MCB are expanded to form the working cell bank (WCB), which is characterized for cell viability prior to use in the manufacturing process

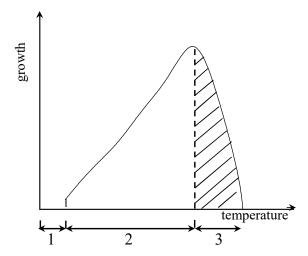


CONDITIONS TO CONTROL

- factors influencing the growth of microorganisms and production of metabolites
 - temperature
 - concentration of oxygen
 - pH
 - pressure
 - extracellular concentration of substances and water
 - agitation
 - production medium

TEMPERATURE

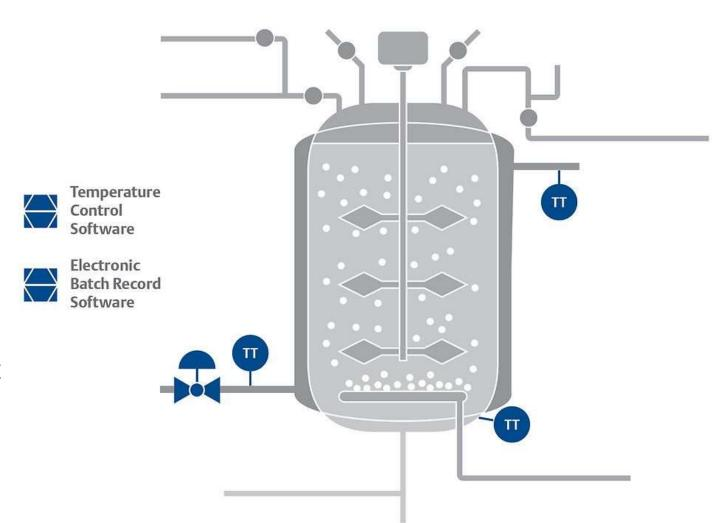
- psychrophiles
- mezophiles E. coli (5 to 40°C)
- thermophiles



- \uparrow t = \uparrow growth and synthesis of metabolites
- above 45°C proteins losing 3D structure
- above 60°C half of proteins denatured
- 1. solidification of lipids in membranes
- 2. growth is proportional to temperature
- 3. denaturation of proteins

TEMPERATURE

- t measurement
 - thermometer
- t maintenance
 - thermal jacket
 - water in/out
- across all operating processes, temperature variations of as little as 1°C can limit production

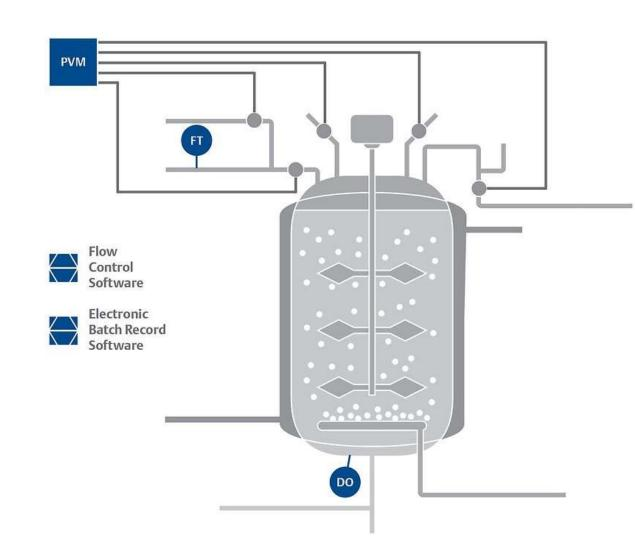


OXYGEN

- aerobic supply of oxygen necessary
 - agitation and aeration
 - shape of cultivation flask
 - increased pressure
 - additives
- microaerophile
 - hard to maintain standard conditions
- anaerobic
 - facultative (S. cerevisiae $+O_2$ = growth and production of acids, $-O_2$ = ethanol)
 - obligatory complete elimination of O₂ during cultivation is necessary; N₂ and CO₂ atmosphere

OXYGEN

- fostering the optimal growth environment within a bioreactor requires adding the right amounts of reactant gasses to a vessel to support a cell culture
- the amounts of gasses (oxygen) vary depending on the size and growth stage of a culture

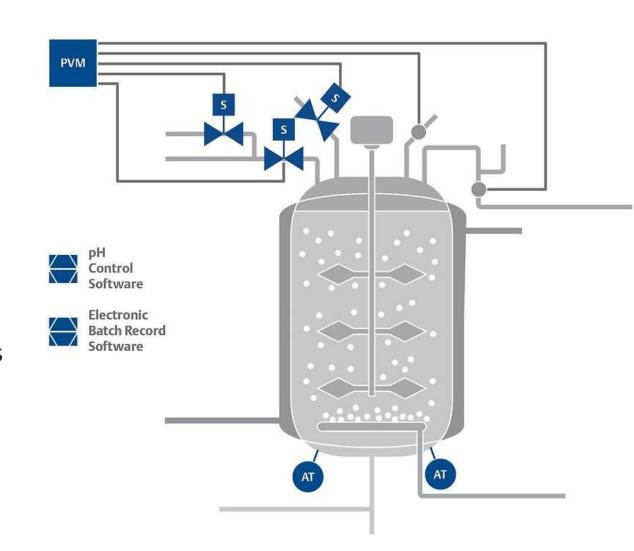


рН

- H⁺ interact with proteins and lipids in the cell membrane
- if the difference between extracellular and intracellular pH increases, energetic demand on cells grow to maintain the intracellular pH
- filamentous fungi can withstand even lower pH
- yeasts pH usually 4 to 7
- bacteria pH usually 4 to 9
- mammalian cells very sensitive to pH changes
- some microorganisms have different pH optimum for growth and production of metabolites (*A. niger* growth 5-7, citric acid production 2-3, gluconic acid 5-6)

рН

- pH measurement
 - electrode
- pH maintenance
 - acid (phosphoric acid)
 - base (ammonium)
- metabolic changes in organisms and improperly calibrated sensors can result in ineffective pH control and negatively impact an operation

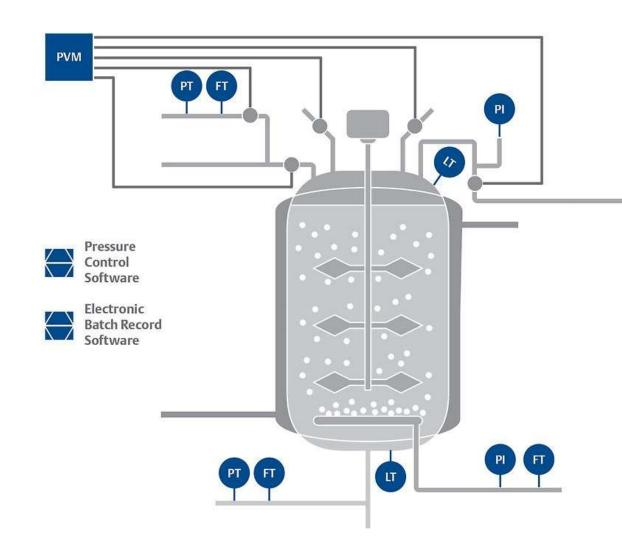


PRESSURE

- obligatory basophiles
 - they can not withstand atmospheric pressure
 - marine microorganisms found in oceans are not suitable for laboratory/industrial use
- lots of microorganisms can form spores that are resistant to high pressures and temperatures problems with sterilization

PRESSURE

- precise control of the pressure is necessary for ensuring adequate delivery of oxygen from a gas stream to cell culture
- even slight variations in local pressures can stunt cellular growth and limit product formation

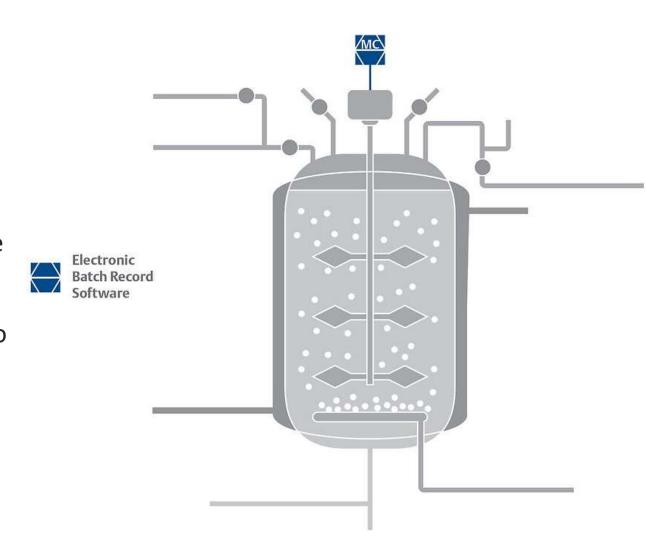


EXTRACELLULAR CONCENTRATION OF SUBSTANCES

- halophiles tollerant up to 25% of NaCl
- osmophiles especially fungi (growth even on solid substrates like fermented soya, using only atmospheric moisture)
- very high concentration of substrates in extracellular environment
 - dehydration of cells
 - inhibition of important enzymes in cells

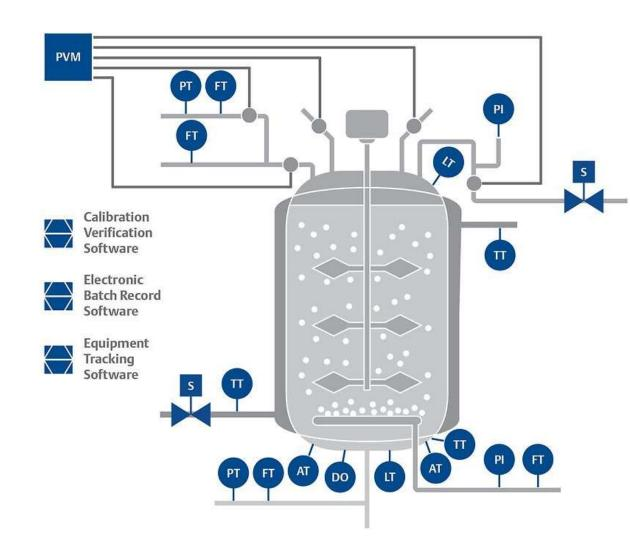
AGITATION

- agitation and rocking processes help transfer nutrients and oxygen to a cell culture within a bioreactor
- while these mixing processes are critical to achieving optimal productivity, imprecise and ineffective machinery can lead to excessive spinning or shaking – and destroy a cell culture



CALIBRATION!

- for life sciences manufacturers, calibration issues can result in deviations and quarantined batches and requires increased maintenance
- lack of traceability can result in potential compliance issues



MEDIUM

- nutrition sources
 - sources of proteins, vitamins, mineral and carbohydrates
 - peptone (hydrolysed protein), tryptone (digested casein), yeast extract
- energy sources
 - sources of carbohydrates
 - glucose, glycerole
- essential minerals
 - sources of micro and macro minerals
 - present in peptone and meat extract
- buffering agents
 - · maintain optimum pH
 - specific amino acids, phosphates, citrates and zwitterions
- · selective agents
 - allow the growth of only specific bacteria
 - antibiotics, tellurites, azides, bile salts
- · solidifying agents
 - agar plates, gelatin
- specific substances such as growth factors, enzymes may be incorporated into the medium for specific bacteria

commercial or DIY

- LB (Miller/Lennox/low salt)
- minimal salt/mineral (M9)
- Terrific Broth TB
- SOB
- SOC

commercial

EnPresso™ B Growth System
 (5x more protein compared to
 traditional culture media)

OPERATION MODES

Characteristics	Batch	Fed-batch		Continuous	
Cultivation system	Closed-type	Semi-closed type		Open type	
Addition of fresh nutrition	No	Yes		Yes	
Volume of culture	Constant	Increases		Constant	
Removal of wastes	No	No		Yes	
Chance of contamination	Minimum	Interm	nediate	Maximum	
Growth phase	Lag, log, stationary, decline	Lag, log, stationary, decline		Lag and log	
Log phase	Shorter	Lon	iger	Longest, continuous	
Density of bacteria	Changes with time	Changes with time		Remains same	
Product yield	Low	Medium		High	
Perfusion Fed-Batch Batch Continuous				Cell	Retention Device
Time	Batch	Fed-Batch	Continuous	Perfusion	

PROCESSING

