Fluorescence methods in life sciences

Ctirad Hofr





Overview

- 1. What is the main topic of lectures?
- 2. Where can be knowledge used?
- 3. How will be course organizes?

Why biophysical and spectroscopy methods?

• We can quantify phenomena and compare different biological systems

Why fluorescence?

 We can see things that would have been hidden



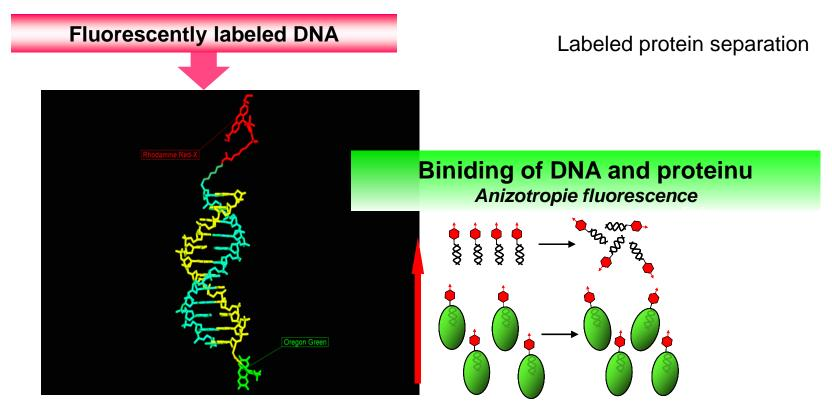
Lakowicz J.R.: Principles of Fluorescence Spectroscopy. Third Edition, Springer + Business Media, New York, 2006.

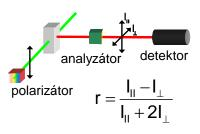
Poděkování

Grafika z knihy Principles o Fluorescence byla pro účely této přednášky laskavě poskytnuta profesorem J.R. Lakowitzem.

Fluorescence methods in life sciences

Practical applications of theoretical knowldege





Where can you use obtained knowledge?

- Practical fluorescence spectroscopy
- When you have **small amount** of your sample

- Everyday laboratory tasks (gel electrophoresis, microscopy)
- Practicals C7235 !

Multicolor Detection: Image

Stain DAPI BODIPY® FL phallacidin MitoTracker® Red CMXRos

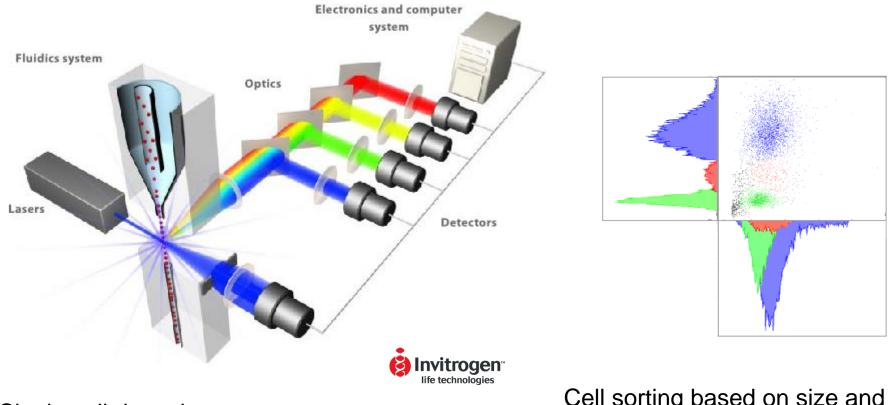
Target Nucleii F-actin Mitochondria

Color Blue Green Orange



Flow Cytometry


Summary



Cell sorting based on size and fluorescence marker presence.

Single cell detection

Fluorescence at unexpected places



Is fluorescence intrinsic (natural) or extrinsic (synthetic)?

Task = case studies

- Four tasks
- Points obtained for tasks contribute to exam test score
- If you pass all tasks, you can apply for oral exam
- 48 h for task solution

Practicals

23.-25.5.2017

What does shine at the discoteque?





Narrating 0:40 do 3:00 Introduction to Fluorescence

https://www.thermofisher.com/cz/en/home/supp ort/tutorials.html#vid1